

# Measuring Service Quality Delivery at Impendle Local Municipality in KwaZulu-Natal

By

Vusumuzi David Mkhwanazi

Student Number:

210538747

This dissertation is submitted in partial fulfilment of the requirements for the degree of Master

of Commerce (Marketing)

College of Law and Management Studies

School of Management, Information Technology and Governance

Supervisor: Dr Sanjay Soni

July 2019

## DECLARATION

- I, Vusumuzi David Mkhwanazi (student number 210538747), declare that:
- i. The research reported in this dissertation, except where otherwise indicated, is my original research.
- ii. This dissertation has not been submitted for any degree or examination at any other tertiary institution.
- iii. This dissertation does not contain other persons' data, tables, figures and any other information, unless specifically acknowledged as being sources from other persons.
- iv. This dissertation does not contain other persons' writing, unless specifically acknowledged as being sources from other authors. Where other written sources have been quoted then:

a) Their words have been paraphrased but the general information attributed to them has been referenced;

b) Where their exact words have been utilised, their writing has been placed inside quotation marks and referenced.

v. This dissertation does not contain text, graphics or tables copied and pasted from the internet, unless specifically acknowledged, and the source being detailed in the dissertation and in the References section.

Signature:

Date:

ii

#### ACKNOWLEDGEMENTS

The researcher wants to thank the following persons for their assistance and support during the course of this study.

I would like to thank my family for the support they have given me during the course of this dissertation; without their encouragement, I could not have accomplished this.

I would like to thank my supervisor for his dedication and constant support; without his inspiration, I could have not achieved this. His suggestions, insight, and support have made this work possible. He has shown great patience with me throughout this project and has been of invaluable help.

I would like to acknowledge and thank all the respondents that participated in the study, particularly those who were prepared to be interviewed, and I would like to extend my humble gratitude to the Senior Management and staff for their continuous support.

## DEDICATION

I dedicate this thesis to my family for nursing me with affection and love and their dedicated partnership for success in my life.

My sincere gratitude to my wife for her support, patience and sacrifices during the course of my career. To my treasured children who served as my inspiration and strength.

I would like to extend my sincere thanks to my dear family; my parents, the reason for my achievements today. I also extend my sincere gratitude to the rest of my family and friends for encouraging and supporting, moreover for being patient with me during the course of my journey.

#### ABSTRACT

The study explored service quality provided to citizens at the Impendle Local Municipality. The study is stimulated by the continuous violent protest and sometimes taxi conflicts at the Impendle Local Municipality, resulting in poor service delivery. The service quality model was used to inform the study. A case study research design, quantitative research methodology and cluster sampling was used to select 240 community members. Reliability and validity was upheld to ensure that the findings are credible. Data was analysed using SPSS version 25. The findings show a significant gap between citizens' expectations and experiences: reliability (-3.2); assurance (-2.88); tangibility (-2.02), empathy (-2.88) and responsiveness (-3.17). Based on the findings presented in this study, in order to understand and deal with the gap between citizens' expectations and experiences of service quality, the Impendle Local Municipality management should pay special attention to the dimension of reliability, assurance, tangibles, empathy and responsiveness as they influence service quality. The findings in this study may help the Impendle Local Municipality to understand and enhance the effectiveness of service quality efforts.

Keywords: Service Quality, Service Delivery, Impendle Local Municipality, KwaZulu-Natal.

# TABLES

3.1: Sample Size	28
4.1: The Cronbach's Alpha	33
4.2: Gender	34
4.3: Age	34
4.4: Marital Status	35
4.5: Frequency	36
4.6: Reliability	37
4.7: Assurance	38
4.8: Tangibility	39
4.9: Empathy	40
4.10: Responsiveness	41
4.11: Reliability	42
4.12: Assurance	42
4.13: Tangibility	43
4.14: Empathy	44
4.15: Responsiveness	45
4.16: Gap Analysis	46
4.17: Gap Summary	48

# FIGURES

2.1: Assimilation Theory	
2.2: Expectation Disconfirmation Theory	
2.3: Gap Mode	
2.4: Nordic Model	
2.5: Rater Model	
4.1: Largest and Smallest Gap	

# TABLE OF CONTENTS

DECLARATION ii
ACKNOWLEDGEMENTSiii
DEDICATION iv
ABSTRACT v
TABLESvi
FIGURES
CHAPTER ONE 1
INTRODUCTION AND BACKGROUND TO THE STUDY 1
1.1 INTRODUCTION
1.2 BACKGROUND TO THE STUDY1
1.3 RESEARCH PROBLEM2
1.4 PURPOSE OF THE STUDY2
1.5 CONTRIBUTION/SIGNIFICANCE OF THE STUDY
1.6 AIM OF THE STUDY
1.7 RESEARCH OBJECTIVES3
1.8 RESEARCH QUESTIONS
1.9 BRIEF INTRODUCTION TO THE RESEARCH APPROACH4
1.10 DEFINITION OF TERMS4
1.11 LIMITATIONS OF THE STUDY5
1.12 STRUCTURE OF THE DISSERTATION5
1.13 SUMMARY6
CHAPTER TWO 7
LITERATURE REVIEW
2.1 INTRODUCTION
2.2 SERVICE QUALITY
2.2.1 A perspective on services7
2.3 CHARACTERISTICS OF SERVICES
2.3.1 Intangibility
2.3.2 Inseparability
2.3.3 Heterogeneity
2.3.4 Diversity in standards of service
2.3.5 Perishability9
2.3.6 Simultaneity

2.3.7 Customer Participation	9
2.4 QUALITY	10
2.5 SERVICE QUALITY	10
2.6 CONTRIBUTIONS OF SERVICE QUALITY TO CONSUMER'S BEHAV	/IOUR11
2.7 MEASURING SERVICE QUALITY	11
2.8 "THEORY OF ASSIMILATION"	12
2.9 THEORY OF CONTRAST	13
2.10 THEORY OF NEGATIVITY	13
2.11 THEORY OF ASSIMILATION CONTRAST	14
2.12 THE "EXPECTATIONS DISCONFIRMATION THEORY"	14
2.12.1 Perceived Performance	15
2.12.2 Disconfirmation of Beliefs	15
2.13 THE "GAPS MODEL (SERVICE QUALITY)"	15
2.14 THE NORDIC MODEL	18
2.15 RATER SERVICE MODEL	19
2.16 REGULATIONS GUIDING LOCAL GOVERNMENT	22
2.17 FUNCTIONS OF LOCAL MUNICIPALITIES	22
2.18 RESPONSIBILITIES OF LOCAL GOVERNMENT	23
2.19 LOCAL GOVERNMENT AND SERVICE DELIVERY	23
2.20 SERVICE QUALITY IN LOCAL GOVERNMENT	24
2.21 CHALLENGES FACING SOUTH AFRICAN MUNICIPALITIES	24
2.22 SUMMARY	25
CHAPTER THREE	
RESEARCH METHODOLOGY	
3.1 INTRODUCTION	26
3.2 RESEARCH DESIGN	26
3.3 RESEARCH METHODOLOGY	26
3.4 STUDY SITE	27
3.5 POPULATION AND TARGET POPULATION	27
3.6 SAMPLING METHODS	27
3.8 SAMPLE SIZE	28
3.9 DATA COLLECTION INSTRUMENTS	29
3.9.1 Questionnaire	29
3.9.2 Development of the Questionnaire	

3.10 RELIABILITY AND VALIDITY OF THE STUDY	
3.10.1 Validity	
3.10.2 Reliability	
3.11 DATA ANALYSIS	31
3.11.1 Quantitative data	31
3.12 ETHICAL CONSIDERATIONS	31
3.13 SUMMARY	31
CHAPTER FOUR	
DATA PRESENTATION AND ANALYSIS	
4.1 INTRODUCTION	
4.2 RESEARCH OBJECTIVES	
4.3 A RECAP OF THE RESEARCH PROCESS	
4.4 RELIABILITY	
4.5. SOCIO-DEMOGRAPHIC DATA	
4.5.1 Gender of the Respondents	34
4.5.2 Age of the Respondents	34
4.5.3 Marital Status	35
4.5.4 Frequency of visiting Impendle Local Municipality offices	35
4.6 EXPECTATIONS OF SERVICE QUALITY AT THE IMPENDLE LOO	CAL
MUNICIPALITY	
4.6.1 Reliability of Service Quality	
4.6.2 Assurance in Service Quality	
4.6.3 Tangibility of Service Quality	
4.6.4 Empathy of Service Quality	40
4.6.5 Responsiveness of Service Quality	41
4.7 EXPERIENCES OF SERVICE QUALITY AT THE IMPENDLE LOCA MUNICIPALITY	
4.7.1 Reliability of Service Quality	
4.7.2 Assurance Service Quality	42
4.7.3 Tangibility of Service Quality	
4.7.4 Empathy Service Quality	44
4.7.5 Responsiveness of Service Quality	
4.8 GAP ANALYSIS OF EXPERIENCES AND EXPECTATIONS OF CU	
IMPENDLE LOCAL MUNICIPALITY	45
4.8.1 Reliability of Service Quality	46
Х	

4.8.2 Responsiveness of Service Quality	46
4.8.3 Assurance of Service Quality	47
4.8.4 Empathy of Service Quality	47
4.8.5 Tangibility of Service Quality	47
4.9 CHAPTER SUMMARY	
CHAPTER FIVE	50
CONCLUSIONS AND RECOMMENDATIONS	50
5.1 INTRODUCTION	
5.2 CONCLUSIONS AND RECOMMENDATIONS BASED ON THE RESEA OBJECTIVES	
5.2.1 Customers' Expectations of Service Quality	
5.2.2 Experiences of Service Quality at the Impendle Local Municipality	
5.2.3 Gap Analysis of Experiences and Expectations of Customers at Impende Municipality	
5.3 RECOMMENDATIONS FOR FUTURE RESEARCH	55
5.4 CHAPTER SUMMARY	
REFERENCE LIST	
APPENDIX 1	
ETHICAL CLEARANCE	
APPENDIX 2	
GATEKEEPER'S LETTER	
APPENDIX 3	
QUESTIONNIARE	
RESEARCH TOPIC	
APPENDIX 4	
CONSENT LETTER	
APPENDIX 5	
DECLARATION LETTER	

### **CHAPTER ONE**

### INTRODUCTION AND BACKGROUND TO THE STUDY

### **1.1 INTRODUCTION**

Service quality is an extremely important issue in the service industry. Organisations be it in the public or private sector are expected to provide service quality to customers. Service quality is one of the critical aspect that makes customers realise economic benefits from the service provided. This study evaluates service quality through gap analysis between citizens' expectations and their experiences of the service provided at Impendle Local Municipality. The chapter provides an outline of the study: the background; the research problem; aim, purpose; study's contribution/significance; research objectives and questions. Furthermore, the research approach, conceptual basis, limitations, dissertation structure and the summary are also addressed.

### **1.2 BACKGROUND TO THE STUDY**

The democratic government of South Africa took over in 1994. During the apartheid system, populations in rural areas were neglected. This resulted in the backlog in the service delivery. Welch *et al.* (2015) argue that the South African government is facing a challenge of community's declining trust of government to deliver services needed. Monkam (2014) and Cheruiyot et al. (2015) identified several factors that lead to people's dwindling in trust in government; corruption, poor fiscal performance, and poor quality of service. The constitution of the Republic of South Africa, 1996 provides three spheres of government: National, Provincial and Local.

The national government makes policy, sets objectives, coordinates and regulates the mandate of government. The provincial government plans service delivery while the local government is mandated to implement, deliver and build regulations for services (Monkam, 2014). All spheres of government are expected to carry out their roles and responsibilities. Devolution of power has made municipalities engines of service delivery. Therefore, municipalities are responsible for rendering basic service inter alia water, refuse removal, electricity, sanitation, etc. to their

communities. Monkam (2014) found growing dissatisfaction among people of KwaZulu-Natal, including Impendle Local Municipality about service delivery.

#### **1.3 RESEARCH PROBLEM**

Grewal et al. (2016:23) argues that a research problem is a topic of interest and to a certain level of familiarity to the researcher. A research problem can be understood by generating information on it. The study assessed and measured the gap of service quality delivered to citizens at Impendle Local Municipality focusing on expectations and experiences. There is a dearth of research on service quality and service quality management. These gaps in literature formed the basis for this study. Evidence also shows that Impendle Local Municipality had overall 4000 complaints in 2014 and 9000 in 2017 (Citizen Satisfaction Survey, 2016). The complaints received from citizens related to building regulations, zoning, water, waste removal, and street lights. The national sphere of government is encouraging local governments to deliver service quality but evidence shows that municipalities are struggling to deliver services able to meet citizens' expectations. Therefore there is a need for Impendle Local Municipality to be informed about the citizens' feelings about the service delivered to the community. There is also a need to inform management decision and growth plans. Although there are studies carried out in the area of health, education and transport (Kandampully and Suhartanto, 2003) few have been conducted in the context of delivering of service by the municipality, and in a developing economy such as South Africa. This makes it imperative to highlight factors that affect citizens' expectations and experiences of service. The study provides management with empirical evidence to develop effective service delivery focusing on reliability, assurance, tangibility, empathy and responsiveness. As it is now, the gap between expectations and experiences of citizens with regards to service quality delivered is not known and consequently gives rise to this study.

## **1.4 PURPOSE OF THE STUDY**

This is a very significant study because it assesses and measures what is expected by the community of Impendle Local Municipality and their experiences of service quality delivered. The study provides strategies that can help the municipality to succeed in delivering excellent service and improving quality of service. Furthermore, a platform of engagement will be created that will help citizens to understand service quality.

## **1.5 CONTRIBUTION/SIGNIFICANCE OF THE STUDY**

The study will reveal dimensions of service quality that affect expectations and experiences of citizens. The findings may be used by management to inform the service delivery strategy at Impendle Local Municipality.

Policy makers may get insight into service quality delivered and use the findings to generate a dependable guide for promoting and evaluating service delivery.

Stakeholders will be provided with information to make constructive suggestions for the enhancement of service quality provided at Impendle Local Municipality.

# **1.6 AIM OF THE STUDY**

The study investigated service quality provided to citizens at Impendle Local Municipality using the RATER Model (Parasuraman, Zeithaml and Berry, 1985) to inform the study. It is noteworthy that there has not been a study undertaken in evaluating service quality delivery at Impendle Local Municipality, South Africa.

## **1.7 RESEARCH OBJECTIVES**

- To understand the quality of service delivery expected by the citizens at Impendle Local Municipality.
- To establish the quality of service delivery experienced by the citizens at Impendle Local Municipality.
- To ascertain the gap in service quality delivery at Impendle Local Municipality.

## **1.8 RESEARCH QUESTIONS**

• What is the expected quality of service delivery at Impendle Local Municipality?

- What is the quality of service delivery experienced by the citizens at Impendle Local Municipality?
- What is the gap in service quality delivered at Impendle Local Municipality?

## **1.9 BRIEF INTRODUCTION TO THE RESEARCH APPROACH**

This study used the RATER Model, exploratory research design, and quantitative research methodology. The target population is all community members at Impendle Local Municipality. The sample size is 240 of community members. Validity and reliability measures are upheld to increase the credibility of the findings. Cluster sampling is used to select respondents. The sample size for this study is made up of 240 community members which are representative of the whole population. Data analysis employed descriptive and inferential statistics using the SPSS version 23.1 (Braun and Clarke, 2006).

## **1.10 DEFINITION OF TERMS**

- **Reliability:** this is the ability of a business or organistion to deliver service that is promised in a dependable, accurate, and timely manner (Lee, Choi, Kim and Hyun, 2014).
- **Responsiveness:** is the willingness of the supplier of service to offer quick service to his or her consumers (Kurtz, 2014).
- Assurance: pertains to a firm's ability to respond effectively to the customers queries. Service providers should provide appropriate answers to customers (Kurtz, 2014).
- **Empathy:** is delivering service to customers with the care needed (Lovelock and Wirtz, 2011).
- **Tangibility:** is the appearance of the employees, equipment and surroundings (Jones and Taylor, 2012).

- Service Quality: the gap between what customers' wish to have and what is delivered to them (Hennig-Thurau and Gwinner and Gremler, 2010).
- Service delivery: is the provision of service to the community (Gayathri et al., 2015:24).
- **Municipality:** "is usually a single urban" or "rural administrative division having corporate status and powers of self-government or jurisdiction as granted by national and state laws to which it is subordinate" (Grönroos, 2010:23). Therefore, a municipality is the third domain of government in South Africa.

## **1.11 LIMITATIONS OF THE STUDY**

There are few academic studies on service quality in Local Municipalities in South Africa. As a result, mainly international studies on service quality were used to provide the basis for the study. This is, inter alia, a reason for undertaking such a study as this. The study only included Impendle Local Municipality, which is one of the seven local municipalities in UMgungundlovu District Municipality because of financial and time constraints.

## **1.12 STRUCTURE OF THE DISSERTATION**

The study is organised into five chapters.

- **Chapter One:** presents; the introduction, the background, the research problem and the purpose of the study. The chapter also presents the research objectives and questions, the significance of study, the limitations of the study followed by the structure of the dissertation.
- **Chapter Two:** reviews literature related to service quality delivery. The chapter also reviews concepts on service delivery. This chapter covers service quality models, the role of a municipality in service delivery, and the South African legislative framework on service delivery. The chapter concludes by summarising the relevant literature.

- **Chapter Three:** presents the methodology that includes the research design, methodology, data collection instruments, study site, population, target population and sampling techniques. The chapter concludes by addressing the data analysis tools, ethical considerations and a conclusion.
- **Chapter Four:** presents data, analysis and discussion of the main findings, and the summary to the chapter.
- **Chapter Five:** is the conclusion and recommendations emanating from the key findings.

## 1.13 SUMMARY

This study investigates service quality at the community of Impendle Local Municipality. The chapter presented the background to the study and other study background sections. The research approach used, limitations, the definition of terms, and the structure of the dissertation are also discussed. The following chapter presents the literature review.

### **CHAPTER TWO**

#### LITERATURE REVIEW

## **2.1 INTRODUCTION**

A synthesis of previous research work is called a literature review. Therefore, the literature review is created from the prevailing knowledge base. The literature review is on service quality. The quality of service is essential in many sectors including public sector this study was conducted in. It is important for service quality provided by a firm or company that meets the expectations of the customers. The study investigated service quality at Impendle Local Municipality as understood by citizens. The chapter deals with the understanding of service quality, models of service quality, service quality in the context of local government, local government regulations and functions. The chapter ends with a conclusion.

## **2.2 SERVICE QUALITY**

The study explores the two concepts of service and quality.

## 2.2.1 A perspective on services

Service quality contributes to the world's economy (Machta *et al.*, 2012; Henning-Thuran *et al.*, 2010). The service industry makes up to 80.0% of the world's economy (Ojala, 2006). There is, however, no agreement on the meaning of service quality. The debate on the meaning of service quality is old, but there is no agreeable meaning as the debate seem to further complicate the meaning of service quality (Stricter, 2006).

Service quality deals with perishable and non-perishable goods. Services provide solutions to people's business problems, performance and processes. Some scholars (Evenson, 2005; de Stricker, 2006) understands service quality as unique characteristic services. Services are activities with different processes, uses many resources, and directly engages customers (Evenson, 2005).

Services aim at generating a solution to customers and need customers physical presence. Quality control processes are difficult to ascertain in services because of the close link between production and consumption (Chen and Hu, 2013).

Most services need service employees and service users to interact (Evenson, 2005). The unique nature of human beings makes services to be heterogeneous. Services are mainly intangible but can be tangible as well (Kang and James, 2004). "The intangibility of the services makes customers perceive services as being abstract and subjective" (Grönroos, 2010).

## 2.3 CHARACTERISTICS OF SERVICES

Key characteristics unique to service are discussed below:

## 2.3.1 Intangibility

Services are intangible, and this brings many problems to customers. For example, customers are not able to see, touch and smell the service when the opposite is true with products (Kouthouris and Alexandris, 2005). Therefore customers rely on the reputation of the service given by a service provider who may not always give the correct reputation because of wanting to promote their service (Grönroos, 2010).

### 2.3.2 Inseparability

Scholars (Kouthouris and Alexandris, 2005; Grönroos, 2010) argue that it is quite complicated to dissociate the production and consumption of services in an organisation. For example, when a person is delivering a lecture to learners service as delivered as the lecture is delivered. In addition, service providers do not have an opportunity to deal with factory service that may have production and consumption problems. Service allows customers to be physically present to evaluate service being provided (Laroche, Ueltsechy, Abe, Cleverland and Yannopoulos, 2005).

## 2.3.3 Heterogeneity

Laroche, Ueltsechy, Abe, Cleverland and Yannopoulos (2005) said that services with high labour content are heterogeneous. Services' performance varies under different situations. Kouthouris

and Alexandris (2005) argue that it is not easy to standardize service provider and customer interactions. Consequently, it is complicated to ensure standardized service quality as one is able to do in the production of goods (Grönroos, 2010).

## 2.3.4 Diversity in standards of service

Services are difficult to evaluate (Malai and Speece, 2005). This is because the criteria used by customers to evaluate service is not understandable to marketers. Service quality comes from how well service is performed not based on customers' expectation of service. Customers' service evaluation is based on the process employed in service delivery and the outcome of the service (Grönroos, 2010).

### 2.3.5 Perishability

Agarwal and Kumar (2016) said that services are perishable and cannot be stored like products. Services are lost if they are not used at the time they are produced. However, the effects of services can be retained (Ahmad and Sungip, 2008).

### 2.3.6 Simultaneity

Anderson and Kerr (2002) argue that services are produced and used at the same time. Services cannot be stored which is an important aspect of service management. The phenomenon of creating and consumption happening simultaneously makes it hard to implement quality control measures. A product can easily be inspected for quality but service relies on other measures. When customers are present in the manufacturing facility and participate in service processes this exposes them to errors (Awara, 2001).

#### **2.3.7 Customer Participation**

Customers 'participation in the service process requires that facilities are designed to accommodate this process (Awara and Amaechi, 2014). Most traditional companies cannot accommodate the participation of customers because they lack customer participation strategies. When a service requires participation by the customer, the service provider has to pay attention to the issue of noise, layout, decoration, and furnishing of its worksite to influence customers' positively (Bryman, 2012).

## **2.4 QUALITY**

Quality comes from the literature on the quality of goods. In many cases, quality is associated with tangible goods, not service (Laroche *et al.*, 2004). There is no agreeable definition of quality. This is because quality means different things. Kouthouris and Alexandris (2005) said that the situation determines the meaning people give to quality. The individual's perception of quality is what matters. This is because quality is relative. Quality is believed to have different features including meeting people's needs, resulting in satisfaction, being free from errors, free from deficiencies, cause satisfaction, and being able to conform to standards (Lee and Hwan, 2005).

Lorenzoni and Lewis (2004) said that quality dimensions include features, perceivable quality, performance, durability, aesthetic and reliability. Lewis and Soureli (2006) found that quality depends on individual norms; therefore, the disposition of a person should be taken into consideration when providing service.

Siddiqui, Masood, Khad and Sharma (2010) argues that quality in a product satisfies needs of customers and needs implied by the service provider. Tsoukatos (2007) said that eight dimensions of product quality could be used to ascertain quality characteristics. Some characteristics of quality reinforce each other while others do not because some characteristics are sacrificed to improve others. In the aforementioned section, quality is regarded as a multi-dimensional issue viewed from different standpoints. (Rust and Huang, 2014; ISO, 2011).

## 2.5 SERVICE QUALITY

Quality service is understood as what customers perceive to be the service provided to them (Malai and Speece, 2005). For this reason, customers and management should be solicited for views on the meaning of service quality. Wilson, Zeithaml, Bitner and Gremler (2012) said that service quality is a discrepancy on perceived service and service that is actually provided by a company. In short, service quality is the service that customers experience from service providers (Palmer, 2011; Malhorta *et al.*, 2005).

#### 2.6 CONTRIBUTIONS OF SERVICE QUALITY TO CONSUMER'S BEHAVIOUR

Chaniotakis and Lymperpoulos (2009) argue that service quality perception is influenced by customer behaviour. Behaviour that influences service quality perceptions can be categorized into two groups; direct or indirect through customer satisfaction (Ekinchi *et al.*, 2008).

Customers' positive experience of service quality influenced by recommendation from others (Grönroos, 2007). Recommendations have the potential to increase sales volume. Recommendations can influence customers to purchase the product that is exhorbitant. Positive service quality influences customers to go back for the service provided again and again. Bates, Bates and Johnson (2003) said that the behaviour of customers can make the business to have a competitive advantage. In addition, behaviour of customers can make companies have a good standing in the market (Palmer, 2011).

Competitive advantage relies on the goods' and of services' quality (Grönroos, 2007). To maintain competitive advantage service providers should provide service quality according to customers' evaluation of service quality (Palmer, 2011).

Service quality improves business' financial performance (Palmer, 2011). While high service quality results in high-profit-margin applied to both small and big companies. Service quality has an influence on customers' buying behaviour and companies' profitability. Baran *et al.* (2008) said that the service quality profit chain should begin within organisations. This means that to achieve service quality organisations should work to satisfy employees and employee productivity before customer satisfaction. Palmer (2011) argues that service quality satisfies customer which influences the behaviour or loyalty of customers that results in an increase in sales volume and profits.

## 2.7 MEASURING SERVICE QUALITY

Palmer (2011) explains that business firms should identify areas where service quality needs improvement. This is one sure way of ensuring customer satisfaction. For this to happen there is a need for measurement practices to determine quality and ensure that service meets customers'

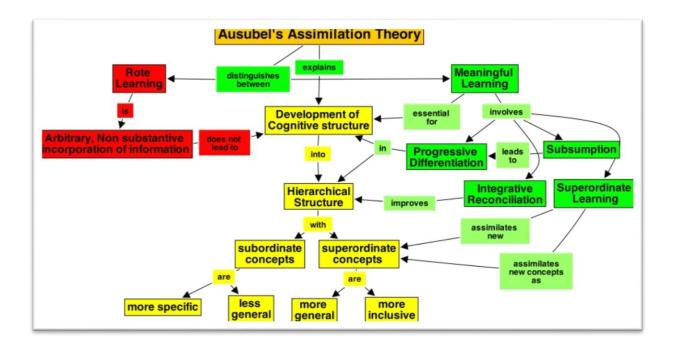
needs. Measuring a customers' evaluation of service quality is the best way to measure it (Zeithaml, 2002). There are different views and approaches of measuring the quality of service. This is caused by the complex nature of service quality. There are, therefore, different models for measuring service quality (Grönroos, 2007).

## 2.8 "THEORY OF ASSIMILATION"

This theory extends from the Dissonance Theory. The Assimilation Theory explains that customers compare the expected service and perceived performed service. The discrepancy in comparison is that it is understood as dissonance (Isac and Rusu, 2014).

To establish the dissonance post-usage perspective is important because it allows a business firm to understand customers' views of the actual service. Dissonance is used to evaluate customers' satisfaction. In dissonance scenario customers lower perceptions by lowering expectations as a way of avoiding dissonance or aligning the product with their expectations. Lankton and McKnight (2010) said that customers change their expectations to align themselves with the actual performance of the product. This results in high levels of satisfaction by reducing the level of dissonance. Figure 2.1 is the Theory of Assimilation.

Figure 2.1: "Theory of Assimilation"



The theory was criticised for suggesting that customers modify their expectations and experience to get satisfied with the product or service. The theory is not practical in the current environment with well-informed customers (Lankton and McKnight, 2010). Besides, customers presented with a variety of products on the market, therefore, they prefer to get the product from another service provider than adjusting their expectations and experiences. Manufacturers are also innovative to remain. Therefore, customers need not change their expectations and perceptions because the market provides goods that can meet customers' expectations and experiences. Awara and Amaechi (2014) argue that dissatisfaction will result from service was negative from the onset.

## **2.9 THEORY OF CONTRAST**

The theory was created by Sherif in 1957 and works like the Theory of Assimilation. The theory holds that the discrepancy between service performance and expectations leads to an exaggerated discrepancy. For instance, a customer may only want to pay the price that is marked on the product. If customers are charged higher at the till point, they get discouraged, and the opposite makes them satisfied and feel positive (Lankton and McKnight, 2010). This theory is supported by many service quality scholars (Awara and Amaechi, 2014; Lankton and McKnight, 2010). The theory is an attempt to predict how customers react in the market. The theory is not an effort to reduce dissonance. Awara and Amaechi (2014) said that the theory is an explanation that human beings are happy when surprised with equal measure and dissatisfied if the product of service offered is not what is promised. This explains why businesses under promise and try to deliver better service quality to keep customers delighted (Isac and Rusu, 2014).

## 2.10 THEORY OF NEGATIVITY

The theory was developed by Carlsmith and Aronson in 1963. Any discrepancy in the product or services performed will result in negative influence because such a service disrupts the customer's experience. Awara and Amaechi (2014) said that customers' dissatisfaction happens when performance is below or above the expectations.

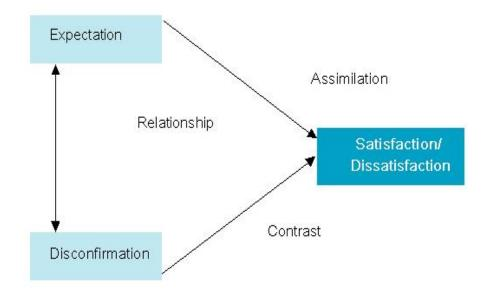
## 2.11 THEORY OF ASSIMILATION CONTRAST

This theory was developed by Anderson in 1973 and drew from two theories; "Theory of Assimilation" and "Theory of Contrast". The theory states that customers have different rejection levels. If the product's performance falls within the acceptance range customers disregard the discrepancy that the expectation was never fully met. If the product or service falls within the rejection range the theory comes into play magnifying negative disconfirmation (Malhotra *et al.*, 2005). Both the "Theory of Assimilation" and "Contrast Theory" are important in service quality studies.

## 2.12 THE "EXPECTATIONS DISCONFIRMATION THEORY"

The Expectation Confirmation Theory was established in 1977. The theory explains that there are different levels of satisfaction after purchase. The theory is mostly used in consumer research. The theory explains that after buying twice or more times, customers are able to gauge if their expectation and perceived performance have been met. The theory emanated from the discipline of psychology and marketing (Bae, 2012) Figure 2.2 below illustrates the "Expectations Disconfirmation Theory".

Figure 2.2: "The Expectations Disconfirmation Theory"



Source: Oliver (1977, p.120)

The theory is made up of three constructs. These are; expectations, perceived performance, disconfirmation of beliefs, and satisfaction.

## 2.12.1 Perceived Performance

Perceived performance is understood as a lack of agreement between expected performance and actual performance (Bae, 2012). Customer's satisfaction is when expectations by customers are met by the service provided. Hsu et *al.* (2016) argue that positive disconfirmation is when customers' expectations are met while negative disconfirmation is when customers' expectations are not met.

### 2.12.2 Disconfirmation of Beliefs

This is an inconsistency between the performance that the customer expect performance before purchase and actual performance (Hsu *et al.*, 2016). Therefore, Customer satisfaction is the gap that emanates from the expectations of the customer and perceptions of performance. Disconfirmation is positive when expectations are met. This results in post-purchase satisfaction. Negative disconfirmation is when the product fails to meet the pre-purchase expectations (Bae, 2012). Negative disconfirmation leads to post-purchase dissatisfaction. Disconfirmation is a subjective element as it is dependent on an individual's perceptions.

Customer fulfilment theories focus on the end-user of products. These theories argue that meeting customers' expectations results in a positive attitude to the product or service. Hsu *et al.* (2016) argue that service providers can only meet customers' expectations if they know customers' expectations. Customers' expectations are influenced by important matters that need to be taken note of by service providers. This would help to eliminate unrealistic expectations and avoid negative disconfirmations. Bae (2012) said that overpromising and underlying result in negative disconfirmation.

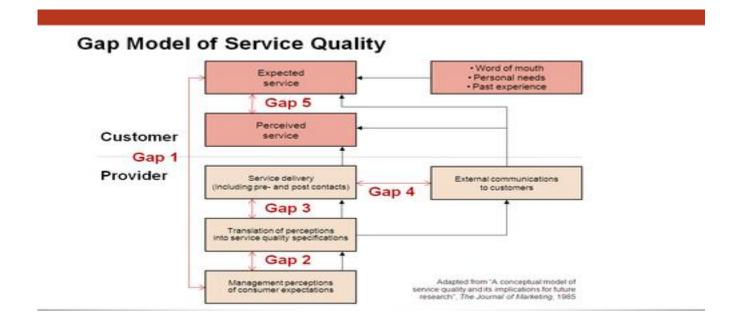
## 2.13 THE "GAPS MODEL (SERVICE QUALITY)"

"The Gaps Model" is informed by the process of identifying gaps in the market. The model deals with means and measures for filling service quality gaps. Gaps are understood as customers

unfulfilled needs and expectations. Service quality is the gap between customers' expectations and experiences. The model deals with quality fall in the market and in the product or service (Doyle, 2005).

Parasuraman *et al.* (2002) argue that the delivery of service quality is an ongoing process for service providers. Managers should ensure that superior value is delivered in the service provided to customers. Superior value should be a tangible or intangible product or service respectively. Isac and Rusu (2014) said that products of poor quality and fail to meet customers' expectations cannot survive market competition. Parasuraman *et al.* (2002) state that the Gap model is a gap method and tool used by managers of companies that provide service. The aim of the Gap Model is to identify the gap between expectations and actual services. The Gap Model has the potential to improve service quality.

Figure 2.3: The "Gap Model of Service Quality"



Source: Parasuraman, Zeithaml and Berry (2002)

The Gap Model of service quality was developed by Parasuraman, Zeithalm and Berry in 1985, and classifies five diverse gaps as follows:

• The Customer Gap

This gap deals with the gap between expectations and perceptions. Expectations are affected by family lifestyles, personality, demographics, cultural backgrounds, and advertisement. Perceptions are subjective based on customers' interactions with products. Parasuraman, Zeithalm and Berry (1985) said that perceptions come from consumers' satisfaction with the product and service quality. The customer gap is the key gap in the ideal world. Businesses need to have a customer-oriented strategy to understand their target markets then allow information on the market to inform products and service quality. Understanding customers' needs help to close the service quality gaps (Parasuraman, Zeithalm and Berry in 1985).

• "The Knowledge Gap"

This is the gap between what customers expect and the organisation's perceptions of such customers' expectations. When this gap exists it means that managers have not correctly interpreted customers' expectations. Gaps in this context suggest that a company is pursuing either need that are incorrect or non-existing. The gap calls for the need to understand customers' service needs. Market research can help close the knowledge gap (Parasuraman, Zeithalm and Berry, 1985).

• The Policy Gap

This gap comes into existence when businesses fail to translate policy into practice by providing incorrect guidance to employees. This is, therefore, failure to translate policy into service quality delivery. This gap is mainly caused by poor service design and a dearth of standardisation. This gap can force customers to seek service from other service providers (Parasuraman, Zeithalm and Berry, 1985).

• Delivery Gap

This gap exposes the weaknesses of employees' work performance. The gap argues that some companies claim to offer certain service, but sometimes employees are not well trained to carry

out their expected work to deliver promised service. The gaps mean that employees are illtrained or equipped to carry out services needed by customers. This gap results in several challenges; employees' lack of knowledge of the service or product; challenges in responding to customers' queries, poor human resource policy, and lack of cohesiveness among employees in carrying out their work resulting in poor service (Parasuraman, Zeithalm and Berry, 1985).

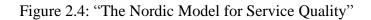
• The Communication Gap

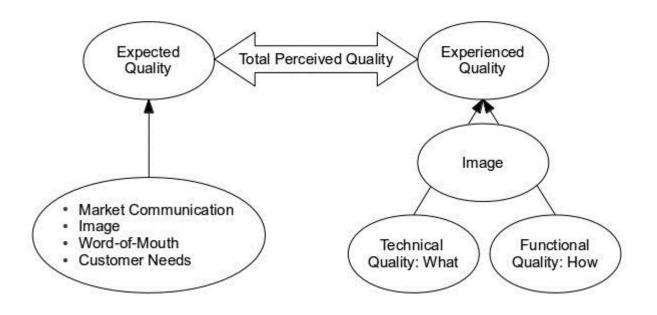
This gap explains that promises made by companies through different media such as newspaper, radio, television, online media, and others are sometimes not the services provided to customers. In other words, the services advertised do not match with the service provided. This has the potential to disappoint customers to seek the same service somewhere else (Parasuraman, Zeithalm and Berry, 1985).

Parasuraman, Zeithalm and Berry (1985) said that the Gap Model is one of the important bodies of knowledge explaining service quality practically and is used in this study.

#### **2.14 THE NORDIC MODEL**

This model was developed in 1990 (Gronroos, 2010). The model explains that customers need to participate in service production and consumption. Service quality in this model us understood as the technical quality, which is real service provided by service providers and understood as technical which is the manner in which service is provided or delivered. The model explains that customers' expectations are influenced by the company's traditional actions that include place, price, promotion, and availability of the service. In addition, expectations are also influenced by external factors such including ideologies, habits, political environment, and others. Both technical and functional quality have the influence of customers' expectations and experience (Gronroos, 2009).





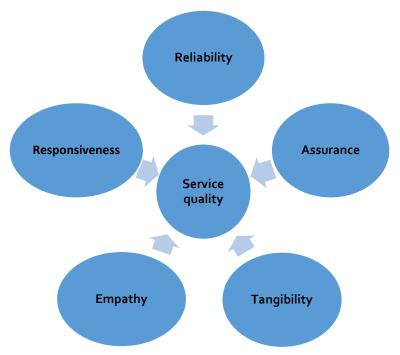
Source: Grönroos (2009, p.11)

This model is widely condemned for failing to explain the measurement of different technical and functional factors. This makes the model not be as popular as the RATER Model. In short, the model lacks practical measuring tools forced scholars of service quality to develop their own measurement tools to assess technical and functional factors of service quality (Gronroos, 2009).

## 2.15 RATER SERVICE MODEL

The RATER Model was developed in 1990 to measure service quality (Saurina and Coenders, 2002), and is illustrated and discussed hereunder.

#### Figure 2.5: RATER Model



Source: Parasuraman et al. (2002, p.10)

The developers of the RATER Model propose five dimensions that customers reflect on when ascertaininge service quality, which is based on customer expectations and experiences, and is discussed below:

## • Reliability

This construct refers to the ability of a business firm to deliver service to customers. Service delivered to customers should be service promised to customers (Leverin and Liljander, 2006). Martins *et al.* (2002) said that service quality is reliable when service delivered is dependable, accurate, and delivered on promised time.

### • Responsiveness

Scholars (Malhorta, 2007; Petousis, 2008) argue that business firms should have employees who are willing to respond to the needs of customers. In other words, employees should not be forced to deliver the service needed to customers. Malhorta (2007) said that service quality entails

employees being able to provide prompt service. This means that employees should provide service when it is needed.

## • Tangibles

This construct holds that service provided to customers must include having surroundings and equipment used looking good or appealing to customers. Therefore, physical items, personnel appearances, appearance of equipment, and appearances of material used in the communication processes should be appealing to customers (Malhorta, 2007).

### • Empathy

Studies indicate that service quality should be service offered with care to customers. In agreement, Malhorta (2007) said that service quality involves providing service that makes customers feel a positive emotion of love or being cared of.

#### • Assurance

This is the ability of a service provider to respond to customers' concern. Malhorta (2007) said that the response to customers should be effective to be considered as assuring. In addition, customers should be provided with appropriate answers to address their concerns (Bae, 2012).

## • Experiences and Expectations

Expectations are understood as customers' wants, needs, and desires in the service delivered to them (Bae, 2012). Two forms of expectations in service quality are; service delivered and service to be delivered (Malhorta, 2007). Experiences are understood as service delivered to customers as deduced by customers through interaction with the product or service. Experience is also understood as empirical knowledge of service delivered as interpreted by customers (Malhorta, 2007). In other words, the experience is first-hand sensing of the serviced delivered by the service providers.

## 2.16 REGULATIONS GUIDING LOCAL GOVERNMENT

According to Basset (2016) argues that local government is an independent sphere of government whose responsibilities include providing service delivery and fostering socio-economic development. The enacting of the Municipal System Act in 2000 was the starting point for the Integrated Development Plan.

Ruwanza and Shackleton (2016) suggest that The Status Act of 1998 and the Municipal System of 2000 underscore the need for the local government to consult citizens on issues of budgeting and local development programmes. The Status Act of 1998 and the Municipal System of 2000 underscore the need for the local government to consult citizens on issues of budgeting and local development programmes.

The Status Act of 1998 and the Municipal System of 2000 underscore the need for the local government to consult citizens on issues of budgeting and local development programmes. The Municipal Status Act of 1998 and the Municipal System of 2000 underscore the need for the local government to consult citizens on issues of budgeting and local development programmes. The Municipal Status Act of 1998 and the Municipal System of 2000 also encourage municipalities to put in place ward committees and foster communication participation. They also encourage local government to have a government framework promoting participation in governance, decentralisation and transparency at local government.

## 2.17 FUNCTIONS OF LOCAL MUNICIPALITIES

Koelble and Siddle (2014) state that local government's function include rebuilding local environments and communities. Local government is also expected to promote democracy, integrated society, non-racial society, and work with different stakeholders including citizens, non-government organisations, and civil society to build sustainable communities.

Mbazira (2013) argues that that local government should meet people's social, economic and material needs. This should be done by implementing the IDP to provide service delivery and budgeting needed for development.

Koelble and Siddle (2014) referring to Section 152 of the constitution of the Republic of South Africa said that local government should be accountable, democratic, and render service delivery, socio-economic development, health and safe environment. In addition, the government should promote community participation in local economic development.

Therefore, the constitution of South Africa provides that the municipalities should plan, budget, manage and put in place structures to prioritise efforts to meet people's basic needs. In addition, municipalities are expected to take part in provincial and national programmes.

## 2.18 RESPONSIBILITIES OF LOCAL GOVERNMENT

Bassett (2016) states that it is the local government's responsibility to educate the public on budgeting to be aware of the resources available for local development. According to Mbazira (2013), local government should educate the public revenue generation such as rates and taxes. Councillors should also interact with communities to share views on local development.

Khale & Worku (2013) argues that local government should engage in urban and rural planning and deal with environmental issues, and the challenge of water and waste disposal. Mbazira (2013) added his voice that local government should listen to local people, promote public service culture, accountability, and information sharing on local development. In addition, the government should provide measurable targets and goals for local development, and quality service delivery that brings value to money. In agreement, Kim (2006) states that local government should promote health, safety and citizen participation local led development. This should be complemented by local government participation in public programmes and services as well as promoting quality service quality.

#### 2.19 LOCAL GOVERNMENT AND SERVICE DELIVERY

Moletsane (2012:45) local government should invest in employee development to promote service quality delivery. In addition, local government should promote decentralisation, share power with the public and promote political stability. Monkam (2014) local government should ensure that government officers are brought close to the public they serve and promote accountability.

Waeraas *et al.* (2015) state that local government should tailor service delivery; water, electricity, roads, and others according to the needs of the people. Mbazira (2013) claims that the Municipal Systems Act argues that local government should have core principles, mechanisms and processes that can help local government move towards socio-economic development. In addition, the local government should provide affordable service delivery as well as train the public on service delivery and credit as a way of taking care of poor people.

### 2.20 SERVICE QUALITY IN LOCAL GOVERNMENT

Musenze *et al.* (2014) said that there is a need for local government to understand citizens' needs, demands and preferences if service delivery is to be effective. It is also the duty of the local government to take municipalities to high levels of service quality delivery, satisfy public needs, encourage the public to be active in demanding for quality and ensuring that there is even flow of information between local government and the public (Mbazira, 2013).

## 2.21 CHALLENGES FACING SOUTH AFRICAN MUNICIPALITIES

According to Monkam (2014), South African municipalities are facing a litany of challenges including dissatisfaction of service provided, service delivery backlog and poor financial management. Khale & Worku (2013) found that corruption, poor capacity and lack of trust in government to be among the challenges faced by municipalities. Waeraas *et al.* (2015) found that current municipalities are battling with the issue of negative population growth, ageing population, and migration making it difficult for municipalities to provide service needed. Hefetz *et al.* (2014) argue that there is a dearth of microeconomic models, therefore, there is no inclusive economic development. Besides, Waeraas *et al.* (2015) said that many municipalities have dysfunctional councils, poor government to government oversight and support, and poor performance management.

## 2.22 SUMMARY

This study interrogates citizens' expectations and perceptions of service. This chapter dealt with the definitions of service, quality, and service quality. The service quality models are discussed including the model underpinning the study. The critical aspects such as the status of local government were discussed in order to understand how local government operates to make it easy to evaluate service quality delivery. The chapter also covered the phenomenon such as regulations guiding local government, functions of local municipalities, responsibilities of local government, Local government and service delivery as well as challenges facing South African municipalities are discussed. The next chapter discusses the research methodology employed in this study.

#### **CHAPTER THREE**

#### **RESEARCH METHODOLOGY**

## **3.1 INTRODUCTION**

The chapter deals with the research methodology used to conduct the research paper by presenting the research design, research methods, study area, the target population and the whole population. The chapter also presents techniques used to select respondents, and size, as well as the data collection instruments employed in the study. The chapter presents measures of validity and reliability followed by data analysis techniques, ethical issues for consideration, and conclusion to the chapter.

#### **3.2 RESEARCH DESIGN**

A research design is essentially a comprehensive research plan on how a study is going to be implemented. A research design is important because it enables the research process to generate valid results because of the clear path of the study outlined. Data collected is able to answer research questions and achieve the research objectives. Therefore, a research design helps in understanding the research problem being studied (Creswell, 2014).

Yin (2009) argues that an exploratory research design used when very little is known about the research problem was used in this study. The design is effective studying a phenomenon that is not well known because of a dearth of research on the phenomenon which is the case in this study. The exploratory research design was shosen for this research as there is little known on the factors of service quality at Impendle Local Municipality. The use of an exploratory research design will yield insight into the most important service quality factors at Impendle Local Municipality. The exploratory research design was to come up with a comprehensive insight into service quality at Impendle Local Municipality.

#### **3.3 RESEARCH METHODOLOGY**

Researchers mainly use quantitative, qualitative, and mixed methods to conduct research (Yin, 2009). The methodology is a procedure on how data is collected, analysed and interpreted.

Decisions pertaining to methodology are informed by the nature of the phenomenon under study. This research paper utilised a quantitative research methodology that quantifies a research problem. Data collected using quantitative research methodology is numerical in nature. In other words, data collected in translated into statistics and is able to measure including behaviour, beliefs, views, and opinions (Morgan, 2007).

Warfield (2010) suggested that quantitative research involves the collection of data so that information can be quantified and subjected to statistical instrument in order to support or refute alternative knowledge. A quantitative methodology was utilised to study service quality at Impendle Local Municipality. The quantitative research methodology was employed to reveal patterns and generate facts about citizens' expectations and experiences with services quality rendered by Impendle Local Municipality. The study intends to provide a direction for Impendle Local Municipality administration in helping to identify areas for the improvement and enhancement of service quality as rendered to its citizens.

## **3.4 STUDY SITE**

This study was conducted at Impendle Local Municipality in KwaZulu-Natal. The Municipality is in UMgungundlovu District of KwaZulu-Natal in South Africa. The total population of Impendle Municipality is approximately 33 105. The Impendle area is diverse in its topography with a rich and complex natural environment (Statistics South Africa, 2016).

## **3.5 POPULATION AND TARGET POPULATION**

The target population for this study was the community members of the Impendle Local Municipality aged 21 and above who are the heads or acting heads of households within Impendle municipality.

### **3.6 SAMPLING METHODS**

Sampling is a process of selecting a small portion of units or subjects from the large population to be part of the study (Yin, 2006). There are two types of sampling methods; the probability that

uses random sampling technique and non-probability that uses the judgment of the researcher to select respondents.

Stratified sampling is used by the researcher to divide the target population into groups from which respondents are selected using simple random selection. This approach was used in generating a sample that was a close reflection of the population of Impendle Local Municipality.

Impendle Local Municipality was chosen for convenience purposes due to the researcher being based in Pietermaritzburg. Three strata were Batlokoa/Impendle, Kwa-Nxamalala, and Polela/other in Impendle Local Municipality. "Random Number Generator" which is a special computer-based software, was used to randomly select numbers from the three strata that were allocated randomly and exclusively to each household of each area (Saunders, Lewis and Thornhill, 2012).

## **3.8 SAMPLE SIZE**

Random sampling method was used to select respondents from the three areas outlined in Table 3.1 of the entire population of households at Impendle Local Municipality. Proportionally, 60% of households were selected from Batlokoa/Impendle, 30% from Kwa-Nxamalala and 10% from Polela/others. Taking into account the total number of respondents needed (240), the Random Number Generator proportionally selected 120 households from Batlokoa/Impendle, 80 from Kwa-Nxamalala, and 40 from Polela/others. See Table 3.1

Table 3.1: Sample Size

Areas	Households selected
Batlokoa/Impendle	120
Kwa-Nxamalala	80
Polela/others	40
Total	240

28

The researcher contacted all 240 prospective respondents through the phone as they had characteristics needed to participate in the study. The Consent Letter and questionnaires were distributed to prospective respondents. Participants were asked to sign the consent letter and complete the questionnaire. Completed questionnaires were assessed for completeness and quality. To accomplish credibility, the sample size should be representative of the whole population, therefore, the respondents who failed to complete and return the questionnaires within two weeks were replaced with other respondents employing the 'Random Number Generator'. The researcher's aim was to achieve a 95% confidence level, or, a 5% margin of error. Two hundred and forty respondents were selected.

## **3.9 DATA COLLECTION INSTRUMENT**

Data was collected using questionnaires which was adopted from (Mbonambi, 2016).

## 3.9.1 Questionnaire

A questionnaire made up a series of questions on the research problem and contains prompt questions was used for conducting data collection. The questionnaire was used for a number of reasons; easy to use, easy to analyse, and easy to collect data from a vast population. Besides, the questionnaire is affordable and less demanding to administer to respondents.

## 3.9.2 Development of the Questionnaire

The RATER Model was used to design a questionnaire. The questionnaire measured the gap between expectations and experiences of service quality. Experiences that were below expectations were taken as negative scores and experiences above expectations were taken as positive scores. The questionnaire evaluated service quality at Impendle Local Municipality using citizens. The questionnaire was also translated into isiZulu. The questionnaire had four sections:

## • Section A: Biographical data

The questionnaire collected data on gender, age, race, education, income, employment status) as well as other issues.

#### • Section B: Expectations

Data was collected on the expectations of service quality of customers at Impendle Local Municipality focusing on the reliability, assurance, tangibility, empathy, and responsiveness of service quality provided to citizens. A five-point Likert scale was used.

#### • Section C: Experiences

Data was collected on the experiences of service quality by citizens at Impendle Local Municipality. The questionnaire was informed by the five RATER Model constructs of service quality delivered. A five-point Likert scale was used. The items in the questionnaire identified factors contributing to service quality at Impendle Local Municipality.

#### 3.10 RELIABILITY AND VALIDITY OF THE STUDY

Data control measures used were validity and reliability.

#### 3.10.1 Validity

Validity was used to measure constructs under study. In particular, content validity was used to ensure that the questionnaire used was able to cover all factors under study. Therefore, content validity was used to cover expectations and experience of service quality focusing on reliability, assurance, tangibility, empathy and responsiveness as proposed by the RATER Model underpinning the study.

#### 3.10.2 Reliability

This measure was used to ensure that there is consistency of measure of expectations and experiences of service quality. Six citizens participated in the pilot study and helped refine the

research process and questionnaire. Test-retest and observe reliability were used to realise reliability required in the study.

## **3.11 DATA ANALYSIS**

Data analysis involves inspecting, cleaning, transforming, and the modelling of data. The aim of data analysis is to discover valuable information (Morgan, 2006) through conclusions that are proposed and reported (Creswell and Clark, 2009).

## 3.11.1 Quantitative data

The Statistical Package for Social Sciences (Version Windows 23.1) was used to analyse data. The research objectives underpinning the study determined the measures used. Tests were done on several dependent and independent variables.

#### **3.12 ETHICAL CONSIDERATIONS**

The ethics policy of UKZN was followed. The nature of the study was communicated to respondents, and their voluntary participation was highlighted. The researcher ensured that anonymity, confidentiality and privacy, and respondents' rights to withdraw at any time from the study were upheld. The questionnaire was only distributed after the UKZN's ethics committee together with a gatekeeper's letter were received from Impendle Local Municipality.

#### 3.13 SUMMARY

The chapter assessed methods used to study service quality delivery at Impendle Local Municipality, South Africa. Presented in this chapter include the research design and methodology. The chapter also presents the study site and the target population. The study also presented the sampling methods, sample and sample size. The questionnaire used, data analysis issues and ethical considerations are also dealt with in this chapter. The following chapter deals with data presentation and analysis.

## **CHAPTER FOUR**

#### DATA PRESENTATION AND ANALYSIS

## **4.1 INTRODUCTION**

This chapter deals with the research findings of this study. Section one is a summary of the research process. Section two is a recap of the research objectives. Section three deals with five key findings on reliability, responsiveness, tangibility, assurance, and empathy. Section four summarises the chapter.

#### **4.2 RESEARCH OBJECTIVES**

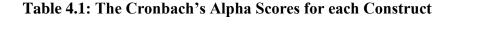
- To understand the quality of service delivery expected by the citizens at Impendle Local Municipality.
- To establish the quality of service delivery experienced by the citizens at Impendle Local Municipality.
- To ascertain the gap in service quality delivery at Impendle Local Municipality.

#### **4.3 A RECAP OF THE RESEARCH PROCESS**

The ethical clearance was obtained from the University of KwaZulu-Natal (UKZN) Ethics Committee. Impendle Local Municipality provided the gatekeeper's letter. The study upheld research ethics including human rights, privacy, confidentiality, and anonymity. A questionnaire was used to collect data with 21 items of the RATER Model. The questionnaire dealt with the biographical data, reliability, responsiveness, assurance, empathy and tangibility. Two hundred and forty (240) questionnaires were successfully completed and collected. The study realised a hundred per cent response rate.

# **4.4 RELIABILITY**

The Cronbach's alpha score for all the items studied in the questionnaire are in the table below. The SPSS (Version 24.1) was used to analyse data collected using a RATER Model questionnaire. The study realised 0.70 or higher reliability coefficient. Findings are presented using descriptive statistics by employing figures, tables, graphs, cross-tabulations, and others as it fits. Inferential analysis techniques are used mainly for chi-square and correlation.



-	Statistics	Reliability Statistics
Relia	oility	Assurance
Cronbach's		Cronbach's
Alpha	N of Items	Alpha N of Items
.906	6	.885 10
Reliability	Statistics	Reliability Statistics
Tang		Empathy
Cronbach's		Cronbach's
Alpha	N of Items	Alpha N of Items
.984	4	.734 8
D 11 1 11	Statistics	
Reliability		
Reliability	iveness	
-	iveness	
Respons	N of Items	

As presented in the table below, the reliability scores for all sections are above the recommended Cronbach's alpha. The Cronbach's alpha indicates that there is consistency in the scores of the sections and therefore acceptable in this study.

# 4.5. SOCIO-DEMOGRAPHIC DATA

This section presents summaries of the socio-demographic data of respondents in this study.

# 4.5.1 Gender of the Respondents

Table 4.2 shows that out of 240 respondents, 128 (54.4%) were females and 112 (45.6%) were males.

# **Table 4.2: Responses on Gender**

Gender Status	Count	%
Male	112	45.6%
Female	128	54.4%
	240	100%

The findings indicate that data was collected from a sample that had an adequate representation of males and females.

# 4.5.2 Age of the Respondents

The findings indicate that 51.4% of the respondents were older than 31 years and those less than 30 years old accounted for 48.6%.

## Table 4.3: Responses on Age

Age	Count	0/0
21-30	114	48.6%
31-40	76	32.8%
41-50	50	18.6%
	240	100%

The findings show that the sample for the study compromised older people than young people because the total percentage of respondents aged between 31 and above was more than half. Therefore, data was collected from people who may have their own homes and with a better experience of service quality delivered by Impendle Local Municipality. The study also indicates that young people visit Impendle Local Municipality offices more than any given group in the sample. This may be attributed to the finding that the majority of people at Impendle Local Municipality are young people heading their own households (Statistics South Africa, 2016).

### 4.5.3 Marital Status

The findings show that the majority of the respondents reported being married 138 (58.6%) while 102 (41.4%) reported being single. This finding does not come as a surprise because people who are married may have families and therefore more concerned about service quality delivery, as a lack of it would disrupt their family life more than those that are single.

Marital Status	Number of Respondents	% of Respondents
Single	102	41.4
Married	138	58.6
	240	100%

## Table 4.4: Marital Status

The finding that the majority of the respondents (58.6%) reported being married is in agreement with Statistics South Africa (2016) that found that rapid urbanisation and increase in families means more people are in need of service quality delivery in big cities such as Pietermaritzburg.

## 4.5.4 Frequency of visiting Impendle Local Municipality offices

The results indicate that 45.8% of the respondents visit Impendle Local Municipality offices two to three times a week, 40.3% visit once a week, 11.7% visit less than once a week, and 2.2% visit five times a week.

Times	Count	%
Barely once a week	28	11.7%
Once a week	94	40.3%
2-3 times a week	110	45.8%
4-5 times a week	8	2.2%
	240	100%

# Table 4.5: Frequency of visiting Impendle Local Municipality offices

The findings reported above did not come as a surprise because Impendle Local Municipality is one of the local municipalities in UMgungundlovu District of KwaZulu-Natal experiencing an enormous rapid urbanisation that is putting pressure on service delivery. The finding is supported by Malabie (2009) who argues that 10 years ago, local municipalities in South Africa had less than half of the current service quality delivery complaints reported. The situation of rapid urbanisation is caused by a number of factors including internal and external migration into South African towns and cities (Roberts-Lombard and Du Plessis, 2012). Therefore, it is logical to argue that the high frequency of visiting the Municipality shows that people have many service delivery issues, and these issues cannot be resolved remotely.

# 4.6 EXPECTATIONS OF SERVICE QUALITY AT THE IMPENDLE LOCAL MUNICIPALITY

The study set out to understand Impendle Local Municipality customers' expectations of service quality delivery.

# 4.6.1 Reliability of Service Quality

## Table 4.6: Reliability

Items	SD (%)	D (%)	N (%)	A (%)	SA (%)	Total (%)
Responds as promised	0	0	0	7.1	92.9	100
Service specification followed	0	0	0	10.5	89.5	100
Accurate statements	0	0	0.4	16.3	83.3	100
Municipality reports to be accurate	0	0	0.4	13.8	85.8	100
Service to be carried out correctly the first time	0	0	0	13	87	100
Consistently good service	0	0	0	10.9	89.1	100

Six (6) questions were used to study assurance of service quality at the Impendle Local Municipality. The study found that 92.9% of the respondents strongly agreed while 7.1% agreed achieving 100% response rate to the statement that responses should happen when promised (p<0.001) and that specific service requested should be provided (10.5%) and (89.5%) (p<0.001) respectively. Table 4.6 above shows that the same pattern of responses to the other statements reliability of service quality expected by citizens. The finding is supported by Tolpa (2012) who argues that customers expect service quality delivery that is accurate and dependable. The finding indicates that respondents are largely concerned about the outcome of the service quality delivery and hence have higher service quality delivery expectations. Furthermore, this finding corroborates with that of Zeithaml, Bitner and Gremler (2009) who reported reliability as critical element of service quality delivery because the dimension is concerned about meeting customers' expectations than empathy, assurance, respondents and tangibility that are concerned with the process of providing service quality important in surpassing customers' expectations.

# Table 4.7: Assurance

Items	SD (%)	D (%)	N (%)	A (%)	SA (%)	Tota l (%)
"Staff to provide service without fumbling"	0	0	0	12.1	87. 9	100
"Staff to be courteous"	0	0	0.8	19.3	79. 9	100
"The materials provided to be appropriate"	0	0	0	12.6	87. 4	100
The materials provided to be up to date	0	0	0	12.1	87. 9	100
"Staff to have the knowledge to use technology quickly"	0	0	0	21.3	78. 7	100
"Staff to have the knowledge to use technology skilfully"	0	0	0	17.6	82. 4	100
"Staff to have a good reputation"	0	0	0	18.8	81. 2	100
"The responses given by staff to be accurate"	0	0	0	13.8	86. 2	100
"The responses given by staff to be consistent"	0	0	0	11.3	88. 7	100
"The materials used to be easily understood"	0	0	0	11.7	88. 3	100

Ten (10) questions helped to study the assurance of service quality at the Impendle Local Municipality. The study found that 12.1% and 87.9% agreed and strongly therefore achieving 100% response rate to the statement that service should be delivered without fumbling (p<0.001), the study found that 10.5% agreed and 89.5% strongly agreed to the statement that materials used by the municipality should be appropriate (p<0.001). Table 4.7 above shows that the same pattern of data was found for the other statements on the expectations of the assurance of service quality. The finding resonates well with Jones and Taylor (2012)'s study that found that

customers expected service to be delivered by experts. Overall, the findings indicate that assurance of service quality is one of the key factors that influence citizens' service quality satisfaction at Impendle Local Municipality.

## 4.6.3 Tangibility of Service Quality

### **Table 4.8: Tangibility**

Items	SD	D	Ν	Α	SA	Total
Physical items to be appropriate	0	0	0	5.4	94.6	100
Modern technology is used	0	0	0	8.4	91.6	100
Neat facilities	0	0	0	8.4	91.6	100
Presentable staff	0	0	0.4	4.6	95	

The study used four (4) statements to assess the tangibility of service quality at the Impendle Local Municipality. The findings show that 5.4% of the respondents agree and 94.6% strongly agreed, therefore, achieving 100% response rate to view that physical facilities need to be customer appropriate (p<0.001). The study also found that 8.4% agreed and 91.6% strongly agreed with the view that technology used at the municipality should look modern (p<0.001). Table 4.8 above shows that the same pattern of data was found for the other statements on the expectations of the tangibility of service quality. The finding indicates that respondents are largely concerned about the appearance of the equipment used in service quality delivery. Though scholars (Egan, 2010; Palmer, 2011; Leonard and Sasser, 2012) argue that tangibility is the least important dimension of service quality delivery, customers the Municipality want attractive equipment.

# 4.6.4 Empathy of Service Quality

# Table 4.9: Empathy

Item	SD	D	Ν	Α	SA	Total
Staff to know citizens' specific objectives	0	0	0	4.6	95.4	100
Consistent service levels	0	0	0	9.2	90.8	100
Costs afford	0	0	0.4	12. 1	87.4	100
Polite service providers	0	0	0.8	15. 9	83.3	100
Respect for customers	0	0	1.3	16. 3	82.4	100
Considerate staff	0	0	2.5	17. 6	79.9	100
Staff to outline options of services	0	0	0	10	90	100
No jargons used	0	0	0	12. 1	87.9	100

Eight (8) statements helped to ascertain the empathy of service quality at the Impendle Local Municipality. The data (see table 4.9) above shows that 4.5% agreed and 95.6% strongly agreed to the statement that staff at the municipality should be capable of determining the particular objectives of the citizens in the municipality (p < 0.001). This pattern of responses is reflected in other statements studied. The findings can be interpreted to mean that Impendle Local Municipality customers expect caring and personalised attention service quality delivery. Tolpa (2011) in agreement argues that organisations could meet customers' needs for service quality if they provide customers with individual attention and make an effort to understand customer' specific needs.

## 4.6.5 Responsiveness of Service Quality

**Table 4.10: Responsiveness** 

Item	SD	D	Ν	Α	SA	Total
Quickly way of solving issues	0	0	0.4	3.8	95.8	100
Staff answering questions	0	0	0.4	10.9	88.7	100
Knowledgeable staff	0	0	0	10	90	100
Service access points easy to find	0	0.4	0.4	12.1	87	100
completing in time	0	0	0	7.1	92.9	100

Five (5) questions were used to study the responsiveness of service quality at the Impendle Local Municipality as shown in Table 4.10 The findings show that 7.1% agreed and 92.9% strongly agreed achieving 100% with the statement that specific times for winding up work should be stated. In addition, the study found that 10% agreed and 90% strongly agreed to the statement that staff at the municipality should be knowledgeable (p<0.001), and a similar pattern of findings are presented in the table above. The finding implies that customers at the Impendle Local Municipality want service providers whose response is quick, prompt and instant. Carman (2010) added his voice by stating that responsiveness in service quality delivery accounts for one-fifth of customers' service quality delivery assessment (see also Beytell, 2010).

# 4.7 EXPERIENCES OF SERVICE QUALITY AT THE IMPENDLE LOCAL MUNICIPALITY

The research objective was to ascertain customers' experience of service quality delivered by Impendle Local Municipality.

## 4.7.1 Reliability of Service Quality

## Table 4.11: Reliability

Item	SD	D	Ν	Α	SA	Total
Responses happen as promised	41.4	57.7	0	0.9	0	100
Specifications are followed	40.2	59	0	0.4	0.4	100
Municipality statements are accurate	32.6	61.5	4.6	1.3	0	100
Municipality reports are accurate	31.8	62.3	5	0.9	0	100
Service carried out correctly at the first time	34.3	64.5	0.4	0.4	0.4	100
There are consistently good level of service	32.2	66.2	0.8	0.8	0	100

Six statements were used to investigate citizens' experience of the reliability of service quality. The number of respondents who disagree or strongly disagree with the statements employed to assess reliability was high. For example, the data shows that the majority of the respondents disagreed to the statement that responses happen at the time promised (99.1%); p < 0.001; exact requests are taken into account (99.2%); p < 0.001). The same pattern of findings is reported on the remaining statements on the citizens' experiences of the reliability of service quality. This is to say that the Municipality is failing to provide service quality delivery promised to customers. This finding is reinforced by Isac and Rusu (2014) who stated that customers want service providers they can count on to provide what they promise their customers. Kumar and Reinartz (2012:2) argue that it is three times more desirable to customers to have reliable service quality than to have employees looking neat or have shiny and new equipment.

## 4.7.2 Assurance Service Quality

## Table 4.12: Assurance

Items	SD	D	Ν	Α	SA	Total
Service without fumbling	32.2	65.3	1.7	0.4	0.4	100
Courteous	21.3	61.5	10.9	6.3	0	100
Appropriate material	19.2	60.7	1.7	18	0.4	100
Use technology fast	17.2	61.9	12.6	8.3	0	100
Use technology skilfully	15.9	63.6	10	10.5	0	100
Municipality have a good reputation	16.3	67.8	6.7	9.2	0	100

Accurate responses	20.5	74.9	2.9	1.3	0.4	100
Consistent responses	27.6	70.3	1.3	0.8	0	100
Easily understand materials used	18	74.4	3.8	3.8	0	100

Nine questions were used to investigate citizens' experience of the assurance of service quality delivered. The data show a common pattern where the majority of the respondents disagree or strongly disagree with the statements employed to explore the experience of the assurance of the service quality provided. The study found that 97.9%; p < 0.001 disagreed that the service is consistent, 92.4%; p < 0.001 that materials used at the municipality are easy to understand, 95.4%; p < 0.001 that responses from staff are accurate. The remaining six statements (see Table 4.12) shows a similar trend. In other words, the findings show that customers' experiences of the assurance of the service quality delivered do not convey trust, instil confidence, and make customers feel that employees are courteous and knowledgeable. This finding is supported by Beytell (2010)'s views that when service providers fail to exhibit knowledge and courtesy they undermine their own ability to inspire confidence and trust in customers.

### 4.7.3 Tangibility of Service Quality

#### Table 4.13: Tangibility

Items	SD	D	Ν	Α	SA	Total
Suitable facilities	2.5	50.2	4.2	37.2	5.9	100
Modern technology	2.5	51	5.4	30.5	10.5	100
Neat facilities	3.8	49.8	7.1	32.2	7.1	100
Neat/presentable staff	2.5	51.5	5.4	33.5	7.1	100

The study used four questions to assess the experience of the tangibility of service quality. There was no significant difference on statements on the tangibility of the service at Impendle Local Municipality. The study found that 52.7% disagreed while 43.1% agreed to the same statement on the experiences of the assurance of service quality. The study shows that 52.6% disagreed and 41% disagreed to the statement that technology at the municipality appears modern respectively. A similar pattern on findings is reported in Table 4.13 on statements on the experiences of the tangibility of service quality. Therefore, the staff at Impendle Local Municipality seem to be making an effort to look attractive but failing in other aspects of service quality delivery that as well influence citizens' experience of the tangibility of the service quality delivery. In support of

the findings, Hsu (2016) argues that for customers to have high tangible service quality delivery there is a need for service providers to focus on communication materials, physical facilities, equipment and personnel. The view above is also reinforced by Beytell (2010) who said that the form of physical facilities, employees, communication assets, and tools are among the issues that customers expect from the service providers that lead to assessing service as of expected quality.

## **4.7.4 Empathy Service Quality**

### **Table 4.14: Empathy**

Items	SD	D	Ν	Α	SA	Tot al
Staff determine specific objectives	34.3	63.2	0.8	1.7	0	100
There is consistent service	33.5	65.3	0.4	0.8	0	100
Cost is affordable	25.9	72.4	1.3	0.4	0	100
"Staff are polite"	8.8	62.8	12.6	15.8	0	100
"Staff show respect"	8.4	66.5	15.9	8.8	0.4	100
"Staff are considerate"	9.6	68.2	13.4	8.4	0.4	100
Staff are clear in their explanations	21.8	72.8	3.3	1.7	0.4	100
No jargon used	15.1	77	5	2.9	0	100

Eight questions were used to assess the experience of empathy. The data presented shows that the majority of the respondents disagree or strongly disagree with all statements used to assess empathy. The study for example, found that 94.6%; p < 0.001 of the respondents disagreed to the statement that staff are able to clearly explain the various options of service available. 92.1%; p < 0.001 disagreed that staff avoid using technical jargon when speaking, and 98.3%; p < 0.001 disagreed that cost is affordable. Table 4.14 above shows a similar pattern for the other five statements on the experiences of the assurance of service quality. The findings imply that empathy in the service quality delivered is not impressive to customers especially in the area of providing personalised service and being caring to customers. The finding ties well with Kaura and Datta (2012)'s finding that it is possible for customers to feel that their service provider does not care about them that may negatively affect how customers evaluate service delivered to them.

### 4.7.5 Responsiveness of Service Quality

Items	SD	D	Ν	Α	SA	Total
Staff respond quickly	33.5	63.6	1.7	0.8	0.4	100
Willingness to answer questions	28.9	66.1	2.9	1.7	0.4	100
Staff are knowledgeable	36.8	61.6	0.8	0.4	0.4	100
Conveniently access points	29.7	68.6	0.4	0.8	0.4	100
tasks completed on time	32.6	65.8	0.8	0.4	0.4	100

 Table 4.15: Responsiveness

Five questions assessed the experience of the responsiveness of service quality. Majority of the respondents disagree or strongly disagree with all the statements used to study the responsiveness of service quality. The data shows that the majority of the respondents disagreed to the statement that service access points are conveniently located 98.3%; p < 0.001, specific times for completing tasks are given 98.4%; p < 0.001. Table 4.15 above shows that the same pattern of data was found for the other three statements on the experiences of the empathy of service quality. Deducing from the findings presented above, Impendle Local Municipality is making an effort to provide service quality that is responsive. However, there is a need for the municipality to do more in the area of indicating exactly when customers would get the service they need, ensure that customers get prompt service, and employees should be willing to provide service. A study by Beytell (2010) in agreement argued that customers' happiness is critical otherwise an organisation risks losing clients. Therefore, it is important for organisations to be responsive by providing prompt service quality such as addressing customers' inquiries to increase their satisfaction. When customers are provided with responsive service, problems and service issues will decrease (Chan et al., 2014).

# 4.8 GAP ANALYSIS OF EXPERIENCES AND EXPECTATIONS OF CUSTOMERS AT IMPENDLE LOCAL MUNICIPALITY

The study set out to understand the gaps of service quality delivered at Impendle Local Municipality. The largest gap was -3.2 in the reliability of service quality while the least gap was -2.02 in the tangibility of service quality as shown in the table below.

<b>Table 4.16:</b>	Gap	anal	ysis	of	service	quality
				-		

Variables	Experiences Mean Score	Expectations Mean Score	Gap	SD	SE	t – value
Reliability	1.68	4.88	-3.2	3.55	0.23	13.9373*
Assurance	1.97	4.85	-2.88	6.48	0.42	6.848*
Tangibles	2.92	4.94	-2.02	1.31	0.08	23.8404*
Empathy	1.98	4.86	-2.88	4.9	0.32	9.1196*
Responsiveness	1.73	4.90	-3.17	2.76	0.18	17.8151*

\*p<0.05

#### 4.8.1 Reliability of Service Quality

The scores on expectations of the reliability service quality (M = 4.88, SD = 3.55) were significantly higher than the scores of experience of reliability (M = 1.68, SD = 0.23), t=13.9373\*, p < 0.001. Furthermore, the findings show that the reliability of the service quality was the largest service quality delivery gap score. In short, the Municipality is struggling to deliver service quality promised to customers. In Egan (2010)'s view, it means that the Municipality is not able to carry out services to citizens dependably. The finding is highlighted by Ekinchi (2008) who found that customers want to deal with service providers able to carry out promises of service accurately and dependably. Grönroos (2009) added his voice by saying that customers want to engage in a transaction with service providers whose service upholds the promised service attributes and outcomes.

### 4.8.2 Responsiveness of Service Quality

The findings show that the scores on expectations of reliability (M = 4.90, SD = 2.76) were significantly higher than the scores of experience of reliability (M = 1.73, SD = 0.18), t=17.811\*, p < 0.001. Responsiveness of service quality was the second largest service delivery gap score. The findings imply that employees at Impendle Local Municipality seem not to be willing to provide service promised and are not prompt in their service quality delivery. Malhotra (2007)

said that it is difficult to provide responsive service quality to customers when service delivery employees are failing to be attentive and prompt when responding to customers' questions, requests or complaints. Mokhlis (2012) suggests that to have a responsive service delivery, service providers should customise their services and be flexible to meet customers' needs.

## 4.8.3 Assurance of Service Quality

The findings show that the scores on expectations of reliability (M = 4.85, SD = 6.48) were significantly higher than the scores of experience of reliability (M = 1.97, SD = 0.42), t=6.848\*, p < 0.001 and the third largest score gap of service quality. The findings, therefore, can be understood to mean that the Municipality's service delivery is lacking in terms of courtesy and instilling confidence and trust in customers. A study by Peelen (2005) argues that the assurance of service quality is important especially in municipalities where people tend to be violent in protesting poor service delivery, in addition to being difficult to assess.

#### 4.8.4 Empathy of Service Quality

The findings show that the scores on expectations of reliability (M = 4.86, SD = 4.9) were significantly higher than the scores of experience of reliability (M = 1.98, SD = 0.32), t=9.1196\*, p < 0.001 and the fourth largest score gap of service quality. The findings imply that the Municipality is failing to deliver caring and personalised service quality desired by customers. A study by Sattari (2007) reinforces this finding by stating that it is important for service providers to deliver individualised services as this helps to satisfy customers' desires and needs. Read (2009) also said that empathy should be part of service quality delivery as it plays an important role in enhancing customers' loyalty, confidence and trust.

### 4.8.5 Tangibility of Service Quality

The findings show that the scores on expectations of reliability (M = 4.94, SD = 1.31) were significantly higher than the scores of experience of reliability (M = 2.92, SD = 0.08), t=23.8404\*, p < 0.001 and the fifth largest or smallest score gap of service quality. The finding shows that customers find the equipment at the Municipality to be old therefore there is a need to have modern looking equipment. However, scholars (Egan, 2010; Palmer, 2011; Leonard and Sasser, 2012) argue that tangibility is the least important dimension of service quality delivery.

In spite of this, it is important to ensure that municipalities have attractive equipment because good appearances have an influence on customers' experience and the opposite is also true as depicted in the gap above.

In summary, the findings show that there is as a statistically significant difference between the mean scores of expectations and experiences of municipal services. The study ascertains that service provided by the Impendle Local Municipality does not met the desires of the customers as shown in the table below.

Variables	<b>Experiences Mean Scores</b>	<b>Expectations Mean Scores</b>	Gap
Reliability	1.68	4.88	-3.2
Assurance	1.97	4.85	-2.88
Tangibles	2.92	4.94	-2.02
Empathy	1.98	4.86	-2.88
Responsiveness	1.73	4.90	-3.17

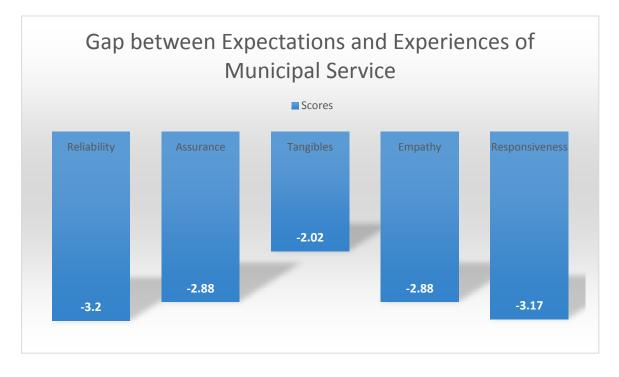
Table 4.17: Gap summary analysis of service quality

In short, the actual service quality provided by the Impendle Local Municipality is falling short of what customers expect. The Impendle Local Municipality needs to take note that customers employ their expectations or desired services as reference points against which they judge the Impendle Local Municipality service quality. In addition, the findings indicate that customers and the Impendle Local Municipality have different expectations for service performance, this explains why service quality provided fails to meet customers' expectations.

The Impendle Local Municipality, therefore, has a challenge of putting in place measures to continuously and accurately measure and understand customers' expectations to have a competitive advantage. The Impendle Local Municipality's inability to understand the service quality expected by customers may trigger protests, and the municipality may lose credibility. Zeithaml, Bitner and Gremler (2009) argue that when service providers' fail to meet customers desires it means that the organisation is failing in its mandate and may force customers to seek the same service somewhere else.

The findings show that the reliability of service quality exhibits the largest gap score and the tangibility of service quality the smallest gap score as demonstrated in the figure below.





The findings imply that the poorest service is in terms of the Municipality's lack of ability to perform the promised service dependably while doing well in terms of the appearance of equipment, appearance of employees and physical facilities.

## **4.9 CHAPTER SUMMARY**

The chapter presented and discussed the findings. Section one outlined the research process, section two presented the research objectives, section three key five findings on the expectation of the service quality on reliability, responsiveness, assurance, empathy, reliability and tangibility. Section four presents the key five findings on the experiences of the service quality. Section five deals with findings on the gap score of service quality. The smallest and largest service quality gap score is highlighted. The next chapter concludes the study based on its results in relation to the research objectives and makes recommendations.

#### **CHAPTER FIVE**

#### CONCLUSIONS AND RECOMMENDATIONS

## **5.1 INTRODUCTION**

The chapter presents the conclusions and recommendations generated from the findings. The conclusions and recommendations are emanating from the key findings on the empathy, tangibility, responsiveness, empathy, assurance, and reliability of service quality delivered by Impendle Local Municipality. A chapter summary winds up the chapter.

# 5.2 CONCLUSIONS AND RECOMMENDATIONS BASED ON THE RESEARCH OBJECTIVES

The section presents conclusions and recommendations based on the key findings.

## 5.2.1 Customers' Expectations of Service Quality

#### 5.2.1.1 Reliability

The study found that customers at the Impendle Local Municipality had very high expectations of the reliability of service quality. The findings indicate that 7.1% agreed and 92.9% strongly agreed with the statement that responses should happen when promised (p<0.001) therefore achieving 100% response rates, and the same pattern of findings was observed for other statements. It is therefore sensible to conclude that customers at the Impendle Local Municipality expect high service quality delivery. Zeithaml, Bitner and Gremler (2009) argue that reliability is the most valued dimension of service quality delivery because the dimension is concerned about meeting customers' expectations.

### 5.2.1.2 Assurance

The assurance of service quality at the Impendle Local Municipality achieved 100% rate response for both respondents who agreed (12.1%) and strongly agreed (87.9%) with the statement that staff should provide service without fumbling (p<0.001), and the same pattern of findings was found for the other statements on the expectations of the assurance of service quality. The finding, therefore, suggests that customers at the Impendle Local Municipality expect high service quality to be delivered by experts. Carman (2010), in support of the findings, explained that service quality is incomplete if service providers do not exhibit knowledge and courtesy towards customers and fail to convey confidence and trust.

## 5.2.1.3 Tangibility

The study found very high expectations of the tangibility of service quality at the Impendle Local Municipality. For example, 5.4% of the respondents agreed, and 94.6% strongly agreed with the statement that physical facilities should be suitable (p<0.001) achieving 100% response rate, 8.4% agreed, and 91.6% strongly agreed with the statement that technology should look modern (p<0.001), and a similar trend of findings was found for the other statements. It is therefore rational to conclude that customers at the Impendle Local Municipality expect to be provided service using appealing physical facilities, equipment, personnel and communication materials.

## 5.2.1.4 Empathy

The findings show that customers at the Impendle Local Municipality have very high expectations of the empathy of service quality. For example, 4.5% agreed and 95.6% strongly agreed to the statement that staff should be able to determine customers' specific objectives (p < 0.001) and the same trend was observed for the other findings on empathy. The conclusion can, therefore, be drawn that customers at the Impendle Local Municipality have very high expectations of the empathy of service quality. Tolpa (2011) in agreement argues that customers want service providers who are caring, and able to provide personalised attention to them.

#### **5.2.1.5 Responsiveness**

The study found that 100% response rate for both respondents who agreed (7.1%) and strongly agreed (92.9%) with the statement that specific times for completing tasks should be given, 10% agreed and 90% strongly agreed with the statement that staff should be able knowledgeable(p<0.001). The similar trend was observed with regards to other dimensions of the expected responsiveness of service quality. The findings imply that the Impendle Local Municipality customers have high hopes of how quick, prompt and instant the service quality at the Municipality should be. In agreement to the findings above, Carman (2010) said that

customers desire to transact with service providers that are willing to assist them and delivery to them prompt service (see also Beytell, 2010).

#### 5.2.2 Experiences of Service Quality at the Impendle Local Municipality

The research objective was to ascertain customers' experience of service quality delivered by Impendle Local Municipality.

## 5.2.2.1 Reliability

Findings indicate that the majority of the respondents disagree or strongly disagree with all statements used to assess reliability. This can be seen in the findings that the majority of the respondents disagreed to the statement that responses happen at the time promised (99.1%); p < 0.001; disagreed to the statement that specifications of service quality are followed (99.2%); p < 0.001, and the rest of the statements. The conclusion to these findings is that the Municipality is failing to provide service quality delivery promised to their customers. This finding is supported by Isac and Rusu (2014), who stated that customers' service quality desires are not met when a firm fails to perform the promised service dependably and accurately.

#### 5.2.2.2 Assurance

The study found customers' experience of the assurance of service quality provided to be low. For example, the majority of the respondents disagree or strongly disagree with all statements used to assess assurance such as responses given by staff are consistent 97.9%; p < 0.001, materials used are easy to understand 92.4%; p < 0.001, and the same trend was observed for other items. The findings imply that the Municipality is failing to meet customers' desired service quality on assurance. In other words, the Municipality is failing to convey trust, instil confidence, and make customers feel that staff are knowledgeable and courteous. In agreement, Beytell (2010) explained that when firms fail to exhibit knowledge and courtesy and fail to convey trust and confidence in their services, it means that they are failing in their service quality.

## 5.2.2.3 Tangibility

The findings show that the tangibility of service quality at Impendle Local Municipality is swinging from being positive and negative. For example, findings show that 52.7% disagreed to the statement that facilities are suitable, 43.1% agreed to the same statement, and 3.2% were

neutral. The same pattern of findings was observed for the other statements on the experiences of the tangibility of service quality. The conclusion that can be drawn from the findings is that that the Impendle Local Municipality is trying to have appealing communication materials, personnel, equipment, and physical facilities.

## 5.2.2.4 Empathy

The findings show low experiences of the empathy of service quality because the majority of the respondents disagree or strongly disagree with all statements used to assess empathy. The majority of the respondents disagreed to the statement that staff are able to clearly explain to the various options of service available 94.6%; p < 0.001, and the same pattern of findings was found for the other statements. The logical conclusion to this finding is that empathy in the service quality delivered is very low. Kaura and Datta (2012) argue that when the service provided does not make customers feel cared for it negatively affect how customers assess service delivered to them.

## **5.2.2.5 Responsiveness**

The study found very low experience of the responsiveness of service quality. Findings show that the majority of the respondents disagree or strongly disagree with the statement that service access points are conveniently located 98.3%; p < 0.001, specific times for completing tasks are given 98.4%; p < 0.001, and other statements. This means that staff at the Impendle Local Municipality are not able to provide prompt service and help customers as desired by customers. In agreement, Chan *et al.* (2014) argued that when customers get low responsive service quality, it means that they are not getting the service quality they desire.

# **5.2.3 Gap Analysis of Experiences and Expectations of Customers at Impendle Local** Municipality

## 5.2.3.1 Tangibility

The findings indicate that the best service quality delivery dimension to customers at Impendle Local Municipality was with regard to tangibility. The mean gap score was the smallest at -2.02 among the service quality dimensions. It is, therefore, logical to conclude that the Impendle Local Municipality has good appearing physical facilities. In support of the findings, Grönroos (2009)

argued that when customers' expectations of the tangibility of service quality delivery are met, it is an indication that the service providers' physical representation of the service meets the aspirations of the customers. This is because customers use tangibles to evaluate quality service delivery and the opposite is true. There is a need for the management at Impendle Local Municipality to channel their resources to improving their equipment and put in place measures to ensure that facilities are well maintained and become visually appealing to customers.

## 5.2.3.2 Empathy

The study found a mean gap score of -2.88 in relation to the empathy of the service quality delivery. The findings indicate that the empathy gap score was the second smallest gap score among the service quality dimensions. The implication of the finding is that the municipality is not able to deliver individualised attention and care that customers expect. There is a need for the Municipality to have the best interest of their customers at heart and the ability of employees to understand customers' particular needs. Based on the findings, it is logical to recommend to the Municipality to invest resources to train employees in matters of empathy service quality delivery. The management at Impendle Local Municipality should promote a culture of empathy in service quality delivery as this is one of the sure ways of improving the quality of care and personalised attention in service quality delivery.

#### 5.2.3.3 Assurance

The assurance of the service quality delivery at Impendle Local Municipality is reported as the second best service quality dimension with a mean gap score of -2.88. Even then, findings indicate that the Municipality's service quality delivery is below customers' expectations especially in the area of employees exhibiting knowledge, courtesy, and the quality of inspiring confidence and trust in customers. It is recommended that the management at Impendle Local Municipality should provide training and information to employees as a way of enhancing employees' skills to effectively and efficiently deal with customers' requests and problems. The management should ensure that employees-job-fit so that employees with appropriate knowledge and skills carry out roles and responsibilities that are strategic to service quality delivery.

#### 5.2.3.4 Responsiveness

The dimension of the responsiveness of the service quality delivered to customers at Impendle Local Municipality was reported to be the second worst service dimension with a mean gap score of -3.17. The findings indicate that employees at the Municipality fail to deliver service quality that is prompt and is not willing to help customers as expected by their customers. In agreement, Kaura and Datta (2012) stated that responsive service quality delivery is difficult to achieve if service providers fail to provide instant service and are not willing to serve customers as expected. It is recommended that the management at Impendle Local Municipality should address the issue of the responsiveness of the service quality delivery by putting in place measures to make the systems used in service quality delivery faster than they are now. This can help to reduce the backlog and time taken to respond to customers' requests or problems.

### 5.2.3.5 Reliability

The findings indicate that the reliability of service quality delivery at Impendle Local Municipality to be the worst service quality delivery among all the five dimensions of service quality delivery with a mean gap score of -3.2. The implication of the finding is that the Municipality is failing to meet customers' expectations, such as upholding the core attributes of service quality delivery and keeping promises made to customers. The issue of employees carrying out promises as promised and at the promised time had the highest gap score. It is recommended that the management at Impendle Local Municipality should put in place measures to enhance the existing communication systems and channels employees and customers use to help employees keep their promises to customers.

## **5.3 RECOMMENDATIONS FOR FUTURE RESEARCH**

- There is a need to conduct research using qualitative research methodology to delve deeper into the service quality delivery at Impendle Local Municipality.
- Further research is needed on the influence of socio-demographics on the expectations and experiences of service quality in the municipalities.

- The RATER model should be used to assess service quality delivery as an important contribution to service quality delivery in other municipalities.
- Based on the findings, it is recommended that a comparative study of all municipalities in Umgungundlovu District Municipality be conducted to determine the differences in the status of service quality from different topographical sites.
- Researchers should replicate this study at different levels of governance to have an understanding of service quality delivery.

# **5.4 CHAPTER SUMMARY**

The chapter presented conclusions and recommendations based on the findings in this research project. The conclusions and recommendations are based on the responsiveness, assurance, tangibility, empathy, and reliability of service quality delivered by Impendle Local Municipality. This chapter summary closes this chapter.

#### **REFERENCE LIST**

- AGARWAL, A. and KUMAR, G. (2016) Identifying the need for developing a new Service Quality Model in today's scenario: a review of Service Quality Models. *Arabian Journal* of Business Management Review, 6(2), pp. 193-210.
- AGARWAL, J., MALHOTRA, N.K. and BOLTON, R. (2010) A cross-national and crosscultural approach to global market segmentation: an application using customers' perceived service quality. *Journal of International Marketing*, 18(3), pp.18-40.
- AKDERE, M., Top, M. and Tekingunduz, S. (2018). Examining patient perception and service quality in Turkish Hospitals: The SERVEPERF model, *Total Quality Management and Business Excellence*.
- ANANTH, A., RAMESH, R. and PRABAHARAN, B. (2011) Service quality GAP analysis in private sector banks: a customer perspective. *Internationally Indexed Journal*, 11(1), pp. 245-252.
- ANDERSON, K. and KERR, C. (2002) Customer relationship management. New York: McGraw-Hill.
- ANDREWS, R. AND VAN DE WALLE, S. (2013). New Public Management and Citizens' Perceptions of Local Service Efficiency, Responsiveness, Equity, Effectiveness. *Public Management Review*, 15, (5): 762 – 783.
- AWARA, N. F. and AMAECHI, A. J. (2014) The relationship between customer satisfaction and loyalty: a study of selected eateries in Calabar, Cross River State. *Interdisciplinary Journal* of Contemporary Research in Business, 5(9), pp. 110-125.
- BADRI, M., AL KHAILI, M. AND MANSOORI, R.L. (2015). Quality of Service, Expectations, Satisfaction and Trust in Public Institutions: The Abu Dhabi Citizen Satisfaction Survey. *Asian Journal of Political Science*, 23 (3): 420 - 447.
- BAE, O. (2012) Relationship marketing and customer loyalty. *Marketing Intelligence and Planning*, 25(1), pp. 98-106.
- BARAN, R.J., GALKA, R.J. and STRUNK, D.P. (2008) *Principles of CRM*. Mason. USA: Thomson South-Western.
- BARNES, J.G. (2006) Build your customer strategy: a guide to creating profitable customer relationships. Hoboken: Wiley.
- BASSETT, C. (2016). An Alternative to Democratic Exclusion? The Case for Participatory Local Budgeting in South Africa. *Journal of Contemporary African Studies*, 34 (2): 282 299.
- BATES, K., BATES, H. and JOHNSTON, R. (2003) Linking service to profit: the business case for service excellence. *International Journal of Service Industry Management*, 14(2):173-183.
- BERNDT, A. and TAIT, M. (eds) (2012) *Relationship marketing and CRM*. 2<sup>nd</sup> ed. Lansdowne: Juta.
- BEUKES, J. (2015) Customer service expectations from South African alcoholic beverage suppliers in urban and rural areas. Unpublished Thesis (PhD), North-West University.
- BEYTELL, A. (2014) Fieldwork education in health contexts: experiences of fourth-year BSW students. *Social Work*, 50(2), pp.170-192.
- BEYTELL. A. (2010) Customer expectations and satisfaction with fitness facilities in the North West Province. Unpublished Dissertation (MA), North-West University.
- BLIGH, P. and TURK, D. (2004) *CRM unplugged: realising CRM's strategic value*. Hoboken: Wiley.
- BOSHOFF, C. and GRAY, B. (2004) The relationships between service quality, customer satisfaction and buying intentions in the private hospital industry. *South African Journal of Business Management*, 35 (4), pp. 27–37.

- BOTES, J.A. (2008) Customer loyalty and employee enthusiasm: an eclectic paradigm for strategic sales improvement at MB Silicon Systems. Unpublished Dissertation (MA), Milpark Business School.
- BRADY, M. K., CRONIN, J. J. and BRAND, R. R. (2002) Performance-only measurement of service quality: a replication and extension. *Journal of Business Research*, 55(1), pp. 17-31.
- BRADY, M.K. and CRONIN, J.J. (2001) Some new thoughts on conceptualizing perceived service quality: a hierarchical approach. In JAIN, P. and AGGARWAL, V. (2015) Service quality models: a review. *Journal of Management Research*, 7(2)10, pp.125-136.
- BRANNEN, J. P. (2009) Mixed methods for novice researchers: reflections and themes. *International Journal of Multiple Research Approaches*, 3: pp. 8–12.
- BRINK, A. and BERNDT, A. (2004) CRM and customer service. Lansdowne: Juta.
- BRODERICK, A.J. and VACHIRAPORNPUK, S. (2002) Service quality in internet banking: the importance of customer role. *Marketing Intelligence and Planning*, 20(6), pp. 327-35.
- BRUNER, G.C. and HENSEL, P.J. (2005) Marketing scales handbook: a compilation of multiitem measures. Chicago: American Marketing Association.
- BRYMAN, A. (2007) Barriers to integrating quantitative and qualitative research, *Journal of Mixed Methods Research*, 1: pp. 8–22.
- BRYMAN, A. (2012) Social research methods. 4th ed. Oxford: Oxford University Press.

BUTTLE, F. (2004) CRM, concepts and tools. Burlington: Elsevier Butterworth-Heinemann.

BUTTLE, F. (2006) CRM: concepts and technologies. 1st ed. London: Butterworth-Heinemann.

BUTTLE, F. (2006) Insurers can unlock value via CRM. National Underwriter / Property and Casualty Risk and Benefits Management, 106(20), pp. 27-28.

BUTTLE, F. (2009) CRM: concepts and technologies. 2<sup>nd</sup> ed. London: Butterworth-Heinemann.

- CADOTTE, E.R. and TURGEON, N. (1988) Key factors in guest satisfaction. In PIZAM, A., SHAPOVAL, V. AND ELLIS, T. (2016) Customer satisfaction and its measurement in hospitality enterprises: a revisit and update. *International Journal of Contemporary Hospitality Management*, 28(1), pp. 2-35.
- CARMAN, J.M. (2010) Customer perceptions of service quality: an assessment of SERVQUAL dimensions. *Journal of Retailing*, 66(1), pp. 33-55.
- CHAN, L.K., HUI, Y.V., LO, H.P., TSE, S.K., TSO, G.K.F. and WU, M.L. (2003) Customer satisfaction index: new practice and findings. *European Journal of Marketing*, 37(5/6), pp. 872-909.
- CHANIOTAKIS, I.E. and LYMPEROPOULOS, C. (2009) Service quality effect on satisfaction and word of mouth in the health care industry. *Managing Service Quality*, 19(2), pp. 229-242.
- CHEN, P. and HU, H. (2013) The mediating role of relational benefit between service quality and customer loyalty in airline industry. *Total Quality Management*, 24(9/10), pp. 1084-1095.
- CHEN, S. (2012) The customer satisfaction-loyalty relation in an interactive e-service setting: the mediators. *Journal of Retailing and Customer Services*, 19(2), pp. 202-210.
- CHERUIYOT, K., WRAY, C. AND KATUMBA, S. (2015). Spatial statistics analysis of dissatisfaction with the performance of local government in Gauteng City Region, South Africa. South African Journal of Geomatics, 4, (3): 224 239.
- CHRISTOPHER, M., PAYNE, A. and BALLANTYNE, D. (2002) *Relationship marketing: creating stakeholder value*. Oxford: Butterworth-Heinemann.

- CHUN HOU, L., (2015). Factors Affect the Customer Loyalty Towards Business Event: Book Fair Industry. Universiti Sains Malaysia.
- CHURCHILL, G.A. and BROWN, T.D. (2004) *Basic marketing research*. Mason: Thomson South-Western. Citizen satisfaction survey. *Public Administration Journal*, 85(1), pp. 7-23.
- CIRAULO, R.M. and AUMAN, K.S. (2002) Insurers can unlock value via CRM. National Underwriter / Property and Casualty Risk and Benefits Management, 106(20), pp. 27-28.
- CORNAH, R. and REEDER, J. (2013) *The law of general average and the York-Antwerp Rules*.14<sup>th</sup> ed. CITY???: Sweet and Maxwell Ltd.
- COYLE, J.J., BARDI, E.J. and LANGLEY, C.J. (2003) *The management of business logistics a supply chain perspective*. 7<sup>th</sup> ed. Mason: South-Western Thomson Learning.
- CRESWELL, J.W. (2013) *Qualitative inquiry and research design: choosing among five approaches,* Thousand Oaks, CA: Sage Publications, Ltd.
- CRESWELL, J.W. (2014) Research design: qualitative, quantitative and mixed methods approaches. 4<sup>th</sup> ed. London: Sage Publications.
- CRESWELL, J.W. and PLANO CLARK, V.L. (2009) *Designing and conducting mixed methods research*. California: Thousand Oaks, Sage.
- CRONIN J.J. and TAYLOR, S.A. (1992) Measuring service quality: a re-examination and extension. In ADIL, M., MOHAMMAD AL GHASWYNEH, O.F. and ALBKOUR, A.M. (2013) SERVQUAL and SERVPERF: a review of measures in services marketing research. *Global Journal of Management and Business*, 13(6), pp. 47-60.
- DABHOLKAR, P.A., SHEPHERD, C.D. and THORPE, D.I. (2000) A comprehensive framework for service quality: an investigation of critical conceptual and measurement issues through a longitudinal study. In AGARWAL, A. and KUMAR, G. (2016) Identify the need for developing a New Service Quality Model in today's scenario: a review of Service Quality Models. *Arabian Journal of Business Management Review*, 6(2), pp. 193-210.
- DAGGER, T.S., SWEENEY, J.C. and JOHNSON, L.W. (2007) A hierarchical model of health service quality: scale development and investigation of integrated model. *Journal of Service Research*, 10(2), pp. 123-142.
- DAVIS, K. (2009) *Examining levels of acculturation on Mexican Americans' service expectations and perceptions in dental offices*. Unpublished Thesis (PhD), the Northcentral University.
- DE JAGER, J. and DU PLOOY, T. (2007) Measuring tangibility and assurance as determinants of service quality for public health care in South Africa. *Acta Commercii*, 2(7), pp. 96-111.
- DE MATOS, C.A., VIEIRA, V.A. and VEIGA, R.T. (2012) Behavioural responses to service encounters involving failure and recovery: the influence of contextual factors. *The Service Industries Journal*, 32(14), pp. 2203-2217.
- DE STRICKER, U. (2006) *The customer is always right: building and teaching client relationship tools.* Available from http://www.sirsidynixinstitute.com/seminar\_page.php?sid=65. Accessed on 14/10/16.
- DE WULF, K., ODEKERKEN-SCHRÖDER, G. and IACOBUCCI, D. (2001) Investments in customer relationships: a cross-country and cross-industry exploration. *Journal of Marketing*, 65(4), pp. 33-50.
- DENZIN, N.K. and LINCOLN, Y.S. (2005) Introduction: the discipline and practice of qualitative research. 2<sup>nd</sup> ed. Thousand Oaks, CA: Sage.
- DIBB, S. and MEADOWS, M. (2004) Relationship marketing and CRM: a financial services case study. *Journal of Strategic Marketing*, 12(2), pp. 111-125.

- DIMITRIADIS, S. and STEVENS, E. (2008) Integrated CRM for service activities: an internal/external gap model. *Managing Service Quality*, 18(5), pp. 496-511.
- Disconfirmation Theory Models: assimilation and asymmetry effects. *Journal of the Association for Information Systems*, 13(2), pp. 88-115.
- DITTMAR, H., LONG, K. and MEEK, R. (2004) Buying on the internet: gender differences in online and conventional buying motivations. *Sex Roles*, 50(5/6), pp. 423-444.
- DONALDSON, B. and O'TOOLE, T. (2007) *Strategic market relationships: from strategy to implementation*. 2<sup>nd</sup> ed. Chichester: Wiley.
- DONLAGIC, S and FAZLIC, S. (2015) Quality assessment in higher education using the SERVQUAL model. *Management*, 20 (1), pp. 39-57.
- DOYLE, C. (2005) Collins internet-linked dictionary of marketing: marketing defined and explained. Bishop Briggs: HarperCollins.
- DU PLESSIS, L. (2010) *CRM and its influence on customer loyalty at Liberty Life in South Africa*. Unpublished Masters Dissertation (MA), the University of Johannesburg.
- DU, R. Y. and KAMAKURA, W. A. (2012). Quantitative Trendspotting. *Journal of Marketing Research*, 5 (2) pp. 514-536.
- DYCHE, J. (2001) The CRM Handbook: a business guide to CRM. London: 1<sup>st</sup> Ed. Boston: Addison-Wesley.
- EDVARDSSON, A. (2005) Guru's View: service quality: beyond cognitive assessment. *Managing Service Quality*, 15(2), pp. 127-131.
- EGAN, J. (2004) *Relationship marketing, exploring relational strategies in marketing.* 2<sup>nd</sup> ed. Essex: Pearson Education Limited.
- EGAN, J. (2011) *Relationship marketing: exploring relational strategies in marketing*. 4<sup>th</sup> ed. Harlow: Prentice-Hall.
- EKINCHI, M. (2008) Service quality, customer satisfaction and behavioural intentions: review of literature and conceptual model development. *International Journal of Academic Research*, 4(3), pp. 11-15.
- EKINCI, Y., DAWES, P.L. and MASSEY, G.R. (2008) An extended model of the antecedents and consequences of customer satisfaction for hospitality services. *European Journal of Marketing*, 42(1/2), pp. 35-68.
- EL SAGHIER, N. AND NATHAN, D. (2013). Service Quality Dimensions and Customers' Satisfactions of Banks in Egypt. Proceedings of 20th International Business Research Conference
- EVANS, K.R., KLEINE, R.E., LANDRY, T.D. and CROSBY, L.A. (2000) How first impressions of a customer impact effectiveness in an initial sale encounter. *Journal of the Academy of Marketing Science*, 28(4), pp. 512-526.
- EVANS, M., O'MALLEY, L. and PATTERSON, M. (2004) *Exploring direct and customer relationship marketing*. 2<sup>nd</sup> ed. London: Thomson.
- EVENSON, R. (2005) Customer service training 101: quick and easy techniques that get great results. New York: AMACOM.
- FORNELL, C. (2010) A national customer satisfaction barometer: the Swedish experience. *Journal of Marketing*, 56 (2), pp. 6-21.
- FROST, F. A. and KUMAR, M. (2000) INTSERVQUAL-an internal adaptation of the GAP model in a large service organisation. *Journal of Services Marketing*, 14 (5), pp. 358-377.
- GACHIRI, J. (2015) CIC expands into Uganda, Malawi with joint ventures. Nairobi: Business Daily Africa.
- GANESAN-LIM, C., RUSSELL-BENNETT, R. and DAGGER, T. (2008) The impact of service contact type and demographic characteristics on service quality perceptions. *Journal of Services Marketing*, 22(7), pp. 550–561.

- GANIYU, R. A., UCHE, I. I. and ELIZABETH, A. O. (2012) Is customer satisfaction an indicator of customer loyalty? *Australian Journal of Business and Management Research*, 2(7), pp. 14-20.
- GARVIN, D. A. (1984) What does product quality really mean? In YARIMOGLU, E.K. (2014) A Review on Dimensions of Service Quality Models. *Journal of Marketing Management*, 2 (2), pp. 79-93.
- GARVIN, D.A. (2008) *Eight Dimensions of Product Quality*. Harvard Business School: Tenner and DeToro, Total Quality Management.
- GEORGE, R. (2004) *Marketing of South African tourism*. 2<sup>nd</sup> ed. Cape Town: Oxford University Press.
- GHANI, E. (2010). The Service Revolution in South Asia. New Delhi: Oxford University Press.
- GILBERT, G. R., VELOUTSOU, C., GOODE, M. M. H. and MOUTINHO, L. (2004) Measuring customer satisfaction in the fast food industry: a cross-national approach. *Journal of Services Marketing*, 18(5), pp. 371-383.
- GIL-SAURA, I. and RUIZ-MOLINA, M.E. (2011) Logistics service quality and buyer customer relationships: the moderating role of technology in B2B and B2C contexts. *The Service Industries Journal*, 31(7), pp. 1109-1123.
- GOERTZEN, M. J. (2017) Introduction to Quantitative Research and Data. *Library Technology Reports*. 53 (4) pp. 12–18.
- GOPALAN, S. (2015) Financial liberalization and foreign bank entry in emerging and developing economies: what does the literature tell us? *Journal of International Commerce, Economics and Policy*, 6(2) 6, pp. 25.
- GREENBERG, I. (2005) The effects of customer satisfaction, relationship commitment dimensions, and triggers on customer retention. *Journal of Marketing*, 69(4), pp. 210-218.
- GREENBERG, P. (2004) *CRM at the speed of light: essential customer strategies for the 21st century.* 3<sup>rd</sup> ed. New York: McGraw-Hill.
- GREENBERG, P. (2009) CRM at the speed of light: social CRM 2.0 strategies, tools, and techniques for engaging your customers. 4<sup>th</sup> ed. New York: McGraw-Hill.
- GREENE, J. C. (2006) Towards a methodology of mixed methods social inquiry. *Research in the Schools*, 13(1), pp. 93-100.
- GREMLER, D.D. and GWINNER, K.P. (2000) Customer-employee rapport in service relationships. *Journal of Service Research*, 3(1), pp. 82-104.
- GREWAL, A., KATARIA, H. AND DHAWAN, I. (2016). Literature search for research planning and identification of research problem. *Indian Journal of Anaesthesia*, 60, (9): 27-31.
- GRÖNROOS, C. (2003) *Service management and marketing a CRM approach*. 2<sup>nd</sup> ed. Hoboken: West Sussex, Wiley.
- GRÖNROOS, C. (2004) The relationship marketing process: communication, interaction, dialogue, value, *Journal of Business & Industrial Marketing*, 19 (2) pp.99-113.
- GRÖNROOS, C. (2007) Service management and marketing: customer management in service competition. 3<sup>rd</sup> ed. Hoboken: Wiley.
- GRÖNROOS, C. (2010) Service management and marketing. managing the moments of truth in service competition. New York: Lexington Books.
- GRÖNROOS, C. AND RAVALD, A. (2011) Service as Business Logic: Implications for Value Creation and Marketing. *Journal of Service Management*, 22 (1): 5 22.
- GRÖNROOS, C. (2009) Marketing as promise management: regaining customer management for marketing, *Journal of Business and Industrial Marketing*, 24(5/6), pp. 351–59.

- GUESALAGA, R and PITTA, D. (2014) The importance and formalization of service quality dimensions: a comparison of Chile and the USA, *Journal of Customer Marketing*, 31(2), pp. 145-151.
- GUMMESSON, E. (2008) Customer centricity: reality or a wild goose chase? *European* Business Review, 20(4), pp. 315-330.
- GWINNER, K.P., GREMLER, D.D. and BITNER, M.J. (2008) Relational benefits in services industries: the customer's perspective. *Journal of the Academy of Marketing Science*, 26(2), pp. 101-114.
- GWINNER, K.P., GREMLER, D.D. and BITNER, M.J. 1998. Relational benefits in services industries: the customer's perspective. *Journal of the Academy of Marketing Science*, 26(2), pp. 101-114.
- GYASI S. N. and AZUMAH, K.A. (2009) An assessment and analysis of customer satisfaction with service delivery of mobile telecommunication networks within Ghana. Unpublished Masters Dissertation (MA), Lawrence Technological University.
- HAN, C.M. (2015). Consumer Expectations of Corporate Social Responsibility of Foreign Multinationals in Korea. *Emerging Markets Finance and Trade*, 51, (2): 293 -305.
- HARRIS, E.K. (2010) *Customer service: a practical approach*. 5<sup>th</sup> ed. Upper Saddle River: Pearson.
- HARWOOD, T., GARRY, T. and BRODERICK, A. (2008) Relationship marketing perspectives, dimensions and context. London: McGraw-Hill.
- HAUNG, M.H. & RUST R.T. (2013) IT- Related Service: A Multidisciplinary Perspective. Journal of Service Research, 16, (3): 251 – 258
- HAYWOOD-FARMER, J. (1988) A conceptual model of service quality. In YARIMOGLU, E.K. (2014) A Review on Dimensions of Service Quality Models. *Journal of Marketing Management*, 2(2), pp. 79-93.
- HEFETZ, A., WARNER, M. AND VOGODA-GADOT, E. (2014) Professional Management and Local Government Service Delivery: Strategic Decision Across Alternative Markets. *Public Performance and Management Review*, 38, (2): 261 -283.
- HENNIG-THURAU, T., GWINNER, K.P. and GREMLER, D.D. (2002) Understanding relationship marketing outcomes: an integration of relational benefits and relationship quality. *Journal of Service Research*, 4(3), pp. 230-247.
- HENNIG-THURAU, T., GWINNER, K.P. and GREMLER, D.D. (2010) Why customers build relationships with companies and why not. Berlin, Heidelberg: Springer.
- HERNON, P. and NITECKI, D.A. (2001) Service quality: a concept not fully explored. *Library Trends*, 29(4), pp. 687-708.
- HOSSAIN, J.H. (2016). Determining the Key Dimensions for Evaluating Service Quality and Satisfaction in Academic Libraries. *International Information and Library review*, 48, (3): 176 189.
- HSU, B. (2016) A review of CRM: successes, advances, pitfalls and futures. *Business Process* Management Journal, 18(3), pp. 400-419.
- HSU, H., HSU, J.S., WANG, S. and CHANG, I. (2016) Exploring the effects of unexpected outcome on satisfaction and continuance intention. *Journal of Electronic Commerce Research*, 17 (3)8, pp. 239-251.
- https://www.sanlam.com/Sanlam%20Shared%20Documents/sustainabilityreport2013\_investorr elations\_yearly\_2013.pdf. Accessed on 10 Jan 2017.
- HULLEY, S.B., CUMMINGS, S.R., BROWNER, W.S., GRADY, D.G. and NEWMAN, T.B. (2007) *Designing clinical research*. 2<sup>nd</sup> ed. Philadelphia, PA: Lippincott Williams and Wilkins.
- HUME, M. and MORT, G.S. (2008) Satisfaction in performing arts: the role of value? *European Journal of Marketing*, 42 (3/4), pp. 311-326.

- INTERNATIONAL MONETARY FUND. (2016) World Economic Outlook: Subdued Demand: Symptoms and Remedies. Washington: Publication Services.
- INTERNATIONAL STANDARD ORGANISATION. (2011) *Guidelines for auditing management systems.* 2<sup>nd</sup> ed. Switzerland: ISO.
- JAHANSHANI, A.A., HAJIZADEH, G.M.A., MIRDHAMADI, S.A., NAWASER, K. AND KHAKSAR, S.M.S. (2011). Study the Effects of Customer Service and Product Quality on Customer Satisfaction and Loyalty. *International Journal of Humanities and Social Science*, 1, (7): 253 – 260.
- JAIN, R., JAIN, S. and DHAR, U. (2007) CUREL: a scale for measuring CRM effectiveness in service sector. *Journal of Services Research*, 7(1), pp. 38-58.
- JAIN, S. K. and GUPTA, G. (2004) Measuring service quality: SERVQUAL vs. SERVPERF scales. *Vikalpa*, 29(2), pp. 25-37.
- JOBBER, D. (2010) Principles and Practice of Marketing. 6th ed. London: McGraw-Hill.
- JOHNSTON, R., SILVESTRO, R., FITZGERALD, L. AND VOSS, C. (1990) Developing the determinants of service quality. In LADHARI, R., PONS, F., BRESSOLLES, G. and ZINS, M. (2011) Culture and personal values: how they influence perceived service quality. *Journal of Business Research*, 64 (9), pp. 951-957.
- JONES, J.L. AND SHANDIZ, M. (2015). Service Quality Expectations: Exploring the Importance of SERVQUAL Dimensions from Different Nonprofit Constituent Groups. *Journal of Nonprofit and Public Sector Marketing*, 27, (1): 48 69.
- JONES, T. and TAYLOR, S.F. (2012) Service loyalty: accounting for social capital. *Journal of Services Marketing*, 26(1), pp. 60-74.
- JUWAHEER, T. D. (2011) Gender bias in hotel guests' perceptions of service quality: an empirical investigation of hotels in Mauritius. *e-Review of Tourism Research*, 9(5), pp. 164-189.
- KANDAMPULLY, J. and SUHARTANTO, D. (2003) Customer loyalty in the hotel industry: the role of customer satisfaction and image. *International Journal of Contemporary Hospitality Management*, 12(6), pp. 346-351.
- KANG, G.D. and JAMES, J. (2004) Service quality dimensions: an examination of Grönroos's service quality model. *Managing Service Quality*, 14(4), pp. 266-77.
- KARATEPE, O.M. (2011) Service quality, customer satisfaction and loyalty: the moderating role of gender. *Journal of Business Economics and Management*, 12(2), pp. 278-300.
- KASPER, H., VAN HELSDINGEN, P. and GABBOTT, M. (2006) Services marketing management: a strategic perspective. 2<sup>nd</sup> ed. Chichester: Wiley.
- KAURA, V. and DATTA, S.K. (2012) Impact of service quality on satisfaction in the Indian banking sector. *The IUP Journal of Marketing Management*, 11(3), pp. 38-47.
- KHALE, S. & WORKU, Z. (2013). Factors that Affect Municipal Service Delivery in Gauteng and North West Provinces of South Africa. South African Journal of Science, *Technology*, *Innovation and development*, 5, (1): 61 – 70.
- KHAMBULE, I. (2018). Imagining an Institutionalised Social Dialogue in the South African Local Government-Led Development Landscape. Forum for Development Studies, 45, (1): 97 -117.
- KHARE, A. (2011) Customers' perception and attitude towards service quality in multinational banks in India. *International Journal Services and Operations Management*, (10)2, pp.199-213.
- KHUDRI, M. and SULTANA, S. (2015) Determinants of service quality and impact of service quality and customer characteristics on channel selection. *British Food Journal*, 117(8) (7), pp. 2078-2097.

- KIM, H.J. (2006) Measuring Citizen Satisfaction with Contracted-Out Public Service Quality: An Application of Servequal Measures. *International Review of Public Administration*, 11, (2): 1 – 14.
- KIM, M., VOGT, C.A. AND KNUTSON, B.J. (2012) Relationship Among Customer Satisfaction, Delight, and Loyalty in the Hospitality Industry. *Journal of Hospitality and Tourism Research* 39, (2): 170 – 197.
- KNOX, S., MAKLAN, S., PAYNE, A., PEPPARD, J. and RYALS, L. (2003) *CRM: perspectives from the marketplace*. Oxford: Butterworth-Heinemann.
- KOELBLE, T.A. AND SIDDLE, A. (2014). Decentralization in Post-Apartheid South Africa. *Regional and Federal Studies*, 24, (5): 607 623.
- KOTLER, P. AND ARMSTRONG, G. (2010). *Global and Southern African Perspectives*. *Principle of Marketing*. Pearson Education: South Africa
- KOTLER, P. and KELLER, K. (2006) *Marketing Management*, 12<sup>th</sup> ed. New Jersey: Pearson Education Inc.
- KOUTHOURIS, C. and ALEXANDRIS, K. (2005) Can service quality predict customer satisfaction and behavioural intentions in the sport tourism industry? An application of the SERVQUAL model in an outdoors setting. *Journal of Sport Tourism*, 10(2), pp. 101-111.
- KRASNIKOV, A., JAYACHANDRAN, S. and KUMAR, V. (2009) The impact of CRM implementation on cost and profit efficiencies: evidence from the U.S. commercial banking industry. *Journal of Marketing*, 73(7), pp. 61–76.
- KREJCIE, R.V. and MORGAN, D.W. (1970) Determining sample size for research activities. In CRESWELL, J.W (2009) *Research design: qualitative, quantitative, and mixed methods approaches*. 3<sup>rd</sup> edition. Los Angeles: Sage Publications, Inc.
- KUMAR, V. and REINARTZ, W. (2012) CRM: concept, strategy, and tools. Singapore: Springer.
- KUMAR, V. and REINARTZ, W.J. (2006) CRM: a database approach. Hoboken: Wiley.
- KURTZ, D.L. (2014) Contemporary marketing. 16th ed. Mason: South-Western.
- LADHARI, R. (2007) The effect of consumption emotions on satisfaction and word-of-mouth communications. *Psychology and Marketing*, 24(12), pp. 1085-1108.
- LANKTON, S. (2011) Business research methods. Singapore: McGraw-Hill.
- LAROCHE, M., UELTSCHY, L.C., ABE, S., CLEVELAND, M. and YANNOPOULOS, P. (2004) Service quality perceptions and customer satisfaction: evaluating the role of culture. *Journal of International Marketing*, 12(3), pp. 58-85.
- LASSAR, W.M., MANOLIS, C. and WINSOR, R.D. (2000) Service quality perspectives and satisfaction in private banking. *Journal of Services Marketing*, 14(3), pp. 244-271.
- LEDDEN, L., KALAFATIS, S.P. and MATHIOUDAKIS, A. (2011) The idiosyncratic behaviour of service quality, value, satisfaction, and intention to recommend in higher education: an empirical examination. *Journal of Marketing Management*, 27(11/12), pp. 1232-1260.
- LEE, G.G. and LIN, H.F. (2005) Customer perceptions of e-service quality in online shopping. *International Journal of Retail and Distribution Management*, 33(2), pp. 161-176.
- LEE, H., LEE, Y. and YOO, D. (2010) The determinants of perceived service quality and its relationship with satisfaction. *Journal of Services Marketing*, 14(3), pp. 217-231.
- LEE, M.C. and HWAN, I.S. (2005) Relationships among service quality, customer satisfaction and profitability in the Taiwanese banking industry. *International Journal of Management*, 22(4), pp. 635-648.

- LEE, Y., CHOI, B., KIM, D.J. and HYUN, S.S. (2014) Relational benefits, their consequences, and customer membership types. *The Service Industries Journal*, 34(3), pp. 230-250.
- LEHOHLA, P. (2016). 2015 KwaZulu-Natal Citizen Satisfaction Survey: Technical Report. Statistics South Africa: Pretoria.
- LENTELL, R. (2000). Untangling the Tangibles: 'Physical Evidence' and Customer Satisfaction in Local Authority Leisure Centres. *Managing Leisure*, 5, (1): 1 16.
- LEONARD, F.S. and SASSER, W.E. (2012), The incline of quality, *Harvard Business Review*, 60(5), pp. 163-71.
- LEVENE, M. (2011) An Atlas of Neonatal Brain Sonography, View issue, 53 (4), pp. 360.
- LEVERIN, A. and LILJANDER, V. (2006) Does relationship marketing improve customer relationship satisfaction and loyalty? *International Journal of Bank Marketing*, 24 (4), pp. 232-251.
- LEWIS, M. and SOURELI, M. (2006) The antecedents of customer loyalty in retail banking. *Journal of Customer Behaviour*, 5, pp. 15-31.
- LIFE OFFICES ASSOCIATION (LOA). (2008) Annual Review 2007-2008. Cape Town: Life Offices Association.
- LIMAYEM, M. (2007) How habit limits the predictive power of intention: the case of Information Systems continuance, *MIS Quarterly*, 31(4), pp. 705-737.
- LIN, C. AND LEKHWAWIPAT, W. (2016). How Customer Expectations Become Adjusted After Purchase. *International Journal of Electronic Commerce*, 20, (4): 443 – 469.
- LORENZONI, N. and LEWIS, B.R. (2004) Service recovery in the airline industry: a crosscultural comparison of the attitudes and behaviours of British and Italian frontline personnel. *Managing Service Quality*, 14(1), pp. 11-25.
- LOVELOCK C. and WIRTZ J. (2007) *Services marketing: people, technology, strategy*, 6<sup>th</sup> ed. New Jersey: Pearson Prentice Hall.
- LOVELOCK, C.H. and WIRTZ, J. (2011) *Services marketing: people, technology, strategy,* 7<sup>th</sup> ed. Boston: Pearson.
- MADIBA, G. (2009) The influence of the elements of the extended marketing mix on customers' intention to purchase at a fast-food retail chain in Johannesburg. Unpublished Masters dissertation (MA), Johannesburg: University of Johannesburg.
- MAFROLLA, E AND D'AMICO, E. (2016). Does Public Spending Improve Citizens' Quality of Life? An Analysis of Municipalities' Leisure Supply. Local Government Studies, 42, (2): 332 350.
- MAKLAN, S., KNOX, S. and RYALS, L. (2007) New trends in innovation and CRM: a challenge for market research. *International Journal of Market Research*, 50(2), pp. 221-240.
- MALABIE, B. (2009) *Market conditions*. Presentation proceedings of the 7<sup>th</sup> Lets Talk presentation held in Johannesburg. Conducted by Liberty life. Johannesburg: Liberty Life.
- MALAI, V. AND SPEECE, M. (2005) Cultural impact on the relationship among perceived service quality, brand name value, and customer loyalty. *Journal of International Customer Marketing*, 17(4), pp. 7-40.
- MALHOTRA N. K. and BIRKS D. F. (2007) *Marketing Research: An applied Approach*. 3<sup>rd</sup> ed. London: Prentice Hall.
- MALHOTRA, N.K. (2007) *Marketing research: an applied orientation*. New Jersey: Pearson Prentice Hall.
- MALHOTRA, N.K., ULGADO, F.M., AGARSAL, J., SHAINESH, G. and WU, L. (2005) Dimensions of service quality in developed and developing economies: multi-country cross-cultural comparisons. *International Marketing Review*, 22(3), pp. 256-78.

- MARTIN, D., O'NEILL, M., HUBBARD, S. and PALMER, A. (2008) The role of emotion in explaining customer satisfaction and future behavioural intention. *Journal of Services Marketing*, 22(3), pp. 224-236.
- MARTIN-CONSUEGRA, D., MOLINA, A. and ESTEBAN, A. (2006) The customers' perspective on relational benefits in banking activities. *Journal of Financial Services Marketing*, 10(4), pp. 98-108.
- MARTINS, J.H., LOUBSER, M. and VAN WYK, H. (2002) Marketing research: a South African approach. Pretoria: University of South Africa.
- MATTILA, A.S., CHO, W. and RO, H. (2009) The joint effects of service failure mode, recovery effort, and gender on customers' post-recovery satisfaction. *Journal of Travel and Tourism Marketing*, (26)2, pp. 120-128.
- MATTILA, A.S., GRADEY, A.A. and FISK, G.M. (2003) The interplay of gender and affective tone in service encounter satisfaction. *Journal of Service Research*, 6(2), pp. 136-143.
- MATTSSON, J. (2012) A Service Quality Model based on an Ideal Value Standard. International Journal of Service Industry Management, 3(3), pp. 18-33.
- MAXWELL, J.A. (2012) A realist approach for qualitative research. Los Angeles, CA: Sage.
- MBAZIRA, C. (2013) Service Delivery Protests, Struggle for Rights and the Failure of Local Democracy in South Africa and Uganda: Parallels and Divergences. *South African Journal of Human Rights*, 29, (2): 251-275.
- MBONAMBI, T.P. (2016) A Consceptual model for the Improvement of Service Quality in the South African Short-Term Insurance Industry in KwaZulu Natal. (Doctor of Business Administration). University of KwaZulu-Natal, Durban, South Africa
- MCDANIEL, C. and GATES, R. (2004) *Marketing research essentials*. New Jersey: John Wiley and Sons.
- MCQUITTY, S., FINN, A. and WILEY, J.B. (2000) Systematically varying customer satisfaction and its implications for product choice. *Academy of Marketing Science Review*, 2(10), pp. 1-16.
- MEHDI, B.M. (2007) *Measuring service quality in airline using SERVQUAL Model-(Case of IAA)*. Master's Dissertation (MA) Lawrence Technological University.
- MENON, K. and O'CONNOR, A. (2007) Building customers' affective commitment towards retail banks: The role of CRM in each moment of truth. *Journal of Financial Services Marketing*, 12(12), pp. 157-168.
- MERRIAM, S. (2009) *Qualitative research: guide to design and implementation*. San Francisco: Jossey Bass.
- MEY, L.P., AKHBAR, A.K. and DAVID YONG, G.F. (2008) Measuring service quality and customer satisfaction in hotels: Malaysian hotels. *Quest for Excellent*, 7 (12), pp. 10-19.
- MIKDASHI, M. (2011) *Neoliberalism's forked tongue. Jadaliyya*. Available from 17, 2011, http://www.jadaliyya.com/pages/index/1606/. Accessed on 19 Sept 2016.
- MIKDASHI, Z. (2001) Financial intermediation in the 21st century. New York: Palgrave Macmillan.
- MILES, M. and HUBERMAN, A.M. (2004) *Qualitative data analysis*. Thousand Oaks, CA: Sage.
- MIN, S., KHOON, C. C. and TAN, B. L. (2012) Motives, expectations, perceptions and satisfaction of international students pursuing private higher education in Singapore, *International Journal of Marketing Studies*, 4(6) pp. 122-138.
- MIN, S., KHOON, C.C., and TAN, B.L. (2012) Motives, expectations, perceptions and satisfaction of international students pursuing higher education in Singapore. *International Journal of Marketing Studies*, 4(6), pp. 122–138.
- MINAMI, C. (2012) Service quality and customer satisfaction. Journal of Marketing and

*Distribution*, 14(2)3, pp.1-15.

- MODIKWA, T. (2009) What are the determinants of service quality in the South African shortterm broking industry? Unpublished Masters Dissertation (MA), University of Cape Town.
- MOKHLIS, S. (2012) The influence of service quality on satisfaction: a gender comparison. *Public Administration Research*, 1(1), pp. 23-40.
- MOLETSANE, A.M. (2012) Community Expectation and Perceptions of Municipal Service Delivery: A Case Study in Emfuleni Local Municipality. North West University: Vanderbijlpark
- MOLINA, A., MARTÍN-CONSUEGRA, D. and ESTEBAN, A. (2007) Relational benefits and customer satisfaction in retail banking. *International Journal of Bank Marketing*, 25(4), pp. 253-271.
- MONKAM, N.F. (2014). Local Municipal Productive Efficiency and its Determinants in South Africa. *Development Southern Africa* 31 (2): 275 298.
- MORGAN, D.L. (2006) Paradigms lost and pragmatism regained: methodological implications of combining qualitative and quantitative methods. *Journal of Mixed Methods Research*, 1 (4), pp. 48-76.
- MORGAN, D.L. (2007) Paradigms lost and pragmatism regained. *Journal of Mixed Methods Research*, 1(1), pp. 48-76.
- MORSE, J.M. and NIEHAUS, L. (2009) *Mixed methods design: principles and procedures*. Walnut Creek, CA: Left Coast Press.
- MUSENZE, I.A., MUNENE, J.C., NTAYI, J.M. AND BALUNYWA, W. (2014). Communication and Quality Service Delivery in Uganda's Local Government: The Mediating influence of Total Quality Management. *African Journal of science*, *Technology, Innovation and Development*, 6, (2): 93-103.
- MUTINTA, G. (2014) *PowerPoint Lecture Notes for Research Methodology Course*. Durban: University of KwaZulu-Natal.
- NAIK, C.N.K, GANTASALA S.B. and GANTASALA, V.P. (2010) Service quality (SERVQUAL) and its effect on customer satisfaction in retailing, *European Journal of Social Sciences*, 16(2), pp. 231-243.
- NAIR, G. K. (2014). The Influence of Customer Perceptions on Financial Performance in Hospitality Organisations: An Empirical Study. *The Journal of Hospitality Financial Management*, 22, (2):63 – 74.
- NAJAFI, S., SAATI, S. and TAVANA, M. (2015) Data envelopment analysis in service quality evaluation an empirical study. *Journal of Industrial Engineering International*, 11(2), pp. 319-330.
- NAM, T. AND PARDO, T.A. (2014). Understanding Municipal Service Integration: Exploratory Study of 311 Contact Center. *Journal of Urban Technology*, 21, (1): 57 -78.
- NATIONAL TREASURY, MFMA CIRCULAR No.88 Municipal Finance Management Act No. 56 of 2003. Municipal Circular on Rationalisation Planning and Reporting Requirements for the 2018/19 MTREF
- NELSON, T. (2009) *Measuring service and service culture in the tourism industry*. Unpublished Doctoral Thesis (PhD), the Hong Kong Polytechnic University.
- NEUMAN, L. (2014) *Social research methods: qualitative and quantitative approaches*, 7<sup>th</sup> ed. London: Pearson.
- NEWMAN, K. (2011) Interrogating SERVQUAL: a critical assessment of service quality measurement in a high street retail bank, *International Journal of Bank Marketing*, 19 (3) pp. 126-39.
- NGUYEN, B. and MUTUM, D.S. (2012) A review of CRM: successes, advances, pitfalls and futures. *Business Process Management Journal*, 18(3), pp. 400-419.
- OATES, B. J. (2009) Researching information systems and computing. London: Sage.

- OJALA, M. (2006) Customer service, information professionals, and library 2.0. *Online*, 30(4), pp. 5.
- OLIVER, R. L. (2015) Satisfaction, a behavioural perspective on the customer. 2<sup>nd</sup> ed. New York: Routledge.
- OLIVER, R.L. (2010) *Satisfaction: a behavioral perspective on the customer*. 2<sup>nd</sup> ed. Armonk: M.E. Sharpe.
- OLORUNNIWO, F., HSU, M.K. and UDO, G.J. (2006) Service quality, customer satisfaction, and behavioural intentions in the service factory. *Journal of Services Marketing*, 20(1), pp. 59-72.
- ONWUEGBUZIE, A.J. and COMBS, J.P (2011) Data analysis in mixed research: a primer *International Journal of Education*, 3(1), pp. 13-29).
- OODITH, D. and PARUMASUR, S.B. (2015) Call centre ease of communication in customer service delivery: an asset to managing customers' needs. *Problems and Perspectives in Management*, 13(2), pp. 483-497.
- OUYUNG, Y. (2010) A relationship between the financial consultant's service quality and customer trust after financial tsunami. *International Research Journal of Finance and Economics*, Issue 36, pp. 76-86.
- PALMER, A. (2011) Principles of services marketing, 6th edition. Maidenhead: McGraw-Hill.
- PARASURAMAN, A (2005) New ways of listening to library users: new tools for measuring service quality. Miami: University of Miami.
- PARASURAMAN, A., BERRY, L.L. and ZEITHAML, V.A. (1994) Moving forward in service quality research: measuring different levels of customer expectations, comparing alternative scales, and examining the performance-behavioural intentions link. London: Nelson.
- PARASURAMAN, A., BERRY, L.L. and ZEITHAML, V.A. (2002) Refinement and reassessment of the SERVQUAL scale. *Journal of Retailing*, 67(4), pp. 420-450.
- PARASURAMAN, A., ZEITHAML, V.A. and BERRY, L.L. (1985) A conceptual model of service quality and its implications for future research. In YARIMOGLU, E.M. (2014) A review on dimensions of Service Quality Models. *Journal of Marketing Management*, 2 (2), pp. 79-93.
- PARASURAMAN, A., ZEITHAML, V.A. and BERRY, L.L. (1988) SERVQUAL: A multipleitem scale for measuring customer perceptions of service quality. *Journal of Retailing*, 64 (3), pp. 12-40.
- PARASURAMAN, A., ZEITHAML, V.A. and BERRY, L.L. (1994) Reassessment of expectations as a comparison standard in measuring service quality: implications for further research. In SAGHIER, E.I. and DEMYANA, N. (2013) Service quality dimensions and customers' satisfactions of banks in Egypt. Dubai.
- PARK, S. AND YI, Y. (2016). Performance only Measures vs. Performance Expectation of Service Quality. *The Service Industries Journal*, 36, (15-16): 741 756
- PARK, S. AND YI, Y. (2017). A Composite Measure of Performance Expectation and Performance only measures. *The Service Industry Journal*, 37, (15-16): 936-947.
- PATTEN, M. (2017) *Questionnaire research: a practical guide*, 4<sup>th</sup> ed. London: Routledge.
- PAYNE, A. (2006) *Handbook of CRM: achieving excellence in customer management*. Oxford: Butterworth-Heinemann.
- PAYNE, A. and FROW, P. (2005) A strategic framework for CRM. *Journal of Marketing*, 69(4), pp.167-176.

- PAYNE, A. and FROW, P. (2006) CRM: from strategy to implementation. *Journal of Marketing Management*, 22(1/2), pp. 135-168.
- PEELEN, E. (2005) Customer Relationship Management. Harlow: Prentice Hall.
- PEIGHAMBARI, K. (2007) Developing and testing a model for explaining customer retention formation. Case of Iranian mobile telecommunication services. Master's Dissertation (MA), Lawrence Technological University.
- PETOUSIS, M. (2008) Raising the bar: service now a key strategy for most organisations. *Fin Week*, 13 (7), pp. 3-5.
- PHILIP, G. and HAZLETT, S. A. (1997) The measurement of service quality: a new PCP attributes model. In SHAHIN, A and SAMEA, M. (2010) Developing the models of service quality gaps: a critical discussion. *Business Management and Strategy*, 1(1) E2, pp. 1-11.
- PIZAM, A., SHAPOVAL, V. AND ELLIS, T. (2016) Customer satisfaction and its measurement in hospitality enterprises: a revisit and update. *International Journal of Contemporary Hospitality Management*, 28(1), pp. 2 – 35.
- PLESSING, J. (2017). Challenging Elite Understanding of Citizens Participation in South Africa, Politikon, 44, (1): 73 91.
- PLEWA, C., and CONDUIT, J. (eds). (2016) *Making a difference through marketing: a quest for diverse perspectives.* Singapore: Springer.
- PODNAR, K. and JAVERNIK, P. (2012) The effect of word of mouth on customers' attitudes toward products and their purchase probability. *Journal of Promotion Management*, 18(2), pp. 145-168.
- PRAKASH, A. AND MOHANTY, R.P. (2013). Understanding Service Quality, Production Planning and Control, 24, (12): 1050 1065.
- PRICEWATERHOUSECOOPERS (PWC). (2012c) Maximising value from today's opportunities. Pretoria: South Africa.
- QADRI, U.A. (2015) Measuring Service Quality Expectation and Perception Using SERVQUAL: A Gap Analysis, *Business Economics Journal*, 6, pp.162.
- QUESTER, P.G., MCGUIGGAN, R.L., PERRAULT, W.D. and MCCARTHY, E.J. (2004) *Marketing*. Macquarie Park, NSW: McGraw Hill.
- RAAB, G., AJAMI, R.A., GARGEYA, V.B. and GODDARD, G.J. (2008) *CRM: a global perspective*. Hampshire: Goward Publishing Company
- READ, B. (2009) Top tips to build and keep customer loyalty with CRM. *Customer Interaction Solutions*, 27(9), pp. 26-28.
- REINARTZ, W.J. and KUMAR, V. (2003) The impact of customer relationship characteristics on profitable lifetime duration. *Journal of Marketing*, 67(1), pp. 77-99.
- RHA, J.Y. (2012). Customer Satisfaction and Qualities in Public Service: an Intermediary Customer Perspective. *The Service Industries Journal*, 32, (12): 1883 1900.
- ROBERTS-LOMBARD, M. and DU PLESSIS, J. (2012) CRM in a South African service environment: an exploratory study. *African Journal of Marketing Management*, 4(4), pp.152-165.
- ROBERTS-LOMBARD, M., VAN TONDER, E., PELSER, T.G. and PRINSLOO, J.J. (2014) The relationship between key variables and customer loyalty within the independent financial advisor environment. *The Retail and Marketing Review*, 1(1), pp. 26-42.
- RODRIGUEZ, P.G., BURGUETE, J.L.V., VAUGHAN, R. AND EDWARDS, J. (2009). The Transformation of Municipal Services: Towards Quality in the Public Sector. *Theoratical and Applied Economics*, 531, (2)
- RODRIGUEZ, P.G., BURGUETE, J.L.V., VAUGHAN, R. AND EDWARDS, J. (2009). Quality Dimension in the Public Sector: Municipal Services and Citizen's Perception, *Springer-Verlag*, 6: 75 – 90.

- RUST, R.T. and HUANG, M. (2014) *Handbook of service marketing research*. Cheltenham: Edward Elgar Publishing.
- RUWANZA, S. AND SHACKLETON, C.M. (2016). Incorporation of Environmental Issues in South Africa's Municipal Integrated Development Plans. *International Journal of Sustainable Development and World Ecology*, 23, (1): 28 – 39.
- RYALS, L. and KNOX, S. (2004) Cross-functional issues in the implementation of relationship marketing through CRM, *European Management Journal*, 19(5), pp. 534-542.
- SAATY, T. and VARGAS, L. (2012) The seven pillars of the analytic hierarchy process models, methods: concepts and applications of the analytic hierarchy process. Available from http://dx.doi. org/10.1007/978-1-4614-3597-6\_2. Accessed on 03 Feb 2017.
- SAATY, T.L. (2008) Decision making with the analytic hierarchy process. *International Journal* of Services Sciences, 1(1), pp.83.
- SANTOS, J. (2003) E-service quality: a model of virtual service quality dimensions. *Managing Service Quality*, 13(3), pp. 233-246.
- SATTARI S. (2007) Application of Disconfirmation Theory on Customer Satisfaction Determination Model: case of prepaid mobiles in Iran. Unpublished Master's Dissertation (MA), Lawrence Technological University.
- SAUNDERS, A. and CORNETT, M.M. (2011) Financial Institution Management—A Risk Management Approach. 7<sup>th</sup> ed. McGraw Hill Irwin: New York.
- SAUNDERS, M., LEWIS, P. and THORNHILL, A. (2012) *Research methods for business students*, 6<sup>th</sup> ed. London: Pearson Education Limited.
- SCHACHTER, D. (2006) The true value of customer service. *Information Outlook*, 10(8), pp. 8-9.
- SEMEJIN, J., VAN RIEL, A. C. R., VAN BIRGELEN, M. J. H. and STREUKENS, S. (2005) E-services and offline fulfillment: how e-loyalty is created. *Managing Service Quality*, 15(2), pp. 182-95.
- SETH, N., DESHMUKH, S.G. and VRAT, P. (2004) Service quality models: a review. International Journal of Quality and Reliability Management, 22(9), pp. 913-949.
- SETO-PAMIES, D. (2012). Customer Loyalty to Service Providers: Examining the Role of Service Quality, Customer Satisfaction and Trust. *Total Quality Management and Business Excellence*, 23, (11-12): 1257 – 1271.
- SHAHIM, M. (2011) Structural equation modelling. New York: Routledge.
- SIRDESHMUKH D., SINGH J. and SABOL B. (2002) Customer trust, value and loyalty in relational exchanges. *Journal of Marketing*, 66(1), pp. 15-37.
- SLACK, N.J. AND SINGH, G. (2015) Public Sector Reforms and Service Quality Issues from the Perspective of the Small Island Developing States in the Pacific: A Case of Fiji. International Journal of Public Administration, 38: 712 – 723.
- SOHAIL, M. (2003) Service quality in hospitals: more favourable than you might think. *Managing* Service Quality: *An International Journal*, (13)3, pp.197-206.
- SOTERIOU, A. AND STAVRINIDES, Y. (1997) An internal customer service quality data envelopment analysis model for bank branches. In NAJAFI, S., SAATI, S. and TAVANA, M. (2015) Data envelopment analysis in service quality evaluation: an empirical study, *Journal of Industrial Engineering International*, 7(11)3, pp. 319-330.
- SPATHIS, C., PETRIDOU, E., and GLAVELI, N. (2004) Managing service quality in banks: customers' gender effects. *Managing Service Quality*, 14(1), pp. 90-102.
- STAFFORD, M. R. (2006) Demographic discriminators of service quality in the banking industry. *Journal of Services Marketing*, 10(4), pp. 6-22.
- STATISTICS SOUTH AFRICA. (2013) *General household survey*. Pretoria: Statistics South Africa.

- STONE, K. (2000) *Customer relationship marketing: get to know your customers and win their loyalty*, 2<sup>nd</sup> ed. London: Clays Ltd.
- TAN, K. C. and KEK, S. W. (2004) Service quality in higher education using an enhanced SERVQUAL approach. *Quality in Higher Education*, 10(1) pp. 17-24.
- TAVAKOL, M., and DENNICK, R. (2011) Making sense of Cronbach's alpha. *International Journal of Medical Education*, 2(2) pp. 53-55.
- TEDDLIE, C. and TASHAKKORI, A. (2006) A general typology of research designs featuring mixed methods. *Research in the Schools*, 13(1) pp. 12-28.
- TEDDLIE, C. and TASHAKKORI, A. (2009) Foundations of mixed methods research: integrating quantitative and qualitative techniques in the social and behavioral sciences. Thousand Oaks: Sage.
- TEDDLIE, C. and TASHAKKORI, A. (2012) Common 'core' characteristics of mixed methods research: a review of critical issues and call for greater convergence. *American Behavioral Scientist*, 56(6), pp. 774 788.
- THATCHER, R. (2010) Validity and reliability of quantitative electroencephalography (qEEG). *Journal of Neurotherapy*, 14, pp. 122-152.
- THOMPSON, M. (2004) Successful CRM: turning customer loyalty into profitability Online. Available from www.crmguru.com. Accessed on 10 Jan 2017.
- TOLPA, E. (2012) *Measuring customer expectations of service quality: case airline industry*. Unpublished Masters Dissertation (MA), Aalto University.
- TSOUKATOS, E.K. (2007) Customer behaviour, service quality and the effects of culture: a quantitative analysis in Greek insurance. Unpublished Thesis (PhD), Lancaster: Lancaster University, England.
- TWYCROSS, A. and SHIELDS, L. (2004) Validity and reliability What's it all about? Part 2: reliability in quantitative studies. *Paediatric Nursing*, 16 (10), p.36.
- University Press.
- VAN DYKE, T.P., PRYBUTOK, V.R. and KAPPELMAN, L.A. (2009) Caution on the use of the SERVQUAL measure to assess the quality of information systems services. *Decision Sciences Journal*, 2(1), pp.34-51.
- VAN RYZIN, G. G. (2004) The measurement of overall citizen satisfaction. *Public Performance* and Management Review, 27(3), pp. 9-28.
- VAN RYZIN, G.G. AND IMMERWAHR, S. (2004). Derived Importance Performance Analysis of Citizen Survey Data, *Public Performance and Management Review*, 27, (4): 144 173.
- VAN RYZIN, G.G. and IMMERWAHR, S. (2007) importance-performance analysis of Citizen Satisfaction survey. *Public Administration Journal*, 85(1), pp. 7-23.
- VÁZQUEZ-CARRASCO, R. and FOXALL, G.R. (2006) Influence of personality traits on satisfaction, perception of relational benefits, and loyalty in a personal service context. *Journal of Retailing and Customer Services*, 13(3), pp. 205-219.
- VELOUTSOU, C., SAREN, M. and TZOKAS, N. (2002) Relationship marketing what if? *European Journal of Marketing*, 36(4), pp. 433-449.
- VIEK, S.D., BEATTY, S.E. and MORGAN, R.M. (2012) Customer engagement: exploring customer relationships beyond purchase, *The Journal of Marketing Theory and Practice*, 20 (2), pp. 122-146.
- WAERAAS, A., BJORNA, H. & MOLDENAES, T. (2015). Place, Organization, Democracy: Three Strategies for Municipal Branding. *Public Management Review*, 17, (9): 1282 1304.
- WALSH, G., NORTHINGTON, W.W., HILLE, P. and DOSE, D. (2015) Service employees' willingness to report complaints scale: cross-country application and replication. *Journal of Business Research*, 68 (3), pp. 500-506.

- WANG, Y., LO, H.P. and YANG, Y. (2004) An Integrated Framework for service quality, customer value, satisfaction: evidence from China's telecommunication industry. *Information Systems Frontiers*, 6(4), pp. 325-340.
- WARFIELD, D. (2010) IS/IT research: a research methodologies review. *Journal of Theoretical* and Applied Information Technology, (2)3, pp. 28-35.
- WELCH, E.W., HINNANT, C.C. AND MOON, M.J. (2005). Linking Citizen Satisfaction with E- Government and Trust in Government. *Journal of Public Administration Research and Theory*, 15, (3): 371-391.
- WELHEISER, J. G. and GWINN, N. E. (2015) *Preparing for the Worst, Planning for the Best.* München: Associated Press.
- WETSCH, F. (2006) Marketing research. 6th ed. Upper Saddle River: Prentice Hall.
- WILSON, A., ZEITHAML, V.A., BITNER, M. and GREMLER, D.D. (2012) *Services marketing: integrating customer focus across the firm*. 2<sup>nd</sup> ed. Maidenhead: McGraw-Hill.
- WISNIESWSKI, M. (2002) Assessing Customer Satisfaction with Local Authority Services Using SERVEQUAL. *Total Quality Management*, 12, (7&8): 995 - 1002.
- WONG, A. and SOHAL, A. (2002) An examination of the relationship between trust, commitment and relationship quality. *International Journal of Retail and Distribution Management*, 30(1), pp. 34-50.
- WORLD BANK. (2015). The World Bank Annual Report 2015. Washington, DC: World Bank.
- XIN, Y., CHAI, K., OJANEN, V. AND BROMBACHER, A. (2013). The Moderating Effects of Service Solution Characteristics on Competitive Advantage. *The Service Industries Journal*, 33, (15 – 16): 1633 – 1658.
- XU, Y., GOEDEGEBUURE, R. and VAN DER HEIJDEN, B. (2006) Customer perception, customer satisfaction, and customer loyalty within Chinese securities business: towards a mediation model for predicting customer behaviour. *Journal of Relationship Marketing*, 5(4), pp. 79-104
- YAYLA-KÜLLÜ, H.M., TANSITPONG, P., GNANLET, A., MCDERMOTT, C.M. and DURGEE, J.F. (2015) Employees' national culture and service quality: an integrative review. *Service Science*, (7)1, pp. 11-28.
- YEN, C., LIU, L., CHEN, C. and LEE, T. (2014) Customer relational benefits and relationshipmarketing outcomes: comparing three transaction types of travel product. Asia Pacific Journal of Tourism Research, 20(2), pp. 171-190.
- YIN, R. K. (2006) Mixed methods research: are methods genuinely integrated or merely parallel? *Research in the Schools*, 13(1), pp. 41-47.
- YIN, R. K. (2009) Case study research: design and methods. Los Angeles: Nelson Press.
- YUKSEL, A. and YUKSEL, F. (2008) Customer satisfaction: conceptual issues. customer satisfaction: a critical review. *Journal of Hospitality and Tourism Research*, January, 25(2), pp. 107-131.
- ZEITHAML, V. A. (2002) Service excellence in electronic channels, *Managing Service Quality* (12:3), pp. 135-138.
- ZEITHAML, V. A., BITNER, M.J. and GREMLER, D. D. (2009) Services marketing: *integrating customer focus across the firm.* 5<sup>th</sup> ed. New York: McGraw-Hill.
- ZEITHAML, V. A., PARASURAMAN, A. and MALHOTRA, A. (2002) An Empirical Examination of the Service Quality-Value-Loyalty Chain in an Electronic Channel. North Carolina: University of North Carolina.

- ZEITHAML, V.A., BITNER, M.J. and GREMLER, D.D. (2006) *Services marketing: integrating customer focus across the firm.* 4<sup>th</sup> ed. New York: McGraw-Hill.
- ZEITHAML, V.A., BITNER, M.J. and GREMLER, D.D. (2012) *Services marketing: integrating customer focus across the firm*. 6<sup>th</sup> ed. New York: McGraw-Hill Education companies.
- ZHAO, L., LU, Y., ZHANG, L AND CHAU, P.Y.K. (2012). Assessing the Effects of Service Quality and Justice on Customer Satisfaction and the Continuance Intention of Mobile Value-Added Services: An Empirical Test of a Multidimensional Model. *Decision Support System*, 52: 645 – 656.
- HU, F.X., WYMER, W. and CHEN, I. (2002) IT-based services and service quality in customer banking. *International Journal of Service Industry Management*, 13(1), pp. 69-90.
- ZIKMUND, W.G. and BABIN, B.J. (2007) *Essentials of marketing research*. 3<sup>rd</sup> ed. Mason: Thomson South-Western.
- ZIKMUND, W.G. and BABIN, B.J. (2012) *Essentials of marketing research*. 4<sup>th</sup> ed. Independence, KY: Cengage Learning.
- ZIKMUND, W.G., BABIN, B.J., CARR, J.C. and GRIFFIN, M. (2010) Business research *methods*. 9<sup>th</sup> ed. Ontario: South-Western Cengage Learning.
- ZIKMUND, W.G., MCLEOD, R. and GILBERT, F.W. (2003) *CRM: integrating marketing strategy and information technology.* Hoboken: Wiley.

#### ETHICAL CLEARANCE



Mr David Mkhwanazi (210538747) School of Management, IT & Governance Pietermaritzburg Campus

Dear Mr Mknwanazi,

Protocol reference number: HSS/0397/018M Project Title: Measuring Service Quality delivery at Impendle Local Municipality in KwaZulu-Natal

Approval Notification – Expedited Application In response to your application received 07 May 2018, the Humanities & Social Sciences Research Ethics Committee has considered the abovementioned application and the protocol has been granted FULL APPROVAL.

Any alteration/s to the approved research protocol i.e. Questionnaire/Interview Schedule, Informed Consent Form, Title of the Project, Location of the Study, Research Approach and Methods must be reviewed and approved through the amendment /modification prior to its implementation. In case you have further queries, please quote the above reference number.

PLEASE NOTE: Research data should be securely stored in the discipline/department for a period of 5 years.

The ethical clearance certificate is only valid for a period of 3 years from the date of issue. Thereafter Recertification must be applied for on an annual basis.

I take this opportunity of wishing you everything of the best with your study.

Yours faithfully

auda Professor Shenuka Singh (Chair)

/ms

Pf

Cc Supervisor: Dr Sanjay Soni Cc Academic Leader Research: Professor Isabel Martins Cc School Administrator: Ms Debbie Cunynghame



### **GATEKEEPER'S LETTER**

**Gatekeeper's Consent** 

I.Z. C. Shabala in my capacity as Acting M.M. hereby give permission to Student name: Vusumuzi David Mkhwanazi Student No. 210538747 to conduct research in my Local Municipality.

The student MAY/MAY NOT (delete whichever is not applicable) use the name of the organisation in the dissertation.

 $\leq$ Signature of Manager/Owner/Gatekeeper:..... . ......

**Company Stamp:** 

Local Municip 2018 -04- 2 0 Priv te x 512

3227

Date: 17/04/00 18

# QUESTIONNIARE

## **RESEARCH TOPIC**

### Measuring Service Quality Delivery at Impendle Local Municipality in KwaZulu-Natal

The RATER (SERVQUAL) service quality framework asks customers about their expectations and experiences across the five RATER dimensions of quality. The measure of quality is the gap between expectation and experience. Please complete your responses with specific regard to the concepts of enquiry by placing a TICK in the appropriate box.

# **RESPONDENTS MAY WITHDRAW THEIR PARTICIPATION AT ANY TIME,**

# SHOULD THEY SO WISH

## PARTS OF QUESTIONNAIRE

Part One: Demographic information

Part Two: Concepts of inquiry:

Customer EXPERIENCE of the service quality

Part Three: Concepts of inquiry:

Customer EXPECTATIONS of the service quality

	PART ONE: DEMOGRAPHIC INFORMATION												
Ple	Please tick the most appropriate response												
1	Gender of respondent				Male	<b>;</b>			Fema	ale			
2	What is your race group?	Black	Black Coloured Indian White		Other (specify)		ecify)						
3	What is your age?	21 - 30				31 - 40	) 41 -:		41 -50		51 - 60		
4	Please indicate your income group	<r10000< td=""><td></td><td>R100</td><td colspan="2">001-R20000 R2000</td><td>)1-R3</td><td>0000</td><td>R30</td><td>0001+</td></r10000<>		R100	001-R20000 R2000		)1-R3	0000	R30	0001+			
5	What is your present marital status?	Legal married	Di	Divorced		Divorced		Widov	ved	Sing	gle		Other
6	Highest level of education successfully completed?	No schoolin	0	Primary Education		Second Educat	-		Tertiary Education		Other		

7	Current occupation?	Student	Businessman	Government	Private	Unemployed
				Servant	Sector	
					worker	

		PART TW	/ <b>O:</b>					
	CLIENT EXPERIENCE OF THE SERVICE QUALITY							
Indic	ate your agreement with the following state	ements regard	ling your EX	<b>KPERIENCE</b>	E with servi	ce		
deliv	ery at the Impendle Local Municipality							
	SI	ECTION 1: RELLA	ABILITY					
	IN MY EXPERIENCE	Strongly Disagree	Disagree	Neutral	Agree	Strongly Agree		
1	When a service delivery `response is promised in a certain time, it does happen							
2	My exact specifications of service quality are followed e.g. sincere interest from employees in solving a problem							
3	Municipality statements are accurate and error-free							
4	Municipality reports are accurate and error-free							
5	Service delivery is performed right the first time							
6	Levels of service delivery are consistently good							
	S	ECTION 2: ASSU	RANCE			1		
	IN MY EXPERIENCE	Strongly Disagree	Disagree	Neutral	Agree	Strongly Agree		
1	Staff at the Municipality provide service without fumbling							
2	Staff at the Municipality are courteous							
3	Materials provided are appropriate							
4	Materials provided are up to date							
5	Staff at the Municipality can use technology quickly							
6	Staff at the Municipality can use technology skilfully							
7	Staff at this municipality have a good reputation							
8	Responses given by staff are accurate							
9	Responses given by staff are consistent							
10	Materials used are easy to understand							

	SE	CCTION 3: TANG	BILITY			
	IN MY EXPERIENCE	Strongly Disagree	Disagree	Neutral	Agree	Strongly Agree
1	Facilities at the Municipality are suitable					
2	The technology at the Municipality looks modern					
3	Facilities at the Municipality are neat					
4	Staff at the Municipality are neat					
		SECTION 4: EMP	ATHY			
	IN MY EXPERIENCE	Strongly Disagree	Disagree	Neutral	Agree	Strongly Agree
1	Staff try to determine what my specific issues are					
2	The level of service is consistent with what I require					
3	The level of service cost is consistent with what I can afford					
4	Staff at the Municipality are polite					
5	Staff at the Municipality show respect					
6	Staff at the Municipality are considerate					
7	Staff are able to clearly explain to me the various options of service available					
8	Staff at the Municipality avoid using technical jargon when speaking to me					
	SEC	TION 5: RESPON	SIVENESS	Γ	Ι	1
	IN MY EXPERIENCE	Strongly Disagree	Disagree	Neutral	Agree	Strongly Agree
1	When there is a problem staff at the Municipality respond quickly					
2	Staff at the Municipality are willing to answer my questions					
3	It is easy for me to talk to knowledgeable staff when I have a problem					
4	Service access points are conveniently located					
5	Specific times for completing tasks are generally given					

# PART THREE: CLIENT EXPECTATION OF THE SERVICE QUALITY

Indicate your agreement with the following statements regarding your EXPECTATIONS of service delivery at the Impendle Local Municipality

	SECTION 1: RELIABILITY							
	I expect	Strongly Disagree	Disagree	Neutral	Agree	Strongly Agree		
1	Responses to service delivery happen when promised							
2	My exact specifications of service quality are followed							
3	Municipality statements to be accurate and error-free							
4	Municipality reports to be accurate and error-free							
5	The service to be performed right the first time							
6	The level of service to be consistently good							
	SI	ECTION 2: ASSU	RANCE					
	I expect	Strongly Disagree	Disagree	Neutral	Agree	Strongly Agree		
1	Staff at the Municipality to provide service without fumbling							
2	Staff at the Municipality to be courteous							
3	The materials provided to be appropriate							
4	The materials provided to be up to date							
5	Staff to have the knowledge to use technology quickly							
6	Staff to have the knowledge to use technology skilfully							
7	Staff to have a good reputation							
8	The responses given by staff to be accurate							
9	The responses given by staff to be consistent							
10	The materials used to be easily understood							
	SE	CTION 3: TANG	BILITY					
	I expect	Strongly Disagree	Disagree	Neutral	Agree	Strongly Agree		
1	Physical facilities at the Municipality to be suitable							

2	Technology at the Municipality to look modern								
3	Facilities at the Municipality to be neat and presentable								
4	Staff at the Municipality to be neat and presentable								
	SECTION 4: EMPATHY								
	1	Strongly	Discourse	Neutral		Strongly			
	I expect	Disagree	Disagree	neutrai	Agree	Agree			
1	Staff at the Municipality to be able to determine my specific								
	issues								
2	The level of service delivery to be consistent with what I								
	require								
3	The level of service delivery costs to be consistent with what								
	I can afford								
4	Staff to be polite to me								
5	Staff show respect to me								
6	Staff to be considerate to me								
7	Staff to be able to clearly explain to me the various options								
	of service delivery available								
8	The staff to avoid using technical jargon when speaking to								
	me								
	SEC	TION 5: RESPON	SIVENESS						
	I expect	Strongly	Disagree	Neutral	Agree	Strongly			
	respect	Disagree	Disagree	Wuttai	ngiù	Agree			
1	Staff to be able to respond quickly when solving problems								
2	Staff to be willing to answer my questions								
3	To easily be able to talk to knowledgeable staff when I have								
	a problem								
4	Service access points to be conveniently located								
5	Specific times for completing tasks to be given								
	L	Thank You	1	1	J	1			

# **CONSENT LETTER**

### **Title of research project:**

Measuring Service Quality Delivery at Impendle Local Municipality in KwaZulu-Natal

### Name and Position of Researcher:

I David Postgraduate student, School of Management, IT and Governance, University of KwaZulu-Natal.

### CONSENT FORM

I, \_\_\_\_\_, confirm that I have read the information sheet that describes this study and have had an opportunity to ask questions so as to understand the purpose of the study.

I understand that my participation is voluntary and that I am free to withdraw at any time without giving any reason.

I understand that if I do not wish to answer any or all of the questions I may take a break or leave the interview at any time.

I understand that if I have any questions or concerns about my rights as a study participant, or if I am concerned about an aspect of the study or the researchers then I may contact:

### Mrs Mariette Snyman

Humanities and Social Science Ethics (HSSREC) Research Office, Govan Mbeki Building, Westville Campus, Private Bag X54001, DURBAN 4000 Tel: 031 260 8350 **Snymanm@ukzn.ac.za** 

I am aware that any information I provide will be treated in the strictest confidence.

I agree to take part in an audio-recorded interview. I give permission for brief extracts of my interview to be used for research purposes with strict adherence to anonymity.		Please tick box Yes No
Signature of participant:	Date:	
Signature of witness:(where applicable)	Date:	
Signature of translator:(where applicable)	Date:	

### **DECLARATION LETTER**

This is to declare that I, **Vusumuzi David Mkhwnazi** undertake to ensure that the privacy of the respondents will be protected. I will not use the participants' name in any part of this research report. Any information received in this study will be coded and securely stored. When the study is completed, all the codes relating to the participants will be destroyed.

I also confirm that participants have the right to withdraw from the study at any point without any negative consequences.

# MASTERS DISSERTATION

**ORIGINALITY REPORT** 

9% SIMILARITY IND	8% EX INTERNET SOURC	1% ES PUBLICATIONS	5% STUDENT PAPERS
PRIMARY SOURCES	;		
1 dspa Internet	Ce.NWU.AC.ZA Source		<1
2 WWW Internet	<b>jkuat.ac.ke</b> <sup>Source</sup>		<1
3 uir.ur	<b>isa.ac.za</b> <sup>Source</sup>		<1
4 WWW. Internet S	saibw.co.za		<1
5 ir.dut.			<1
6 nrl.no	rthumbria.ac.uk		<1
7 gbata Internet S	-		<1
8 dspac	e.abahlali.org:808	30	<1
9 Subm	itted to Mancosa		<1

22	www.kimba.ku.ac.th	<1%
23	docplayer.net Internet Source	<1%
24	Submitted to Segi University College Student Paper	<1%
25	www.emeraldinsight.com	<1%
26	Submitted to University of Westminster Student Paper	<1%
27	Submitted to The University of the West of Scotland Student Paper	<1%
28	Submitted to University of Gloucestershire Student Paper	<1%
29	www.mtk.ut.ee Internet Source	<1%
30	repository.up.ac.za	<1%
31	pure.ltu.se Internet Source	<1%
32	chss.uonbi.ac.ke Internet Source	<1%

		<b>&lt;1</b> %
45	Submitted to Durban University of Technology Student Paper	<1%
46	Submitted to University of Strathclyde Student Paper	<1%
47	Submitted to Chester College of Higher Education Student Paper	<1%
48	www.ohiolink.edu Internet Source	<b>&lt;1</b> %
49	Submitted to Universiti Teknologi MARA Student Paper	<1%
50	Isaac Khambule. "The role of Local Economic Development Agencies in South Africa's developmental state ambitions", Local Economy: The Journal of the Local Economy Policy Unit, 2018 Publication	<1%
51	erepo.usiu.ac.ke Internet Source	<1%
52	www.scientiasocialis.lt Internet Source	<1%
53	aut.researchgateway.ac.nz	<1%

Student	Pa	per
---------	----	-----

64	Student Paper	<1%
65	tiikm.com Internet Source	<1%
66	businessperspectives.org	<1%
67	Submitted to University of Surrey Roehampton Student Paper	<1%
68	openair.rgu.ac.uk Internet Source	<1%
69	bura.brunel.ac.uk Internet Source	<1%

Exclude quotes	On	Exclude matches	< 10 words
Exclude bibliography	On		