

Synthesis of ketones through aerobic transition metal-catalyzed cross-coupling of thioesters

Submitted in fulfilment of the required for the degree of
Master of Science



Faculty of Agriculture, Engineering and Science
School of Chemistry and Physics
University of KwaZulu-Natal
Pietermaritzburg Campus
South Africa

by

Zabenguni Zakithi Mthombathi
BSc honours (UKZN)

Supervisor: Dr S Sithebe

June 2021

Thesis declaration

The experimental work described in this dissertation was carried out in the School of Chemistry and Physics, University of KwaZulu-Natal, Pietermaritzburg campus, under the supervision of Dr. S. Sithebe.

These studies represent original work by the author and have not otherwise been submitted by any candidate for any degree.

Signed  abenguni Zakithi Mthombothi(Candidate)

Signed  Dr Siphamandla Sithebe (Supervisor)

Abstract

Asymmetric diaryl ketones are an important class of compounds in organic chemistry due to their presence in natural products, synthesis, cosmetics as well as in biological active compounds. The aim of this project was to expand the scope of thiophilic metal carboxylates catalysts that can be applied to the aerobic Liebeskind-Srogl cross coupling reaction between various thioesters and phenylboronic acids. Thioesters bearing electron neutral, withdrawing and donating groups were successfully synthesized in yields ranging from 35 to 54% Xcv. The electron neutral thioester was used in the optimization of the aerobic Liebeskind-Srogl reaction and CuMeSal proved to be the most effective catalyst in this protocol. CuMeSal was applied in the aerobic synthesis of the asymmetric diaryl ketones bearing a wide range of functional groups including CF₃, SMe, OMe and F yielding up to 65% in 24hrs.

Aerobic Liebeskind-Srogl cross-coupling reaction was applied in the successful synthesis of chalcones, through the coupling of commercially available phenylboronic acids with previously synthesised thioesters catalysed by CuMeSal in DMF for 24hrs, furnishing desired products in poor to excellent yields 26-89%.

Acknowledgements

I would like to thank my supervisor Dr Siphamandla Sithebe for the motivation and encouragement as well as for his support both academically and financially .

I would like to thank the School of Chemistry and Physics for granting me the opportunity to further my postgraduate studies.

I would like to thank my siblings Gawula Mthombothi and Simphiwe Jhamba as well as my brother-in-law Tafara Jhamba for all their support.

Lastly, I would like to thank my Warren Lab colleagues for the uplifting conversations and for their help.

Contents

Thesis declaration	2
Abstract	3
Acknowledgements	4
List of Abbreviations	7
List of Figures	9
List of Tables	10
Chapter 1:Introduction:	11
1.2 References	14
Chapter 2: Literature review	17
2.1 Introduction	17
2.2 Liebeskind-Srogl Cross-coupling Reaction	25
2.3 Aims and objectives	33
2.4 References	34
Chapter 3 :Results and Discussion.....	40
3.1 Synthesis of Thioesters.....	40
3.1.1 The synthesis of thioesters.....	41
3.1.2 Synthesis of S-(2- (tert-butylcarbamoyl) phenyl) benzothioate	42
3.1.3 Synthesis of S-(2-(tert-butylcarbamoyl)phenyl) 4-methylbenzothioate.....	45
3.2.1 Synthesis of Benzophenone.....	50
3.2.2 The synthesis of phenyl(4-(trifluoromethyl)phenyl) methanone.....	55
3.2.3 Synthesis of (4-methoxyphenyl) (4-(trifluoromethyl)phenyl) methanone	57
3.3 Aerobic , Cu-catalysed synthesis of Chalcones	66
3.3.1 Synthesis of (E-) 1,3-Diphenyl-2-propen-1-one.....	68
3.3.2 Synthesis of (E)-3-phenyl-1-(p-tolyl)prop-2-en-1-one.....	70
3.3.3 Synthesis of (1E,4E)-1,5-diphenylpenta-1,4-dien-3-one.....	72
3.4 Conclusion.....	82
3.5 Future work	83
3.6 References	84
Chapter 4 :Experimental	87
4.1 Chemical and Instrumental Information	87
4.2 Synthesis of Thioesters.....	87
4.2.1 Synthesis of S-(2- (tert-butylcarbamoyl) phenyl) benzothioate (68).....	88
4.2.2 Synthesis of S-(2-(tert-butylcarbamoyl) phenyl) 2-fluorobenzothioate (69)	88

4.2.3	Synthesis of S-(2-(tert-butylcarbamoyl) phenyl) 4-methylbenzothioate (70)	89
4.2.4	Synthesis of (E)-S-(2-(tert-butylcarbamoyl) phenyl) 3-phenylprop-2-enethioate (71).....	89
4.2.5	Synthesis of S-(2-(tert-butylcarbamoyl) phenyl) 4-methoxybenzothioate (72)	90
4.3	Synthesis of Ketone.....	90
4.3.1	General procedure B	90
4.3.2	Synthesis of Benzophenone (26)	90
4.3.3	Synthesis of phenyl(4-(trifluoromethyl)phenyl) methanone (75)	91
4.3.4	Synthesis of (4-(methylthio)phenyl) (phenyl)methanone (81).....	91
4.3.5	Synthesis of (4-methoxyphenyl) (phenyl)methanone (78).....	91
4.3.6	Synthesis (2-fluorophenyl) (phenyl)methanone (86)	92
4.3.7	Synthesis (2-fluorophenyl) (4-(trifluoromethyl)phenyl) methanone (87)	92
4.3.8	Synthesis of (2-fluorophenyl) (4-methoxyphenyl) methanone (88).....	93
4.3.9	Synthesis of p-tolyl(4-(trifluoromethyl)phenyl) methanone (84).....	93
4.3.10	Synthesis of phenyl(p-tolyl) methanone (83)	94
4.3.11	Synthesis of (4-methoxyphenyl) (p-tolyl) methanone (85)	94
4.3.12	Synthesis of (4-methoxyphenyl) (4-(trifluoromethyl)phenyl) methanone (87)	95
4.4	Synthesis of Chalcones.....	95
4.4.1	Synthesis of (E-) 1,3-Diphenyl-2-propen-1-one (91)	95
4.4.2	Synthesis of (E)-1-(2-fluorophenyl)-3-phenylprop-2-en-1-one (101).....	96
4.4.3	Synthesis of (E)-3-phenyl-1-(p-tolyl) prop-2-en-1-one (103)	96
4.4.4	Synthesis of (E)-1-(2-fluorophenyl)-3-(p-tolyl) prop-2-en-1-one (102)	97
4.4.5	Synthesis of (E)-3-(4-methoxyphenyl)-1-(p-tolyl) prop-2-en-1-one (104)	97
4.4.6	Synthesis of (E-) 1,3-Diphenyl-2-propen-1-one (91)	98
4.4.7	Synthesis of (1E,4E)-1,5-diphenylpenta-1,4-dien-3-one (96)	98
4.4.8	Synthesis of (E)-3-phenyl-1-(4-(trifluoromethyl) phenyl) prop-2-en-1-one (92) ...	99
4.5	Synthesis of Thioether.....	99
4.5.1	Synthesis of N-(tert-butyl)-2-(phenylthio)benzamide (73)	99
4.5.2	Synthesis of N-(tert-butyl)-2-((4-(trifluoromethyl)phenyl) thio) benzamide (76).....	100
4.5.3	Synthesis of (E)-N-(tert-butyl)-2-(styrylthio)benzamide (97).....	100
4.5.3	Synthesis of N-(tert-butyl)-2-((4-(methylthio)phenyl) thio) benzamide (82)	101
4.5.4	Synthesis of N-(tert-butyl)-2-((4-methoxyphenyl) thio) benzamide (79)	101
4.5.5	Synthesis of (E)-N-(tert-butyl)-2-((4-methoxystyryl) thio) benzamide (100).....	102
4.6	References	Error! Bookmark not defined.
Appendix	104

List of Abbreviations

Cu	Copper
Zn	Zinc
Ag	Silver
DMF	Dimethylformamide
AlCl ₃	Aluminium Chloride
FeCl ₃	Iron Chloride
HCl	Hydrochloric acid
Ga(OTf) ₃	Gallium(III) trifluoromethanesulfonate
MeNO ₂	Nitromethane
Yb(OTf) ₃	Ytterbium(III) trifluoromethanesulfonate
Eu(NTf) ₃	Indium(III)tris(trifluoromethanesulfonimide
THF	Tetrahydrofuran
Fe(acac) ₃	Tris(acetylacetonato) iron(III)
CO	Carbon Monoxide
Pd(PPh ₃) ₄	Tetrakis(triphenylphosphine)palladium(0)
DPPP	1,3-Bis(diphenylphosphino)propane
AgNO ₃	Silver nitrate
Et ₂ O	Diethyl ether
CH ₂ Cl ₂	Dichloromethane
TEA	Triethylamine
Pd(OAc) ₂	Palladium acetate
PPh ₃	Triphenylphosphine

K_2CO_3	Potassium Carbonate
Et_3N	Triethylamine
$PdCl_2$	Palladium Chloride
Na_2CO_3	Sodium Carbonate
CuTC	Copper(I) thiophene-2-carboxylate
$P(OEt)_3$	Triethyl phosphite
$CsCO_3$	Caesium carbonate
$Pd(MeCN)_2Cl_2$	Bis(acetonitrile)palladium dichloride
TBAF	Tetra-n-butylammonium fluoride
$P(2-furyl)_3$	Tri-2-furanylphosphine
CuMeSal	Copper(I) 3-methylsalicylate
$SOCl_2$	Thionyl Chloride
ESI	Electrospray ionization
1H NMR	Proton nuclear magnetic resonance
^{13}C NMR	Carbon nuclear magnetic resonance
^{19}F NMR	Fluorine nuclear magnetic resonance
$Cu(acac)_2$	Copper acetyl acetate
$Zn(OAc)_2$	Zinc Acetate
$Ag(C_7H_5O_2)$	Silver Benzoate
$Pd_2(dba)_3$	Tris(dibenzylideneacetone)dipalladium(0)

List of Figures

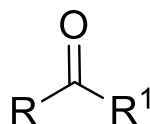
Figure 1: Ketone structure	11
Figure 2: Examples of Asymmetric Ketones	11
Figure 3 : Synthesized Thioesters	13
Figure 4: Examples of Substituted Aromatic Ketones.....	17
Figure 5 :Cu (I) co-factors	25
Figure 6: The ¹ H NMR of compound 68	43
Figure 7: The ¹³ C NMR of compound 68	44
Figure 8: LCMS spectrum of compound 68	45
Figure 9: The ¹ H NMR of compound 70	46
Figure 10: The ¹³ C NMR of compound 70	47
Figure 11 : LCMS spectrum of compound 70	47
Figure 12: Prepared thioesters	48
Figure 13: ¹ H NMR spectrum for compound 5	51
Figure 14 : ¹³ C NMR spectrum for compound 5	52
Figure 15: ¹ H NMR spectrum for compound 73	53
Figure 16: ¹³ C NMR spectrum for compound 73.....	55
Figure 17: ¹ H NMR spectrum for compound 75	56
Figure 18: ¹ H NMR spectrum for compound 76	57
Figure 19: ¹ H NMR spectrum for compound 77	59
Figure 20: ¹³ C NMR spectrum for compound 77	60
Figure 21: Examples of Chalcones	67
Figure 22: ¹ H NMR spectrum for compound 78	69
Figure 23: ¹³ C NMR spectrum for compound 78	70
Figure 24: ¹ H NMR spectrum for compound 103.....	72
Figure 25: ¹ H NMR spectrum for compound 80	74
Figure 26: ¹³ C NMR spectrum for compound 80.....	75

List of Tables

Table 1: Optimisation of reaction conditions.....	49
Table 2: Aerobic, copper-catalyzed acylation reactions of phenylboronic acids with thioesters	61
Table 3 : :Summary of Aerobic Copper-Catalysed Cross-Coupling Reactions	76

Chapter 1:Introduction:

Ketones are organic compounds consisting of a carbonyl group (C=O) bonded to two alkyl or aryl groups (**Figure 1**)¹. Ketones are an important class of organic compounds due to their functionality, ubiquity in nature as well as their frequent use in the pharmaceutical, cosmetic and textile industry².



R, R¹ = alkyl, aryl

Figure 1: Ketone structure

Unsymmetrical ketone moieties have received increasing attention because of their application in cosmetics, the food industry³, their presences in natural products⁴ and for exhibiting several biological⁵ and pharmacological activities⁶. For example, benzophenone derivatives such as Macurin and Vismiapheone, isolated from the stems of the *Garcinia multiflora*⁷ and *Vismia cayennensis* plants⁸ exhibit cytotoxic, antiviral and antioxidative activities^{7,8}.



Figure 1: Examples of Asymmetric Ketones

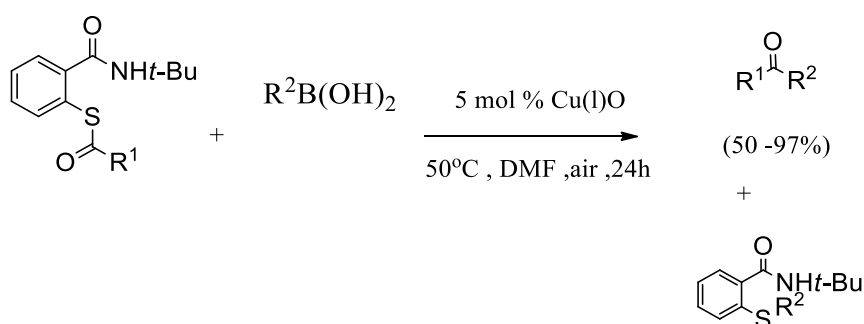
Due to their broad applications, a lot of research has focused on finding milder and more environmentally friendly methods on ketone synthesis in high yields. The traditional method applied to synthesise aryl ketones is the conversion of carboxylic acid derivatives following different routes such as Friedel-Crafts acylation⁹, the use of organometallics (Grignard reagents)¹⁰ as well as carbonylation¹¹. These reactions, however, have shown several drawbacks such as the use of toxic and corrosive reagent¹², the requirement of extreme reaction temperatures and production of harsh by-products¹⁰.

The palladium-catalysed Suzuki-Miyaura cross-coupling reaction, known for its effectiveness, has become the most frequently used reaction for the synthesis of C-C bonds¹³. The Suzuki-

Miyaura cross-coupling reaction is favoured because of its mild reaction conditions, the commercial availability of boronic acids (which are environmentally safer than other organometallic reagents), and the easy handling and removal of boron containing by-products¹⁴. This palladium catalysed protocol involves the coupling of organoboron compounds with aryl, alkenyl or alkynyl halide in the presence of a base to produce desired product¹⁵.

This method does have its disadvantages, an example being the use of limitedly available, unstable and base sensitive triflates or organic halides as electrophiles¹⁶. To combat these issues, Liebeskind and Srogl reported on sulfur-based compounds that could be used as alternative electrophiles due to their stability, ubiquity in natural products and biological molecules¹⁷.

The Liebeskind-Srogl reaction is a palladium catalysed, Cu(I) carboxylate-mediated cross-coupling of boronic acid with thioesters to form desired ketone¹⁷. Villabos, Srogl and Liebeskind expanded on the aforementioned reaction and reported on a copper-templated coupling of boronic acid with a thioester under aerobic conditions referred to as the *Second generation* Liebeskind-Srogl cross-coupling reaction (**Scheme 1**)¹⁸.



Scheme 1 : Second generation Liebeskind-Srogl cross-coupling reaction

Throughout the years researchers have mainly focused on Cu^I complexes (Chapter 2) as suitable catalysts in the aerobic Liebeskind-Srogl reaction. This assumption is based on previously reported methods as well as the principle of the Hard-Soft Acid Base theory, which reasons those soft acids such as Cu, Zn and Ag can form bonds with soft bases i.e., Sulphur. However, no methods have reported on the use of Zn and Ag carboxylates in the Aerobic, Transition-metal mediated Liebeskind-Srogl cross-coupling reaction. This allowed us to investigate whether other thiophilic carboxylates would be suitable as catalysts in this protocol.

Different thioesters were synthesized following previously reported methods^{18,19} (**Figure 3**) (in Chapter 3) and were used in the optimization of the method. The optimized method was

applied in the coupling of boronic acids bearing electron-neutral, electron-donating and electron-withdrawing substituents with various thioesters to furnish asymmetric ketones and chalcones in poor to moderate yields.

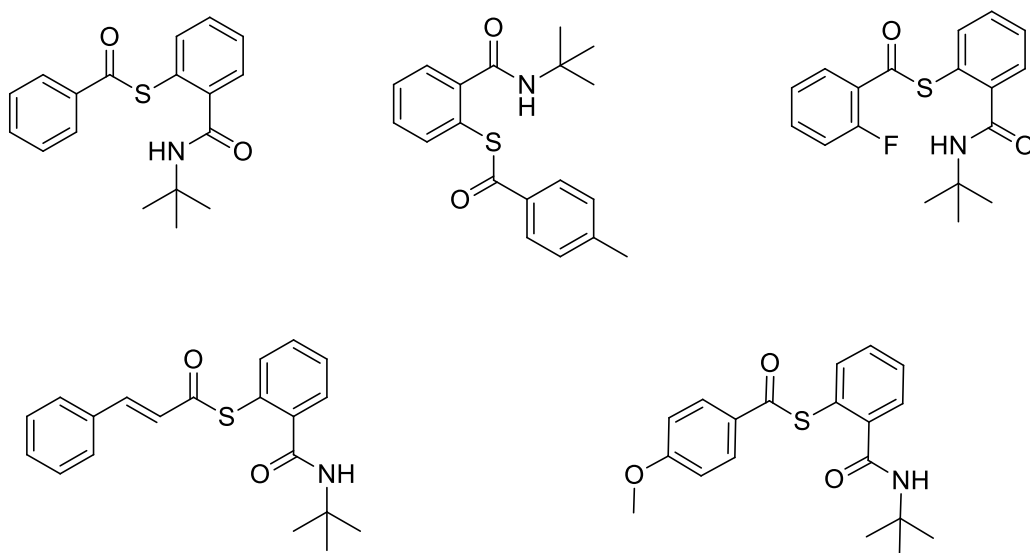


Figure 2 : Synthesized Thioesters

1.2 References

- (1) Bruice, P. Y. *Bruice, Organic Chemistry / Pearson*, 7th ed.; Pearson, 2014.
- (2) Chen, C.; Liu, P.; Luo, M.; Zeng, X. Kumada Arylation of Secondary Amides Enabled by Chromium Catalysis for Unsymmetric Ketone Synthesis under Mild Conditions. *ACS Catal.* **2018**, 8 (7), 5864–5868. <https://doi.org/10.1021/acscatal.8b01380>.
- (3) Mademtzoglou, D.; Akmoutsou, P.; Kounatidis, I.; Franzios, G.; Drosopoulou, E.; Vokou, D.; Mavragani-Tsipidou, P. Applying the Drosophila Wing Spot Test to Assess the Genotoxic Impact of 10 Essential Oil Constituents Used as Flavouring Agents or Cosmetic Ingredients. *Flavour Fragr. J.* **2011**, 26 (6), 447–451. <https://doi.org/10.1002/ffj.2081>.
- (4) Baggett, S.; Mazzola, E. P.; Kennelly, E. J. The Benzophenones: Isolation, Structural Elucidation and Biological Activities. *Stud. Nat. Prod. Chem.* **2005**, 32 (PART L), 721–771. [https://doi.org/10.1016/S1572-5995\(05\)80067-5](https://doi.org/10.1016/S1572-5995(05)80067-5).
- (5) Minami, H.; Kinoshita, M.; Fukuyama, Y.; Kodama, M.; Yoshizawa, T.; Sugiura, M.; Nakagawa, K.; Tago, H. Antioxidant Xanthones from *Garcinia Subelliptica*. *Phytochemistry* **1994**, 36 (2), 501–506. [https://doi.org/10.1016/S0031-9422\(00\)97103-6](https://doi.org/10.1016/S0031-9422(00)97103-6).
- (6) Romines, K. R.; Freeman, G. A.; Schaller, L. T.; Cowan, J. R.; Gonzales, S. S.; Tidwell, J. H.; Andrews, C. W.; Stammers, D. K.; Hazen, R. J.; Ferris, R. G.; Short, S. A.; Chan, J. H.; Boone, L. R. Structure-Activity Relationship Studies of Novel Benzophenones Leading to the Discovery of a Potent, next Generation HIV Nonnucleoside Reverse Transcriptase Inhibitor. *J. Med. Chem.* **2006**, 49 (2), 727–739. <https://doi.org/10.1021/jm050670l>.
- (7) Ito, C.; Itoigawa, M.; Miyamoto, Y.; Onoda, S.; Sundar Rao, K.; Mukainaka, T.; Tokuda, H.; Nishino, H.; Furukawa, H. Polyprenylated Benzophenones from *Garcinia Assigu* and Their Potential Cancer Chemopreventive Activities. *J. Nat. Prod.* **2003**, 66 (2), 206–209. <https://doi.org/10.1021/np020372g>.
- (8) Fuller, R. W.; Westergaard, C. K.; Collins, J. W.; Cardellina, J. H.; Boyd, M. R. Vismiaphenones D-G, New Prenylated Benzophenones from *Vismia Cayennensis*. *J. Nat. Prod.* **1999**, 62 (1), 67–69. <https://doi.org/10.1021/np980152w>.

- (9) Raja, E. K.; Deschepper, D. J.; Nilsson Lill, S. O.; Klumpp, D. A. Friedel-Crafts Acylation with Amides. *J. Org. Chem.* **2012**, 77 (13), 5788–5793. <https://doi.org/10.1021/jo300922p>.
- (10) Sato, F.; Inoue, M.; Oguro, K.; Sato, M. Preparation of Ketones by Direct Reaction of Grignard Reagents with Acid Chlorides in Tetrahydrofuran. *Tetrahedron Lett.* **1979**, 20 (44), 4303–4306. [https://doi.org/10.1016/S0040-4039\(01\)86573-4](https://doi.org/10.1016/S0040-4039(01)86573-4).
- (11) Liang, B.; Huang, M.; You, Z.; Xiong, Z.; Lu, K.; Fathi, R.; Chen, J.; Yang, Z. Pd-Catalyzed Copper-Free Carbonylative Sonogashira Reaction of Aryl Iodides with Alkynes for the Synthesis of Alkynyl Ketones and Flavones by Using Water as a Solvent. *J. Org. Chem.* **2005**, 70 (15), 6097–6100. <https://doi.org/10.1021/jo050498t>.
- (12) Heravi, M. M.; Zadsirjan, V.; Saedi, P.; Momeni, T. Applications of Friedel-Crafts Reactions in Total Synthesis of Natural Products. *RSC Advances*. Royal Society of Chemistry November 28, **2018**, 40061–40163. <https://doi.org/10.1039/C8RA07325B>.
- (13) Hussain, I.; Capricho, J.; Yawer, M. A. Synthesis of Biaryls via Ligand-Free Suzuki–Miyaura Cross-Coupling Reactions: A Review of Homogeneous and Heterogeneous Catalytic Developments. *Advanced Synthesis and Catalysis*. Wiley-VCH Verlag November 3, **2016**, 3320–3349. <https://doi.org/10.1002/adsc.201600354>.
- (14) Suzuki, A. Cross-Coupling Reactions via Organoboranes. *Journal of Organometallic Chemistry*. Elsevier July 1, **2002**, 83–90. [https://doi.org/10.1016/S0022-328X\(02\)01269-X](https://doi.org/10.1016/S0022-328X(02)01269-X).
- (15) Buchspies, J.; Szostak, M. Recent Advances in Acyl Suzuki Cross-Coupling. *Catalysts* **2019**, 9 (1), 53. <https://doi.org/10.3390/catal9010053>.
- (16) Prokopcová, H.; Kappe, C. O. The Liebeskind-Srogl C-C Cross-Coupling Reaction. *Angewandte Chemie - International Edition*. Wiley-VCH Verlag March 16, **2009**, 2276–2286. <https://doi.org/10.1002/anie.200802842>.
- (17) Liebeskind, L. S.; Srogl, J. Thiol Ester-Boronic Acid Coupling. A Mechanistically Unprecedented and General Ketone Synthesis [18]. *Journal of the American Chemical Society*. American Chemical Society November 15, **2000**, 11260–11261. <https://doi.org/10.1021/ja005613q>.
- (18) Villalobos, J. M.; Srogl, J.; Liebeskind, L. S. A New Paradigm for Carbon-Carbon Bond

- Formation: Aerobic, Copper-Templated Cross-Coupling. *J. Am. Chem. Soc.* **2007**, *129* (51), 15734–15735. <https://doi.org/10.1021/ja074931n>.
- (19) Leggio, A.; Belsito, E. L.; De Luca, G.; Di Gioia, M. L.; Leotta, V.; Romio, E.; Siciliano, C.; Liguori, A. One-Pot Synthesis of Amides from Carboxylic Acids Activated Using Thionyl Chloride. *RSC Adv.* **2016**, *6* (41), 34468–34475. <https://doi.org/10.1039/c5ra24527c>.

Chapter 2: Literature review

2.1 Introduction

Transition metal catalyzed cross-coupling reactions are amongst the most powerful tools for the construction of complex organic compounds from simple commercially available precursors¹. The synthesis of simple and complex biologically active organic compounds such as ketones, biaryl and functional materials heavily rely on transition metal catalyzed C-C bond cross-coupling reactions². The development of synthetic procedures capable of introducing acyl functional groups to construct carbonyl organic compounds especially ketones are of great importance. Substituted aromatic ketones are of particularly important as they are building blocks present in many natural products and biologically active pharmaceutical compounds such as Sulisobenzone³, s-Ketoprofen⁴ and Sofalcone⁵. (Figure 4)

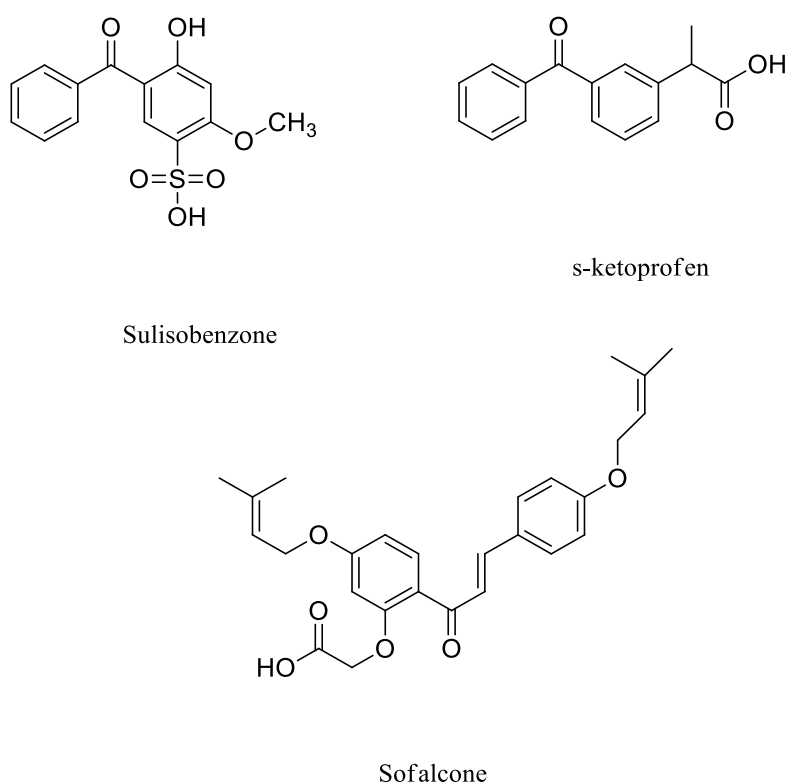
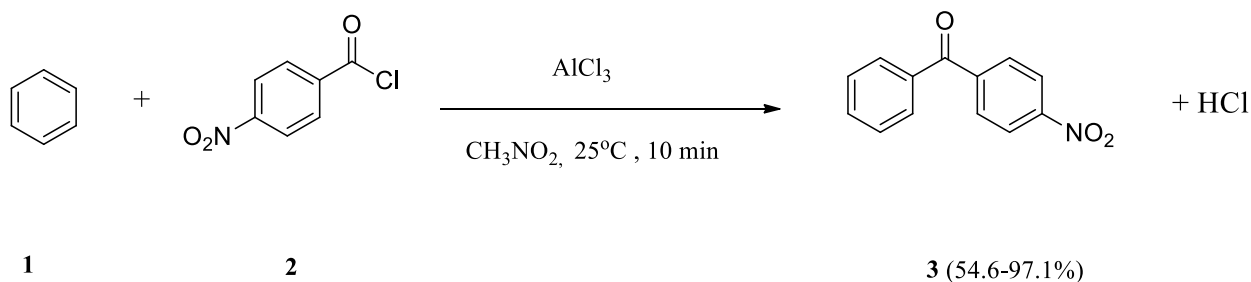


Figure 4: Examples of Substituted Aromatic Ketones

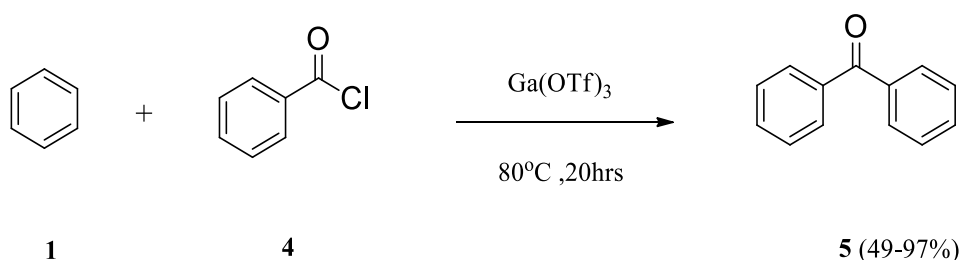
Due to the importance of ketones, there are several procedures reported in literature on the preparation of ketones including various oxidation process such as Friedel-Crafts acylation and reactions that make use of different organometallic reagents as nucleophiles. Friedel-Craft acylation is one of the oldest carbon-carbon bond forming reactions⁶ which involves the reaction of nucleophilic benzene derivatives(1) with electrophilic acyl chlorides(2) in the

presence of a strong Lewis acid catalyst, usually AlCl_3 or FeCl_3 , to produce ketone (**3**) (**Scheme 2**)⁷. Although Friedel-Crafts acylation produces ketones in moderate to excellent yields there are several drawbacks associated with this reaction such as the use of corrosive and polluting Lewis acids⁸ which usually have to be added in excess⁹, harsh reaction conditions¹⁰ and production of corrosive HCl by-products¹¹.



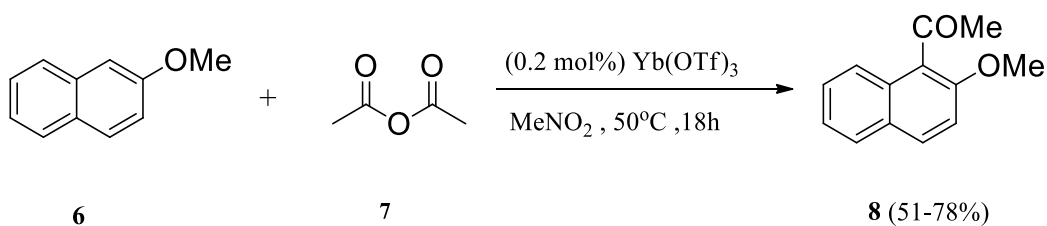
Scheme 2

To overcome the use of a harmful and corrosive catalyst (AlCl_3 or FeCl_3), environmentally friendly lanthanide trifluoromethanesulfonates are used as catalysts¹². Prakash and co-workers developed a method for the acylation of aromatic compounds (**1**) with benzoyl chloride (**4**) in the presence of a catalytic amount of gallium trifluoromethanesulfonates to produce desired products (**5**) in moderate to good yield. Unlike AlCl_3 , gallium trifluoromethanesulfonates is not water sensitive and can be recovered from an aqueous solution after drying. The catalyst can be used several times without any loss in catalytic activity (**Scheme 3**)¹³.



Scheme 3

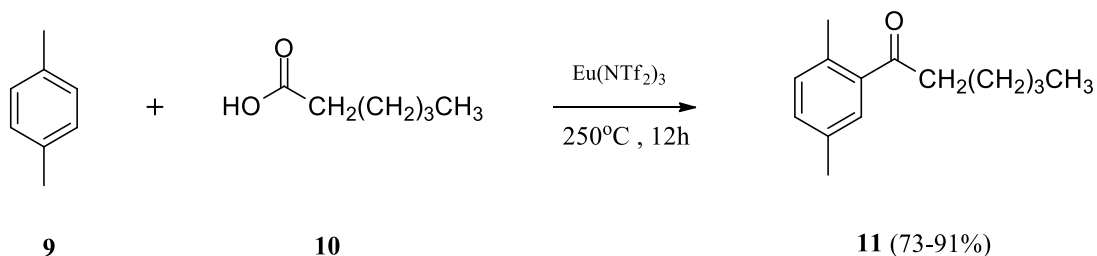
The use of acyl chlorides as nucleophiles also presented some limitations as they are easily hydrolysed to carboxylic acids in the presence of water. To overcome this obstacle, Kawada and co-workers used more stable acid anhydrides as acylating agents instead of acyl chlorides¹⁴. 2-Methoxynaphthalene (**6**) is acylated by acetic anhydride (**7**) in the presence of catalytic amount of ytterbium trifluoromethanesulfonates in MeNO_2 producing the desired products (**8**) in moderate to good yield (**Scheme 4**)¹⁴.



Scheme 4

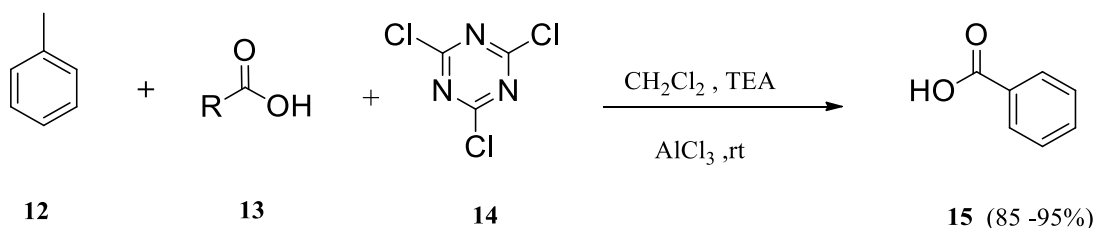
$\text{Yb}(\text{OTf})_3$ is ineffective in the acylation of unsubstituted benzene derivatives, however, it is effective when benzene derivatives with electron-donating groups are used as nucleophiles. $\text{Yb}(\text{OTf})_3$ is not water sensitive as it can be reused more than two times while maintaining its catalytic activity ¹⁴.

In an attempt to synthesize ketones from Friedel-Crafts acylation, Kwamura and co-workers developed a procedure which uses aliphatic carboxylic acid as electrophiles. In these reactions, a range of aliphatic carboxylic acids (**9**) are reacted with *p*-xylene derivatives (**10**) in the presence of $\text{Eu}(\text{NTf}_2)_3$ to produce desired ketones (**11**) in good yields (**Scheme 5**)¹⁵



Scheme 5

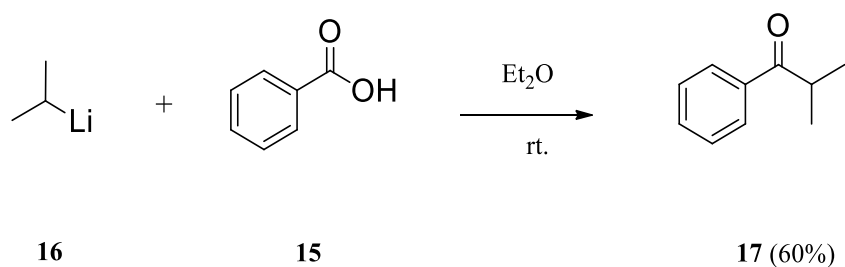
The use of high temperature of up to 250°C for 12 hours was however a concern. To improve on those reaction conditions, Kangani and co-workers developed an acylation reaction of toluene (**12**) with a carboxylic acid (**13**) in the presence of cyanuric chloride (**14**) at room temperature to give the desired product (**15**) in high yields (**Scheme 6**)¹⁶.



Scheme 6

The 1:1:1 molar reaction of cyanuric chloride, carboxylic acid, and triethylamine at room temperature results in an acid chloride which proceeds to acylate the toluene. This reaction make use of AlCl_3 as catalyst resulting in a HCl by-product which is buffered by the triethylamine ¹⁶.

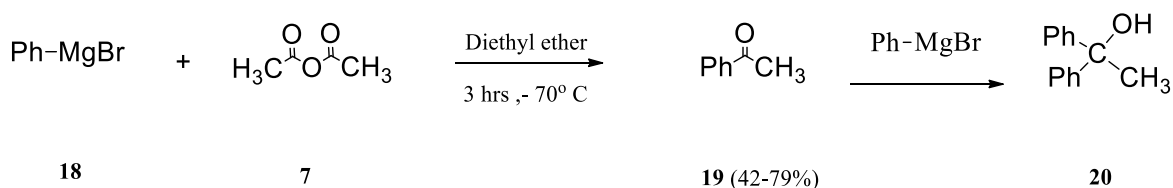
The synthesis of ketones is not only limited to using nucleophilic benzene derivatives as in Friedel-Crafts acylation. Organometallic reagents (**16**) can also be cross-coupled to carboxylic acid derivatives (**15**), producing ketones in good to excellent yields (**17**) (**Scheme 7**)¹⁷.



Scheme 7

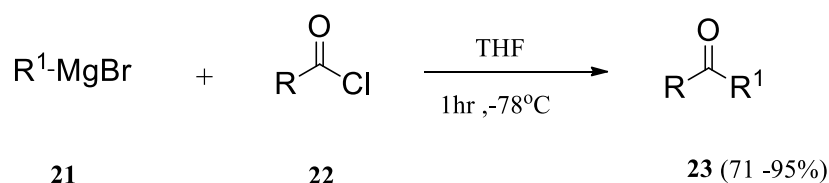
The first example of this kind of chemistry was invented by Freund when he demonstrated that the reaction of acyl chlorides with dimethyl and diethylzinc produced ketones¹⁸. Following this discovery, several other scientists disclosed that the organometallic compounds of copper¹⁹, cadmium²⁰, magnesium²¹, zinc²² and aluminium²⁰ are also effective nucleophiles when coupled with carboxylic acid derivatives. However, only the use of organomagnesium, organozinc and organocadmium reagents gave good to excellent yields ²³.

Organomagnesium halides also known as Grignard reagents are the most commonly used organometallic reagents due to their ease of preparation and broad application in organometallic and organic synthesis²⁴. Newman and co-workers reacted a Grignard reagent (**18**) with an ether solution of acetic anhydride (**7**) to give corresponding ketone (**19**) in moderate to high yields (**Scheme 8**)²⁵.



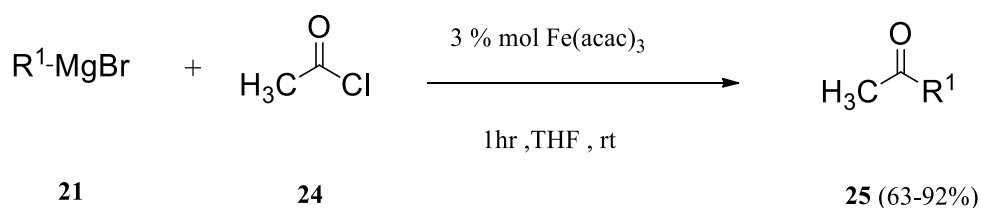
Scheme 8

The limitations of this protocol are the formation of tertiary alcohol (**20**) due to the Grignard reagent (**18**) reacting with the ketone (**19**) product. Sato and co-workers were able to overcome this problem through the slow addition of the Grignard reagent (**21**) in THF to excess acid chloride (**22**) in THF to give ketones (**23**) in almost quantitative yields (**Scheme 9**) and produced less than 1% of alcohols in most of the reactions²⁶. The use of THF as a solvent played a significant role in the suppression of alcohol side products because when the same reaction was carried out, using diethyl ether as the solvent, a higher percentage of alcohol by-products was formed²⁶.



Scheme 9

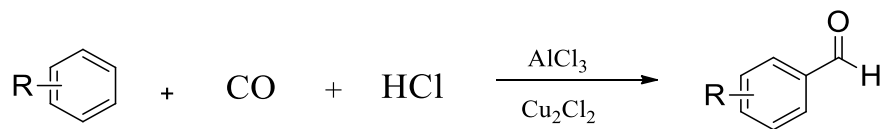
Even though the method reported by Sato and co-workers gave ketones in good to excellent yields it requires an excess amount of acid chloride and must be conducted at -78°C. Fiandanese and co-workers reported on an improved alternative reaction of 1 equiv of Grignard reagent (**21**) and acyl chloride (**24**) in the presence of Fe(acac)₃ at room temperature to give ketones (**25**) in good to excellent yields (**Scheme 10**)²⁷.



Scheme 10

The transition metal catalyzed cross-coupling reaction of organic electrophiles with organometallic reagents in the presence of carbon monoxide is a viable synthetic method for the preparation of unsymmetrical ketones²⁸. This method, known as carbonylation, is the reaction responsible for the introduction of a carbonyl group into a parent molecule as a

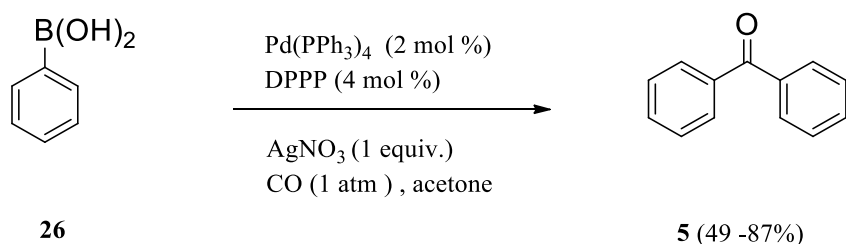
carbonyl source. Carbonylation reactions play an important role in industry as it is used to convert various bulk chemicals into a variety of useful products applicable in our everyday lives such as carboxylic acid, ketones, aldehydes etc²⁹. This transformation is attractive due to its simplicity, efficiency, economic viability and it gives desired product in excellent yields³⁰.



Scheme 11

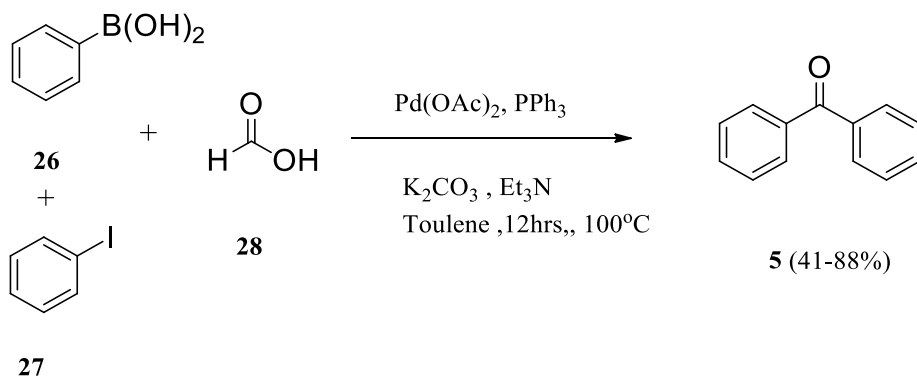
However, this transformation does have its limitations as it requires a constant rate of pressurized toxic carbon monoxide and high temperature³⁰.

Palladium catalysed carbonylation reactions are the most popular transition metal catalyzed synthesis of ketones initially pioneered by Heck and co-workers in the early 1970s³¹ and continued by Negishi and co-workers in the 1980s³². Continuing with the work reported by Heck, Li and co-workers recently described the treatment of phenylboronic acid (**26**) with CO at atmospheric pressure to give symmetrical diary ketones (**5**) (**Scheme 12**)³³. Usually, this reaction is conducted in the presence of two substrates, i.e. organoboronic acid and an acyl halide to get unsymmetrical ketones, however in this case symmetrical ketones were produced.



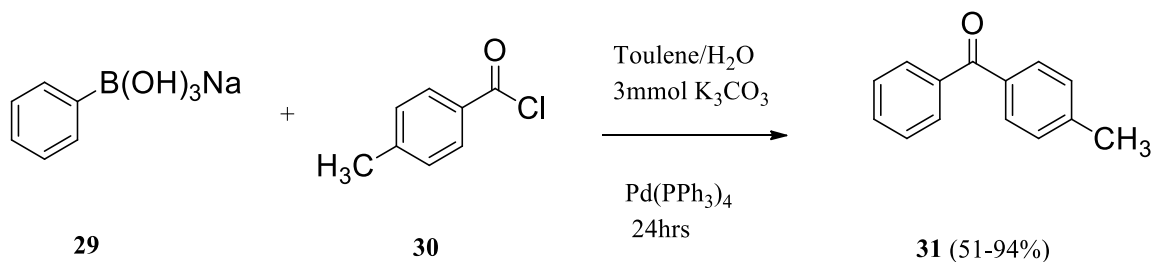
Scheme 12

The use of CO as a carbonyl source makes the operation and handling of carbonylation reaction unattractive as it is not user friendly, particularly in large industrial scales. As a result Qui and co-workers developed a CO free coupling of an aryl halide (**27**) and boronic acid (**26**) using formic acid (**28**) as CO source to produce desired diary ketones (**5**) in moderate to excellent yields (**Scheme 13**)³⁴.



Scheme 13

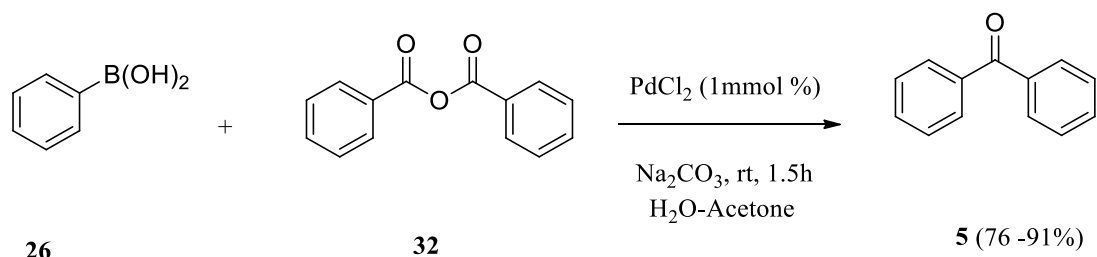
Pd-catalyzed Suzuki cross-coupling reactions of carboxylic acid derivatives with boronic acid or borate esters in the presence of excess amount of base, is also a well-known procedure for the synthesis of ketones particularly because the starting materials are readily available, non-toxic, and stable towards moisture. Hajipour and co-workers reported the Pd-catalyzed cross-coupling reaction of boronic acid derivatives (**29**) with acyl halides (**30**) to give the desired diaryl ketones (**31**) in excellent yields. (Scheme 14)³⁵.



Scheme 14

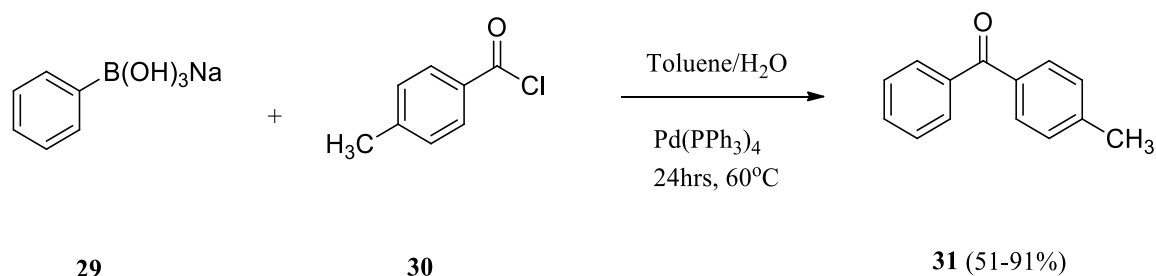
In the optimization of the method reported by Hajipour, 1 mmol of K_3CO_3 resulted in conversion of 89% but the use 3 mmol increased the conversion percentage to 94%³⁵.

The traditional Suzuki-Miyaura cross-coupling acylation reaction usually makes use of unstable acyl chlorides as electrophiles. As part of an ongoing development in finding more stable alternative electrophiles, a variety of acyl sources such as carboxylic anhydrides³⁶, carboxylic acids³⁷, amides³⁸ and thiol esters³⁹ have since been widely explored as potential acylating agents. Xin and co-workers reported on the Suzuki acylation reaction using benzoic anhydride as a electrophile³⁶. In this reaction, Xin reported that an excess amount of arylboronic acid (**26**) with 1 equivalent of benzoic anhydride (**32**) in the presence of Na_2CO_3 to produce the expected diaryl ketone (**5**) in quantitative yields (Scheme 15)³⁶.



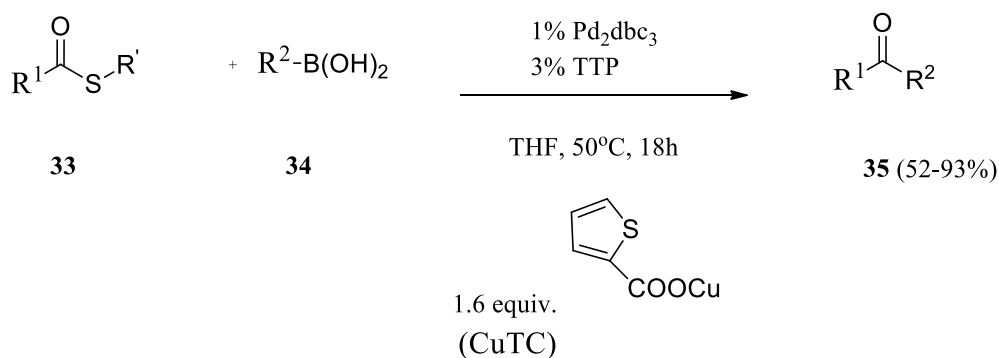
Scheme 15

Most Pd-catalyzed Suzuki- Miyaura cross-coupling reactions require a base to transform, *in-situ*, boronic acid to a better nucleophilic borate. The use of free base has however, proven to be problematic particularly when base sensitive substrates are reacted. An example of this is in the synthesis of 4-amino or 4-hydroxybenzophenone under basic conditions produces a complex mixture of by-products as a result of deprotonation of the hydroxyl or amino group leading to undesired products⁴⁰. To overcome this obstacle Sithebe *et al* developed a base free Suzuki-Miyaura acylation reaction in which activated borates (**29**) are reacted with acyl chlorides (**30**) at 60°C, furnishing ketones (**31**) in moderate to excellent yields. In this way, base sensitive amino and hydroxyl groups were catered for (**Scheme 16**)⁴¹.



Scheme 16

In the efforts to find a base-free transition metal-catalyzed cross-coupling method for the construction of C-C bond, Liebeskind and Srogl reported a mechanistically unique and unprecedented Pd-catalyzed Cu^{I} -carboxylate-mediated cross-coupling reaction between thioester (**33**) and boronic acid (**34**) to form ketones (**35**) in moderate to excellent yields (**Scheme 17**)⁴².



Scheme 17

2.2 Liebeskind-Srogl Cross-coupling Reaction

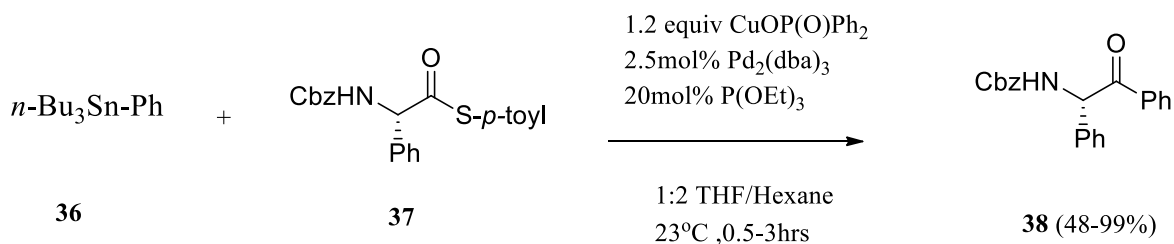
A key feature of the reaction is the requirement of stoichiometric amounts of thiophilic Cu^I carboxylates, such as CuTC, as metal cofactor. Over the years the scope of this reaction has been extended and subsequent studies have shown that commercially available Copper (I)-3-methylsalicylate and Copper(I) diphenylphosphinate can be used as metal cofactors in the cross-coupling reaction⁴³



Figure 5 :Cu (I) co-factors

Nucleophilic substrates in the Liebeskind-Srogl coupling are not only limited to the use of organoboron derivatives as over the years several other nucleophilic reagents such as organostannanes⁴⁴, arylsiloxanes as well as aryl organoindium have been reported as efficient nucleophiles in this cross-coupling reaction.

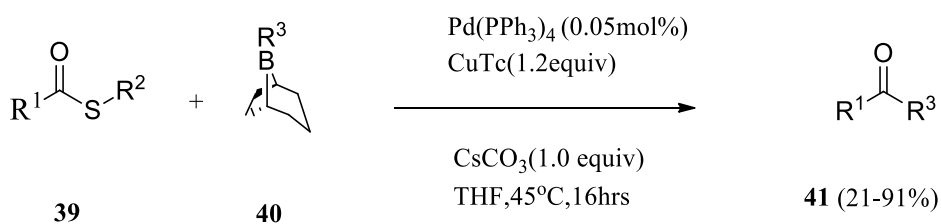
With the intention to synthesize *N*-protected α -amino ketones with high enantiopurity, Liebeskind and co-workers developed the Cu(I) diphenylphosphinate (CuDPP)-mediated, palladium-catalyzed coupling of a variety of aryl, heteroaryl and alkenyl substituted tri-*n*-butylorgannstannes (**36**) and α -amino acid thioesters (**37**) resulting in α -amino ketone products (**38**) in moderate to excellent yields (**Scheme 18**)⁴⁴.



Scheme 18

The viability of π -deficient heteroarylstannes is an advantage to this protocol compared to the related boronic acid systems⁴⁴.

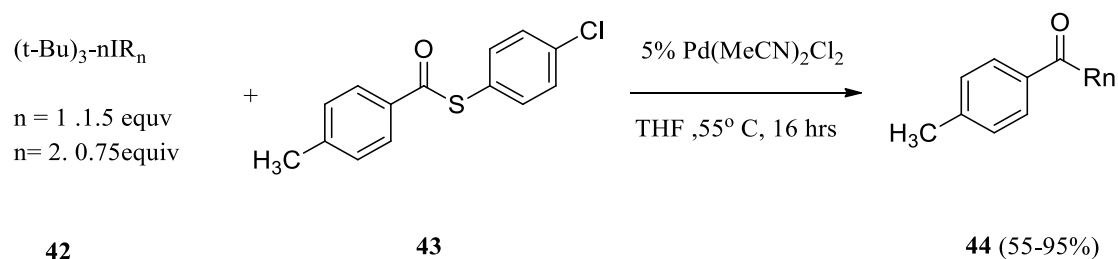
Breaking away from the conventional Liebeskind-Srogl cross-coupling reaction, Yu and co-workers reported the coupling of a thioester (**39**) and B-alkyl-9-BBN derivatives (**40**) in the presence of a base, CsCO_3 , resulting in desired alkyl-alkyl and aryl-alkyl ketones (**41**) in poor to excellent yields (**Scheme 19**)⁴⁵



Scheme 19

Yu and co-workers observed that the addition of 1 equiv. of CsCO_3 to the coupling of the thioester and B-alkyl-9-BBN derivatives significantly improved the yields of the products⁴⁵. According to Yu and co-workers a base is essential in this coupling as it activates the organoborane coupling partner. The presence of a base, however, reported to cause decomposition of the thioesters.

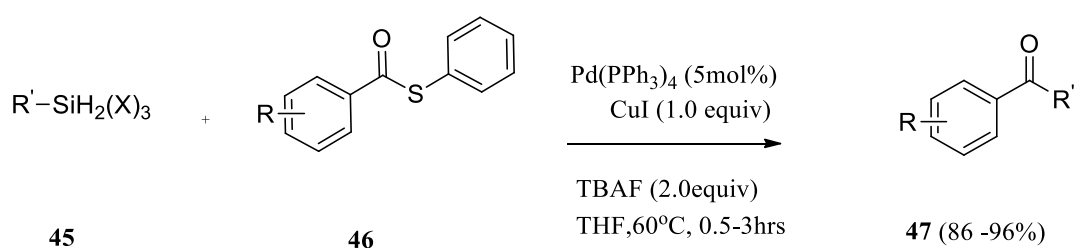
To overcome this challenge Fausett and co-workers reported that primary, secondary and aryl organoindium compounds (**42**) are more convenient nucleophiles when coupled with thioesters (**43**) because they don't have to be activated by a base to form desired ketones (**44**) in moderate to excellent yields (**Scheme 20**)⁴⁶.



Scheme 20

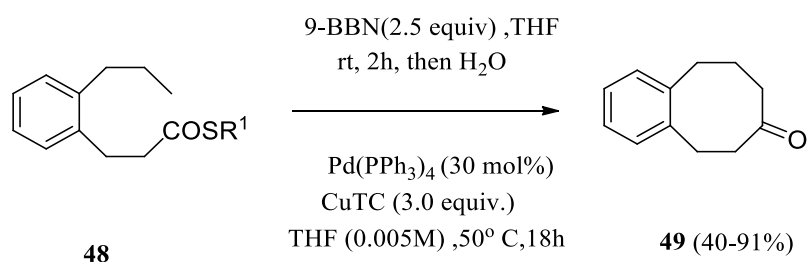
The Liebeskind-Srogl cross-coupling reaction typically requires a Cu co-catalyst to break the S-C bond but interestingly the Pd-catalyzed cross-coupling method reported by Fausett and co-workers is not Cu^I-mediated⁴⁵. Indium is thiophilic which means that the organoindium reagent is able to form a bond with the sulphur present in the thioester leading to the cleavage/breaking of the S-C bond and so no Cu co-catalyst is required for this step⁴⁶.

Over the years the expansion of the Liebeskind-Srogl coupling reaction scope has led to several reports of various organometals i.e., organotin, organoindium and organoboron, as efficient nucleophilic coupling partners. However, some of the organometallic are toxic, unstable, and difficult to prepare⁴⁷. In search of a more convenient and environmentally safe nucleophilic coupling partner, Van de Eycken's research group developed a so called Libeskind-Hiyama-type coupling reaction in which organosiloxane (**45**) is efficiently coupled with thioesters (**46**) furnishing desired ketones (**47**) in good to excellent yields (**Scheme 21**)⁴⁷.



Scheme 21

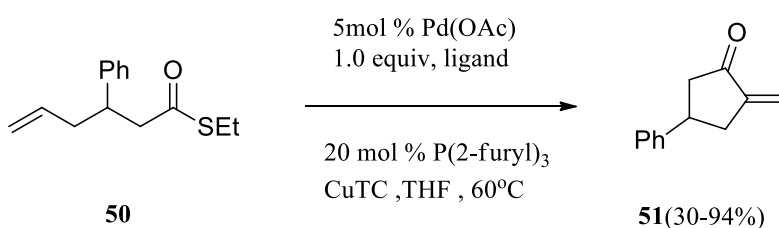
Nakada and co-workers were the first to report a one-pot hydroboration/intramolecular Liebeskind-Srogl cross-coupling reaction of ω -alkenyl thioester (**48**) with 9-BBN for the synthesis of medium-sized carbocyclic ketones (**49**) in moderate to excellent yields (**Scheme 22**)⁴⁸.



Scheme 22

ω -alkenyl thioesters with substituents in the *ortho* position are more likely to undergo ring-closing reactions⁴⁸.

In 2013, Du Bois and co-workers reported on a intramolecular cross-coupling of thioesters (**50**) with olefins that resulted in cyclic ketones (**51**) in moderate to excellent yields (**Scheme 23**)⁴⁹

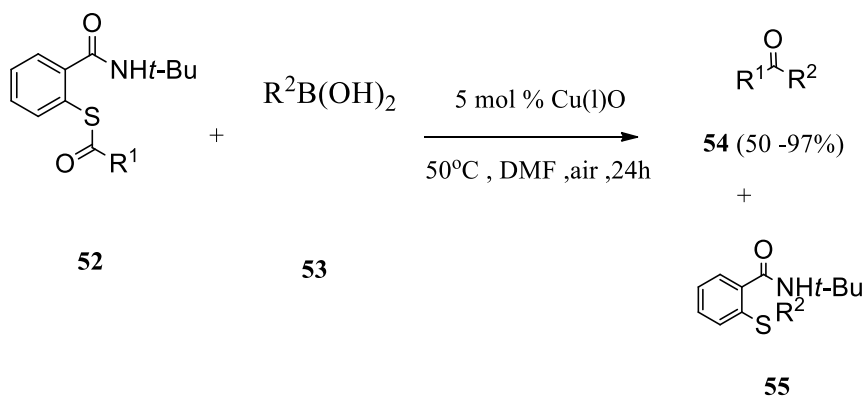


Scheme 23

This method took advantage of the unique reactivity of thioesters with Pd catalysts with low oxidation states and Cu^I co-catalyst to form acyl-metal species⁴⁹. Trapping the acyl-metal intermediates with the alkene function group resulted in the corresponding exomethylene cycloalkanone product (**57**). When α -substituted thioesters were used as electrophilic reagents in this intramolecular cross-coupling reaction the yields were slightly low. This is due to the competing decarbonylation and the resultant β -hydride elimination⁴⁹. As a result, co-ordinating groups such as hydroxy groups were introduced to the β -carbon to stabilize the acyl-Pd intermediate in order to suppress these side reactions⁴⁹.

The requirement of an excess amount of thiophilic Cu^I carboxylate, also known as *First-Generation Liebeskind-Srogl cross-coupling*, was not favourable in an industrial setting as Cu^I-carboxylate was required in excess. Villaboos and co-workers made improvements on the First Generation Liebeskind-Srogl cross-coupling reaction and reported on a Cu^I-catalyzed cross-coupling of thiol esters (**52**) and organoboronic acids (**53**) under aerobic conditions, in which

only a catalytic amount of Cu^I carboxylate is required to give ketones (**54**) in moderate to excellent yields (**Scheme 24**) known as the Second Generation Liebeskind-Srogl Cross-Coupling reaction⁵⁰.

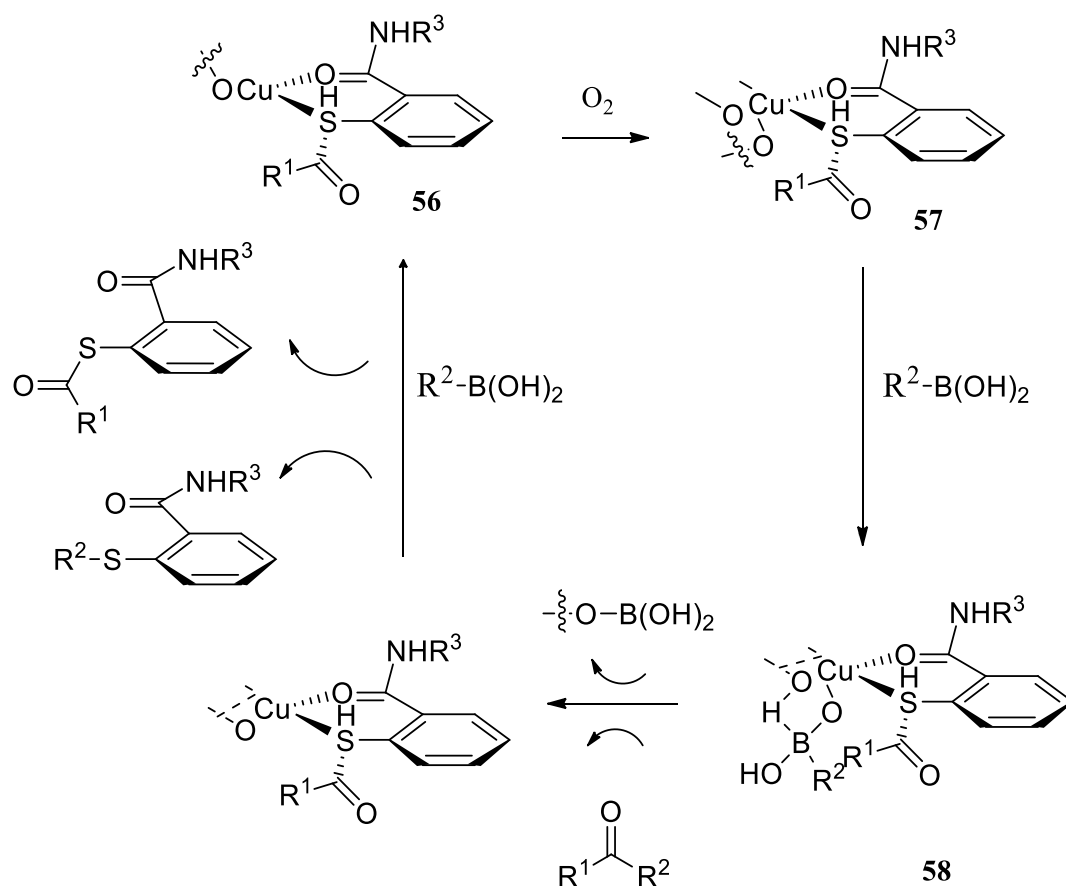


Scheme 24

A sacrificial second equivalent of boronic acid is essential as it serves to scavenge the thiolate from the reaction cycles thus shifting the equilibrium towards the product⁵⁰.

The mechanism of this aerobic cross coupling reaction was studied and explained by Villabos and co-workers. According to Villabos and co-workers, the absence of Pd in the catalytic sequences as well as the lack of any precedent for oxidative addition of the S-C bond to Cu^I make a traditional oxidative addition-transmetallation-reductive elimination sequences highly unlikely. Control experiments suggests that the stoichiometric amount of the Cu^I carboxylate co-factors pairs with the generated thiolate through a thermodynamically strong Cu-thiol esters bond, while the borophilic carboxylate pairs with the -B(OH)₂ moiety to form a thermodynamic sink⁵⁰.

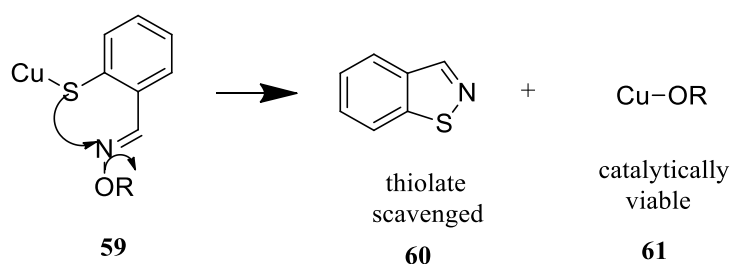
Closely looking at previously documented studies of proposed Cu^I dioxygen reactions, Villabos and co-workers proposed that the mechanism proceeds via three stages. The reaction is initiated by the oxidation of Cu^I intermediate to Cu^{II} or Cu^{III} intermediates (**56**) which are easily accessible through low energy intervention. The pairing of the borophilic carboxylate with boronic acid allows the coupling of the adjacent nucleophilic organoboron moiety with the acyl group from thioester thus eliminating ketones and a higher oxidation Cu^{II/III} thiolate (**57**). The last step of the mechanism is the reaction of the generated high oxidation Cu-thiolate with the sacrificial boronic acid producing the thiolate ether and the regeneration of Cu^I for re-entry into the catalytic cycle (**58**) (**Scheme 25**).



Scheme 25

Upon further investigation of the *Second Generation Liebeskind-Srogl* protocol scope, Villalobos noted that only a specific thioester with -NHt-Bu pendent positioned appropriately participated in efficient Cu-catalysed cross-coupling to form desired ketone product⁵⁰.

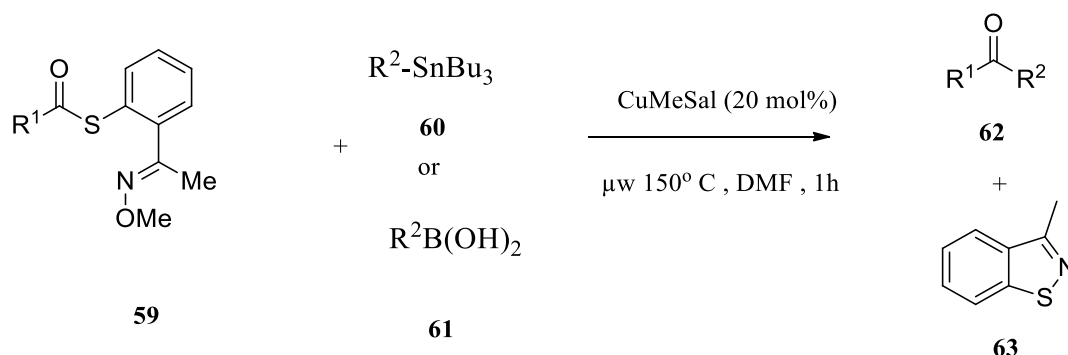
An intense understanding of the First and Second generation desulfative cross coupling reaction raised two critical questions: Can the desulfative of the boronic acids and thiorganics be effective using only catalytic amount of Cu^I precursors and without the addition of the second, sacrificial, equivalence of boronic acid? These questions were addressed by Zhang *et al* when they developed a metallothionein system in which the N-S bond cyclizes to form a thiolate scavenger (**60**) and Cu (**61**) for catalysis⁵¹(**Scheme 26**).



Scheme 26

Unlike the Second generation desulfurative coupling protocol, which is limited to only boronic acids as nucleophiles, the current metallothionein desulfurative coupling can also accommodate organostannanes as efficient nucleophilic coupling partners.

In this protocol, a corresponding thiol ester (**59**) is reacted with 1 equivalence of boronic acid (**61**) or organostannane (**60**) in the presence of catalytic amount of Cu^{I} precursor in the microwave producing the desired ketone (**62**) in excellent yields as well as thiolate scavengers (**72**).⁵¹ (**Scheme 27**)

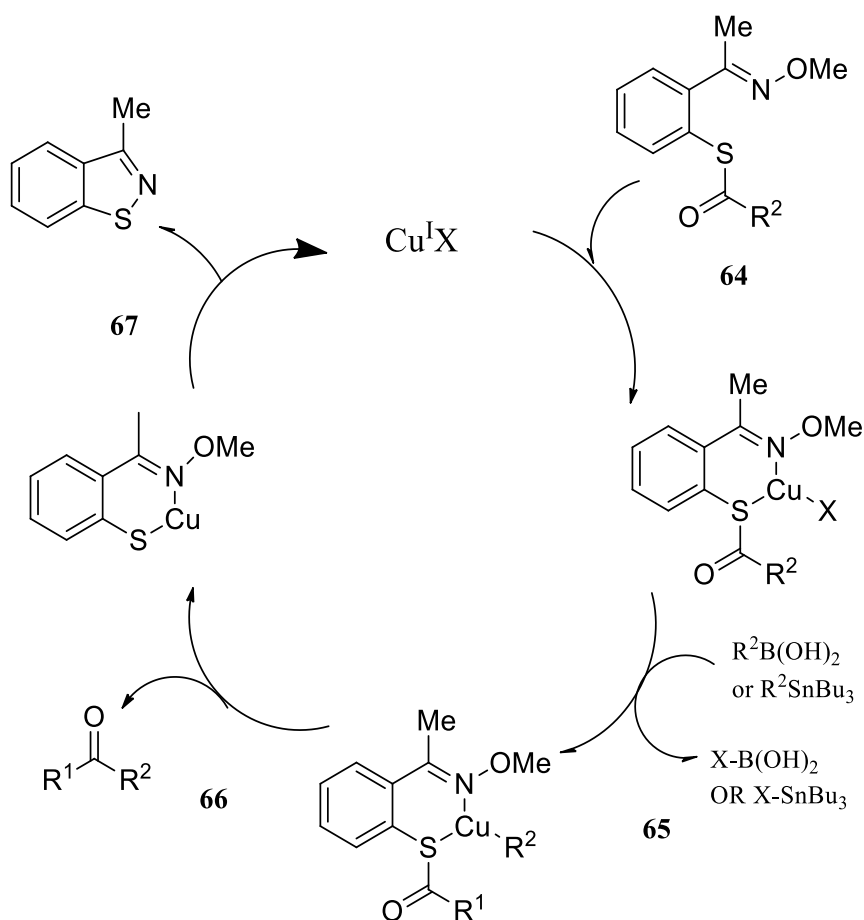


Scheme 27

The catalytic mechanism of metallothionein desulfurative cross coupling is unique in a way that high oxidation $\text{Cu}^{\text{II/III}}$ states are not required.

The catalytic cycle is initiated by the coordination of Cu^{I} to the thiol ester-oxime to form a S, N-chelation (**64**). The S, N-chelation undergoes transmetallation from either boron or tin to Cu^{I} which allows the organocopper R^2 and the thiol ester carbonyl carbon to be in proximity (**65**). The induced electrophile activation of the thiol ester along with the proximity effect is expected to furnish a ketone through the reaction of the generated organocopper reagent and a Cu^{I} -thiolate is eliminated (**66**). At this point in the Second Generation Liebeskind cross coupling reaction the catalytic cycle would halt as there is no effective means to scavenge the thiolate from Cu to regenerate a Cu oxygenate. However, in this transformation the Cu^{I} -thiolate reacts

with the internal oxime functionality effectively trapping the thiolate as a benzoisothiazole and an active Cu oxygenate catalyst that re-enters the catalytic cycle (**67**)⁵¹ (**Scheme 28**).



Scheme 28

The discovery, development, and advancement of Libeskind Srogl cross-coupling reaction has, without a doubt, expanded the scope of the cross-coupling methodologies available in organic synthesis. The most outstanding and a unique fixture of the Libeskind Srogl cross-coupling reaction, amongst other coupling reaction reactions, is the mild reaction conditions, the broad scope of substrates and the uniqueness of the mechanism. Despite these advantages, the use of expensive Cu^{I} carboxylates as co factors as well as reaction promoters is one of the drawbacks that requires further developments. As a result, the pursual of other cheaper copper percussors or thiophilic elements which can promote the reaction at low loading and higher catalytic activity would be of great achievements in this realm.

To the best of our knowledge there are no procedures in literature which describe the use of other thiophilic metal carboxylates as catalysts in the Aerobic Libeskind-Srogl cross-coupling reaction in the synthesis of ketones. In this study we study the efficiency of thiophilic (Ag and

Zn) carboxylates as catalysts in this cross-coupling protocol based on the Hard-Soft Acid-Base theory.

2.3 Aims and objectives

The aims of the project were to:

- synthesize and characterize (using ^1H and ^{13}C NMR techniques, mass spectrometry as well as Infrared) different thioesters bearing *N*-tert-butyl pendant following reported procedures.
- find optimal reaction conditions for the synthesis of ketones from the synthesised thioester bearing *N*-tert-butyl pendant using cheap Cu^{I} -carboxylate and
- investigate the suitability and catalytic activities of other thiophilic metal carboxylate (Ag and Zn)
- Synthesise different ketones from the optimal reaction conditions and characterised them.

2.4 References

- (1) Shi, W.; Liu, C.; Lei, A. Transition-Metal Catalyzed Oxidative Cross-Coupling Reactions to Form C–C Bonds Involving Organometallic Reagents as Nucleophiles. *Chem. Soc. Rev.* **2011**, *40* (5), 2761–2776. <https://doi.org/10.1039/c0cs00125b>.
- (2) Kunchithapatham, K.; Eichman, C. C.; Stambuli, J. P. Synthesis of Diaryl Ketones via a Phosphine-Free Fukuyama Reaction. *Chem. Commun.* **2011**, *47* (47), 12679–12681. <https://doi.org/10.1039/c1cc16114h>.
- (3) Baughman, B. M.; Stennett, E.; Lipner, R. E.; Rudawsky, A. C.; Schmidtke, S. J. Structural and Spectroscopic Studies of the Photophysical Properties of Benzophenone Derivatives. *J. Phys. Chem. A* **2009**, *113* (28), 8011–8019. <https://doi.org/10.1021/jp810256x>.
- (4) Ong, A. L.; Kamaruddin, A. H.; Bhatia, S. Current Technologies for the Production of (S)-Ketoprofen: Process Perspective. *Process Biochem.* **2005**, *40* (11), 3526–3535. <https://doi.org/10.1016/j.procbio.2005.03.054>.
- (5) Wen, A.; Wang, Z.; Hang, T.; Jia, Y.; Zhang, T.; Wu, Y.; Gao, X.; Yang, Z. Analysis of Sofalcone in Human Plasma by High Performance Liquid Chromatography. *J. Chromatogr. B Anal. Technol. Biomed. Life Sci.* **2007**, *856* (1–2), 348–352. <https://doi.org/10.1016/j.jchromb.2007.05.014>.
- (6) Heravi, M. M.; Zadsirjan, V.; Saedi, P.; Momeni, T. Applications of Friedel-Crafts Reactions in Total Synthesis of Natural Products. *RSC Advances*. Royal Society of Chemistry November 28, 2018, pp 40061–40163. <https://doi.org/10.1039/C8RA07325B>.
- (7) Olah, G. A.; Kobayashi, S. Aromatic Substitution. XXIX. Friedel-Crafts Acylation of Benzene and Toluene with Substituted Acyl Halides. Effect of Substituents on Substrate and Positional Selectivity. *J. Am. Chem. Soc.* **1971**, *93* (25), 6964–6967. <https://doi.org/10.1021/ja00754a045>.
- (8) Yadav, G. D.; Pujari, A. A. Friedel-Crafts Acylation Using Sulfated Zirconia as a Catalyst: Acylation of Benzene with 4-Chlorobenzoyl Chloride over Sulfated Zirconia as Catalyst. *Green Chem.* **1999**, *1* (2), 69–74. <https://doi.org/10.1039/a808891h>.
- (9) Sartori, G.; Maggi, R. Use of Solid Catalysts in Friedel - Crafts Acylation Reactions.

- Chemical Reviews. American Chemical Society March 2006, pp 1077–1104.
<https://doi.org/10.1021/cr040695c>.
- (10) Hayashi, R.; Cook, G. R. Remarkably Mild and Efficient Intramolecular Friedel-Crafts Cyclization Catalyzed by In(III) . *Org. Lett.* **2007**, 9 (7), 1311–1314.
<https://doi.org/10.1021/ol070235g>.
 - (11) Rueping, M.; Nachtsheim, B. J. A Review of New Developments in the Friedel-Crafts Alkylation - From Green Chemistry to Asymmetric Catalysis. *Beilstein Journal of Organic Chemistry*. Beilstein-Institut January 20, 2010.
<https://doi.org/10.3762/bjoc.6.6>.
 - (12) Kawada, A.; Mitamura, S.; Kobayashi, S. Lanthanide Trifluoromethanesulfonates as Reusable Catalysts: Catalytic Friedel-Crafts Acylation. *J. Chem. Soc. Chem. Commun.* **1993**, No. 14, 1157–1158. <https://doi.org/10.1039/C39930001157>.
 - (13) Prakash, G. K. S.; Yan, P.; Török, B.; Bucsi, I.; Tanaka, M.; Olah, G. A. Gallium(III) Trifluoromethanesulfonate: A Water-Tolerant, Reusable Lewis Acid Catalyst for Friedel-Crafts Reactions. *Catal. Letters* **2003**, 85 (1–2), 1–6.
<https://doi.org/10.1023/A:1022133227407>.
 - (14) Kawada, A.; Mitamura, S.; Matsuo, J. I.; Tsuchiya, T.; Kobayashi, S. Friedel-Crafts Reactions Catalyzed by Rare Earth Metal Trifluoromethanesulfonates. *Bull. Chem. Soc. Jpn.* **2000**, 73 (10), 2325–2333. <https://doi.org/10.1246/bcsj.73.2325>.
 - (15) Kawamura, M.; Cui, D. M.; Shimada, S. Friedel-Crafts Acylation Reaction Using Carboxylic Acids as Acylating Agents. *Tetrahedron* **2006**, 62 (39), 9201–9209.
<https://doi.org/10.1016/j.tet.2006.07.031>.
 - (16) Kangani, C. O.; Day, B. W. Mild, Efficient Friedel-Crafts Acylations from Carboxylic Acids Using Cyanuric Chloride and AlCl_3 . *Org. Lett.* **2008**, 10 (13), 2645–2648.
<https://doi.org/10.1021/ol800752v>.
 - (17) Jorgenson, M. J. Preparation of Ketones from the Reaction of Organolithium Reagents with Carboxylic Acids. In *Organic Reactions*; John Wiley & Sons, Inc., 2011; pp 1–98.
<https://doi.org/10.1002/0471264180.or018.01>.
 - (18) Dieter, R. K. Reaction of Acyl Chlorides with Organometallic Reagents: A Banquet Table of Metals for Ketone Synthesis. *Tetrahedron*. Elsevier Ltd April 2, 1999, pp 4177–

4236. [https://doi.org/10.1016/S0040-4020\(99\)00184-2](https://doi.org/10.1016/S0040-4020(99)00184-2).
- (19) Gilman, H.; Straley, J. M. Relative Reactivities of Organometallic Compounds. XIII. Copper and Silver. *Recl. des Trav. Chim. des Pays-Bas* **2010**, 55 (10), 821–834. <https://doi.org/10.1002/recl.19360551003>.
- (20) Cason, J. The Use of Organocadmium Reagents for the Preparation of Ketones. *Chem. Rev.* **1947**, 40 (1), 15–32. <https://doi.org/10.1021/cr60125a002>.
- (21) Eberle, M. K.; Kahle, G. G. Preparation of Functionalized Ketones via Low Temperature Grignard Reaction. *Tetrahedron Lett.* **1980**, 21 (24), 2303–2304. [https://doi.org/10.1016/S0040-4039\(00\)92590-5](https://doi.org/10.1016/S0040-4039(00)92590-5).
- (22) Gilman, H.; Marple, K. E. Relative Reactivities of Organometallic Compounds. VIII. Aluminum and Zinc. *Recl. des Trav. Chim. des Pays-Bas* **2010**, 55 (2), 133–144. <https://doi.org/10.1002/recl.19360550207>.
- (23) Shirley, D. A. The Synthesis of Ketones from Acid Halides and Organometallic Compounds of Magnesium, Zinc, and Cadmium. In *Organic Reactions*; John Wiley & Sons, Inc.: Hoboken, NJ, USA, 2011; pp 28–58. <https://doi.org/10.1002/0471264180.or008.02>.
- (24) Seyferth, D. The Grignard Reagents. *Ber. Dtsch. Chem. Ges* **1931**, 64 (2), 52. <https://doi.org/10.1021/om900088z>.
- (25) Newman, M. S.; Booth, W. T. The Preparation of Ketones from Grignard Reagents. *Journal of the American Chemical Society*. American Chemical Society January 1, 1945, p 154. <https://doi.org/10.1021/ja01217a503>.
- (26) Sato, F.; Inoue, M.; Oguro, K.; Sato, M. Preparation of Ketones by Direct Reaction of Grignard Reagents with Acid Chlorides in Tetrahydrofuran. *Tetrahedron Lett.* **1979**, 20 (44), 4303–4306. [https://doi.org/10.1016/S0040-4039\(01\)86573-4](https://doi.org/10.1016/S0040-4039(01)86573-4).
- (27) Fiandanese, V.; Marchese, G.; Martina, V.; Ronzini, L. Iron Catalyzed Cross-Coupling Reactions of Acyl Chlorides with Grignard Reagents. A Mild, General, and Convenient Synthesis of Aliphatic and Aromatic Ketones. *Tetrahedron Lett.* **1984**, 25 (42), 4805–4808. [https://doi.org/10.1016/S0040-4039\(01\)81525-2](https://doi.org/10.1016/S0040-4039(01)81525-2).
- (28) Lee, P. H.; Lee, S. W.; Lee, K. Pd-Catalyzed Carbonylative Cross-Coupling Reactions by Triorganoindiums: Highly Efficient Transfer of Organic Groups Attached to Indium

- under Atmospheric Pressure. *Org. Lett.* **2003**, 5 (7), 1103–1106. <https://doi.org/10.1021/ol034167j>.
- (29) Brennfürer, A.; Neumann, H.; Beller, M. Palladium-Catalyzed Carbonylation Reactions of Aryl Halides and Related Compounds. *Angewandte Chemie - International Edition*. John Wiley & Sons, Ltd May 25, 2009, pp 4114–4133. <https://doi.org/10.1002/anie.200900013>.
- (30) Gadge, S. T.; Bhanage, B. M. Recent Developments in Palladium Catalysed Carbonylation Reactions. *RSC Advances*. The Royal Society of Chemistry February 6, 2014, pp 10367–10389. <https://doi.org/10.1039/c3ra46273k>.
- (31) Heck, R. F.; Nolley, J. P. Palladium-Catalyzed Vinylic Hydrogen Substitution Reactions with Aryl, Benzyl, and Styryl Halides. **2002**. <https://doi.org/10.1021/JO00979A024>.
- (32) Negishi, E.; Miller, J. A. Selective Carbon-Carbon Bond Formation via Transition Metal Catalysis. 37. Controlled Carbometalation. 16. Novel Syntheses of .Alpha.,Beta.-Unsaturated Cyclopentenones via Allylzincation of Alkynes. **2002**. <https://doi.org/10.1021/JA00360A060>.
- (33) Li, Y.; Lu, W.; Xue, D.; Wang, C.; Liu, Z. T.; Xiao, J. Palladium-Catalyzed Oxidative Carbonylation for the Synthesis of Symmetrical Diaryl Ketones at Atmospheric Co Pressure. *Synlett* **2014**, 25 (8), 1097–1100. <https://doi.org/10.1055/s-0033-1340957>.
- (34) Qi, X.; Jiang, L.-B.; Li, H.-P.; Wu, X.-F. A Convenient Palladium-Catalyzed Carbonylative Suzuki Coupling of Aryl Halides with Formic Acid as the Carbon Monoxide Source. *Chem. - A Eur. J.* **2015**, 21 (49), 17650–17656. <https://doi.org/10.1002/chem.201502943>.
- (35) Hajipour, A.; Azizi, G. Fabrication of Covalently Functionalized Mesoporous Silica Core-Shell Magnetite Nanoparticles with Palladium(II) Acetylacetonate: Application as a Magnetically Separable Nanocatalyst for Suzuki Cross-Coupling Reaction of Acyl Halides with Boronic Acids. *Appl. Organomet. Chem.* **2015**, 29 (4), 247–253. <https://doi.org/10.1002/aoc.3280>.
- (36) Xin, B.-W. Synthesis of Aryl Ketones by Cross-Coupling Reaction of Arylboronic Acids with Carboxylic Anhydrides in Aqueous Phase. *Synth. Commun.* **2008**, 38, 2826–2837. <https://doi.org/10.1080/00397910801979346>.

- (37) Liu, C.; Ji, C. L.; Qin, Z. X.; Hong, X.; Szostak, M. Synthesis of Biaryls via Decarbonylative Palladium-Catalyzed Suzuki-Miyaura Cross-Coupling of Carboxylic Acids. *iScience* **2019**, *19*, 749–759. <https://doi.org/10.1016/j.isci.2019.08.021>.
- (38) Meng, G.; Szostak, M. Palladium-Catalyzed Suzuki-Miyaura Coupling of Amides by Carbon-Nitrogen Cleavage: General Strategy for Amide N-C Bond Activation. *Org. Biomol. Chem.* **2016**, *14* (24), 5690–5707. <https://doi.org/10.1039/c6ob00084c>.
- (39) Savarin, C.; Srogl, J.; Liebeskind, L. S. Thiol Ester-Boronic Acid Cross-Coupling. Catalysis Using Alkylative Activation of the Palladium Thiolate Intermediate. *Org. Lett.* **2000**, *2* (20), 3229–3231. <https://doi.org/10.1021/ol000231a>.
- (40) Gooßen, L. J.; Ghosh, K. Palladium-Catalyzed Synthesis of Aryl Ketones from Boronic Acids and Carboxylic Acids Activated in Situ by Pivalic Anhydride. *European J. Org. Chem.* **2002**, *2002* (19), 3254–3267. [https://doi.org/10.1002/1099-0690\(200210\)2002:19<3254::AID-EJOC3254>3.0.CO;2-6](https://doi.org/10.1002/1099-0690(200210)2002:19<3254::AID-EJOC3254>3.0.CO;2-6).
- (41) Sithebe, S.; Molefe, P. Base Free Suzuki Acylation Reactions of Sodium (Aryl Trihydroxyborate) Salts: A Novel Synthesis of Substituted Aryl Ketones. *J. Organomet. Chem.* **2017**, *846*, 305–311. <https://doi.org/10.1016/j.jorganchem.2017.07.001>.
- (42) Liebeskind, L. S.; Srogl, J. Thiol Ester-Boronic Acid Coupling. A Mechanistically Unprecedented and General Ketone Synthesis [18]. *Journal of the American Chemical Society*. American Chemical Society November 15, 2000, pp 11260–11261. <https://doi.org/10.1021/ja005613q>.
- (43) Prokopcová, H.; Kappe, C. O. The Liebeskind-Srogl C-C Cross-Coupling Reaction. *Angewandte Chemie - International Edition*. Wiley-VCH Verlag March 16, 2009, pp 2276–2286. <https://doi.org/10.1002/anie.200802842>.
- (44) Li, H.; Yang, H.; Liebeskind, L. S. Synthesis of High Enantiopurity N-Protected α -Amino Ketones by Thiol Ester-Organostannane Cross-Coupling Using PH-Neutral Conditions. *Org. Lett.* **2008**, *10* (19), 4375–4378. <https://doi.org/10.1021/ol8018456>.
- (45) Yu, Y.; Liebeskind, L. S. Copper-Mediated, Palladium-Catalyzed Coupling of Thiol Esters with Aliphatic Organoboron Reagents. *J. Org. Chem.* **2004**, *69* (10), 3554–3557. <https://doi.org/10.1021/jo049964p>.
- (46) Fausett, B. W.; Liebeskind, L. S. Palladium-Catalyzed Coupling of Thiol Esters with

- Aryl and Primary and Secondary Alkyl Organoindium Reagents. *J. Org. Chem.* **2005**, *70* (12), 4851–4853. <https://doi.org/10.1021/jo050110u>.
- (47) Mehta, V. P.; Sharma, A.; Van der Eycken, E. Palladium-Catalyzed Desulfitative C–C Cross-Coupling Reaction of (Hetero)Aryl Thioesters and Thioethers with Arylsiloxanes. *Adv. Synth. Catal.* **2008**, *350* (14–15), 2174–2178. <https://doi.org/10.1002/adsc.200800395>.
- (48) Tsuna, K.; Noguchi, N.; Nakada, M. Synthesis of Medium-Sized Carbocyclic Ketones via the Intramolecular B-Alkyl Liebeskind-Srogl Coupling Reaction. *Tetrahedron Lett.* **2011**, *52* (52), 7202–7205. <https://doi.org/10.1016/j.tetlet.2011.10.148>.
- (49) Thottumkara, A. P.; Kurokawa, T.; Du Bois, J. Carbocyclization of Unsaturated Thioesters under Palladium Catalysis. *Chem. Sci.* **2013**, *4* (6), 2686–2689. <https://doi.org/10.1039/c3sc50486g>.
- (50) Villalobos, J. M.; Srogl, J.; Liebeskind, L. S. A New Paradigm for Carbon-Carbon Bond Formation: Aerobic, Copper-Templated Cross-Coupling. *J. Am. Chem. Soc.* **2007**, *129* (51), 15734–15735. <https://doi.org/10.1021/ja074931n>.
- (51) Zhang, Z.; Lindale, M. G.; Liebeskind, L. S. Mobilizing Cu(I) for Carbon-Carbon Bond Forming Catalysis in the Presence of Thiolate. Chemical Mimicking of Metallothioneins. *J. Am. Chem. Soc.* **2011**, *133* (16), 6403–6410. <https://doi.org/10.1021/ja200792m>.

Chapter 3: Results and Discussion

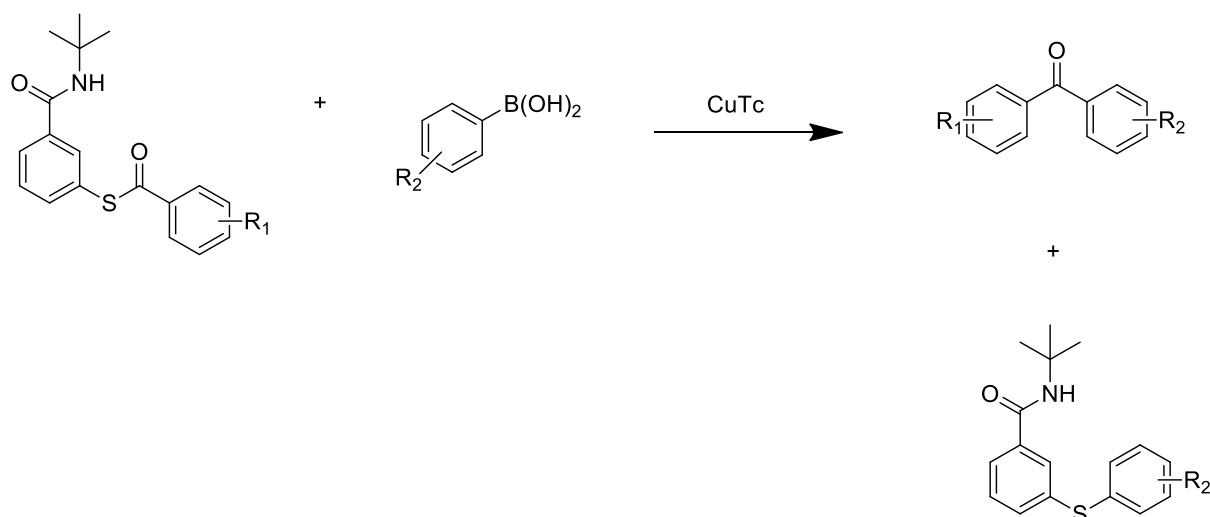
Due to the wide occurrence of asymmetric diaryl ketone moiety in a variety of natural products¹, fragrances², dyes³, pharmaceuticals and biological active compounds as well as in organic synthesis, a lot of research has gone into finding milder and more environmentally friendly methods to synthesize asymmetric diaryl ketones in high yields. The synthesis of diaryl ketones, using transition metal catalysed cross-coupling reactions has been extensively explored, with one of the most frequently used method being the Suzuki-Miyaura cross-coupling reaction⁴. The Suzuki-Miyaura cross-coupling reaction involves the coupling of an organoboron derivative with different electrophiles in the presence of a base and catalyst. The reaction conditions of this protocol, however, do not accommodate base sensitive substrates.

To find a more suitable cross-coupling reaction which can also accommodate base sensitive substrates, an alternative Liebeskind and Srogl cross-coupling reaction was reported and it is based on a base-free copper-mediated coupling of thioester with organoboron derivatives. According to the HSAB theory copper, a soft acid, is thiophilic and so it would form a strong bond with sulphur, a soft base, resulting in cleavage of the S-C bond allowing for the formation of the ketone product.

In this study we investigate the effectiveness of thiophilic metal carboxylates (such as Copper acetate, Silver benzoate and Zinc acetate) in the Liebeskind-Srogl coupling reaction to find optimal reaction conditions for the synthesis of ketones from electrophilic thioesters and nucleophilic organoboron compounds.

3.1 Synthesis of Thioesters

Initially the thioesters were synthesised using readily available reagents following previously reported methods.⁵ Villabos and co-workers synthesised various thioesters which were used as efficient electrophiles in aerobic Liebeskind-Srogl coupling reactions resulting in substituted diaryls. In the study Villabos and co-workers noted that the thioesters bearing a NH-^tBu pendant positioned on the *ortho*-position relative to the thioester functionality participated efficiently in Cu-catalysed cross-coupling to form asymmetric ketones. A sacrificial second equivalent of boronic acid was required to scavenge the thiolate from the reaction cycle resulting in the generation of the Cu-catalyst as well as thioether side product (**Scheme 29**).

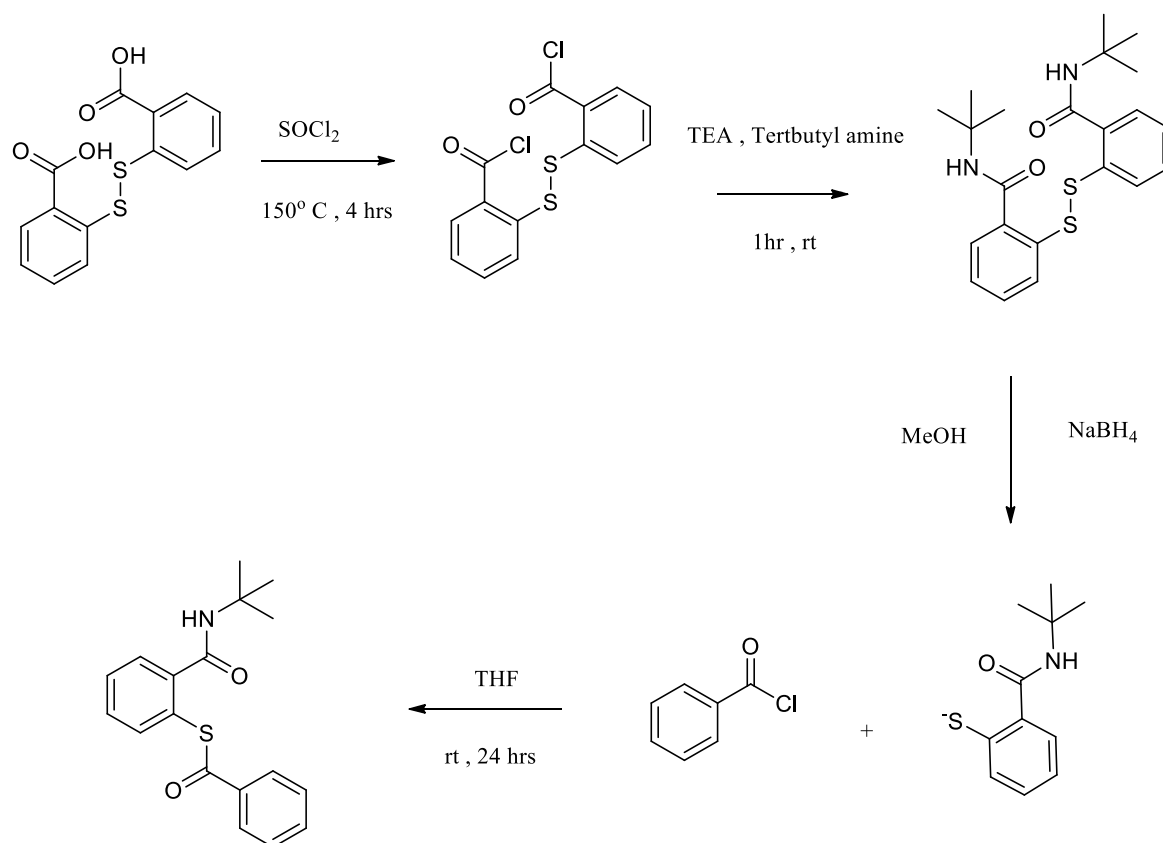


Scheme 29

3.1.1 The synthesis of thioesters

Following the procedure reported by *Liebeskind et al*, the thioesters were successfully isolated as light-yellow crystalline powder at 49-54 % yields (**Scheme 30**). Purification of the desired products were obtained after column and radial chromatography. The resulting pure products were confirmed using ^1H , ^{13}C and ^{19}F NMR spectra were consistent with the desired products, showing expected peaks (see appendix A)

A typical synthesis of the desired thioesters was initiated by chlorination of dicarboxylic acid using thionyl chloride at elevated temperatures. After complete evaporation of thionyl chloride, the resulting diacyl chloride was treated with a base, triethyl amine, followed by the addition of a nucleophilic tertbutyl amine to form the desired diamide moiety. The reduction of disulfide bond using a mild reducing agent (sodium borohydride), in protic solvent, results in the thiolate ion which were reacted with appropriate acyl chloride furnishing the desired thioesters in low to moderate yields (**Scheme 31**).



Scheme 31

3.1.2 Synthesis of S-(2- (tert-butylcarbamoyl) phenyl) benzothioate

S-(2- (tert-butylcarbamoyl) phenyl) benzothioate (**68**) was prepared in isolated yield of 49% as mustard powered product. The structure was confirmed through the elucidation of ^1H NMR, ^{13}C NMR spectrum as well as liquid chromatography-mass spectrometry. The ^1H NMR spectrum of S-(2-(tert-butylcarbamoyl) phenyl) benzothioate (**68**) showed a singlet resonating at δ_{H} 1.32 ppm which integrates for 9 protons corresponding to the three methyl groups of *tert*-butyl functionality. The spectrum showed a broad singlet peak resonating at δ_{H} 6.00 ppm integrating for only one proton. The broad singlet was assigned to the $-\text{NH}$ and is consistent with the peak reported in literature ⁶. The aromatic region of the spectrum shows multiplets integrating a total of 9 protons which is consistent with the anticipated structure (**Figure 6**).

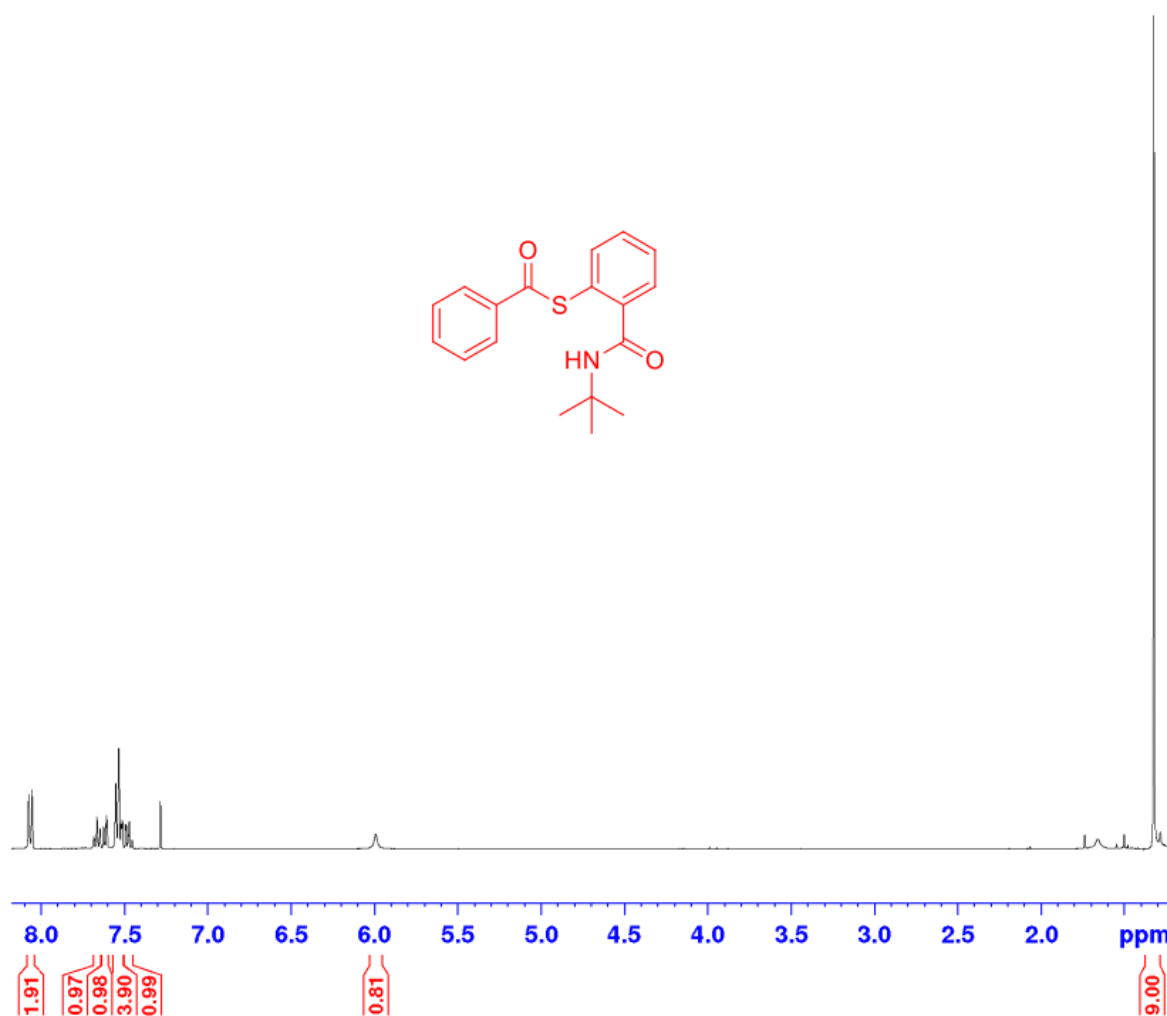


Figure 6: The ¹H NMR of compound **68**

The ¹³C NMR spectrum of compound (**68**) has a 14 carbon peaks (**Figure 7**). A carbon peak resonating at δ_C 20.58 ppm is assigned to the three methyl carbons on the *tert*-butyl group. The peak appearing, more downfield relative to the methyl peak, at 31.79 ppm can be assigned to the tertiary carbon bonded to the three methyl groups. The two distinct peaks appearing further downfield, at 167.80 ppm and 192.17 ppm are assigned to an amide carbonyl carbon and thioester carbonyl carbon, respectively. The rest of the peak are in the range 123.41 -144.18 ppm are assigned to the aromatic carbons presents on the two benzene rings (**Figure 7**).

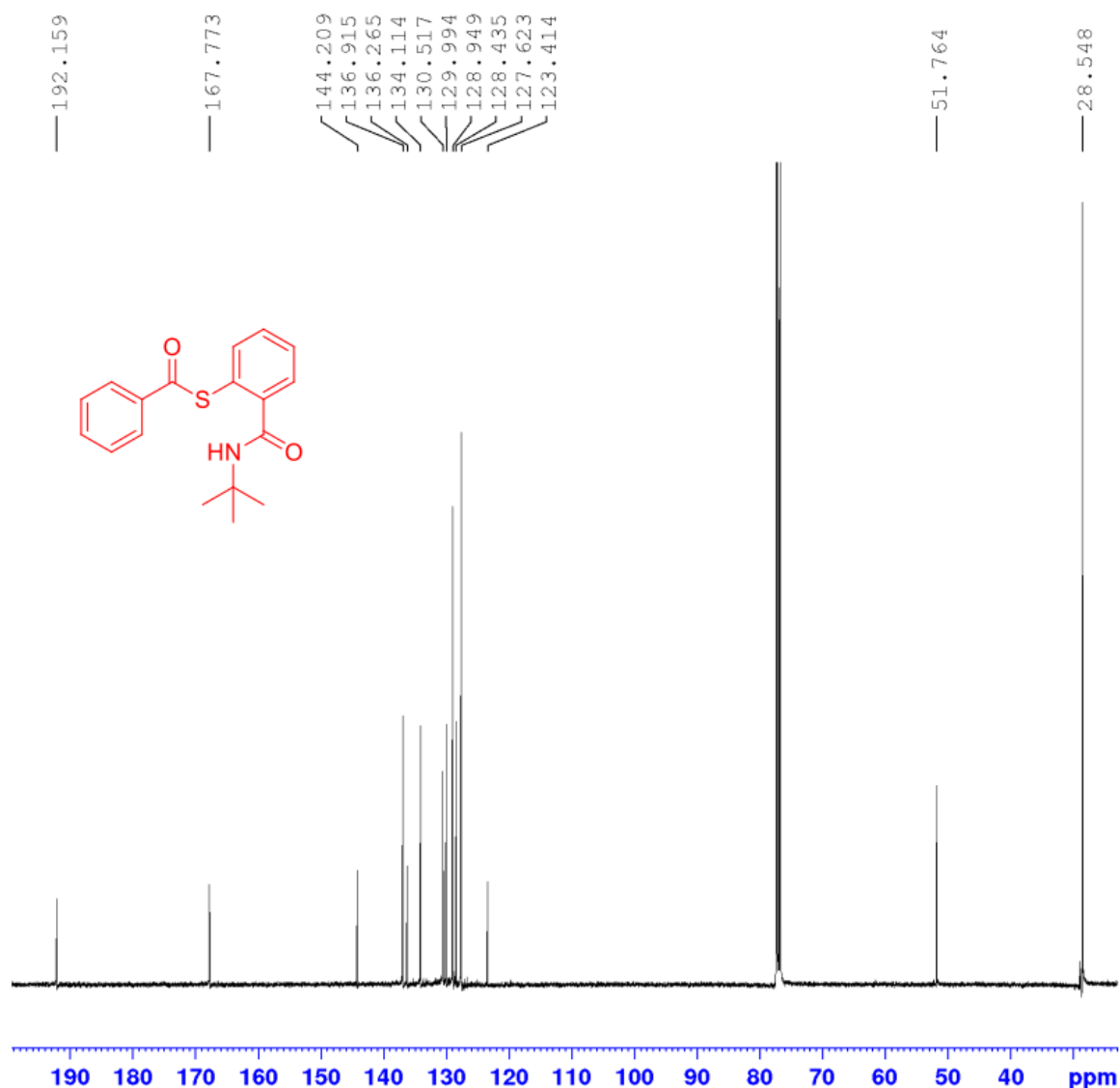


Figure 7: The ¹³C NMR of compound 68

The mass spectrum of S-(2-(tert-butylcarbamoyl)phenyl) benzothioate (**68**) was obtained from the LCMS spectrum (**Figure 8**) confirming the structure of the thioester. ESI+ (positive mode) showed a sodium and acetonitrile adduct at m/z 377.05 (Calculated for $C_{18}H_{19}NO_2S + Na + ACN$) . Due to the formation of a stable sulphur-sulphur bond in open air, a dimer formed during the ionisation of the compound resulting in a peak adduct at m/z 649.15 (Calculated for $C_{36}H_{38}NO_4S_2 + Na$) (**Figure 8**).

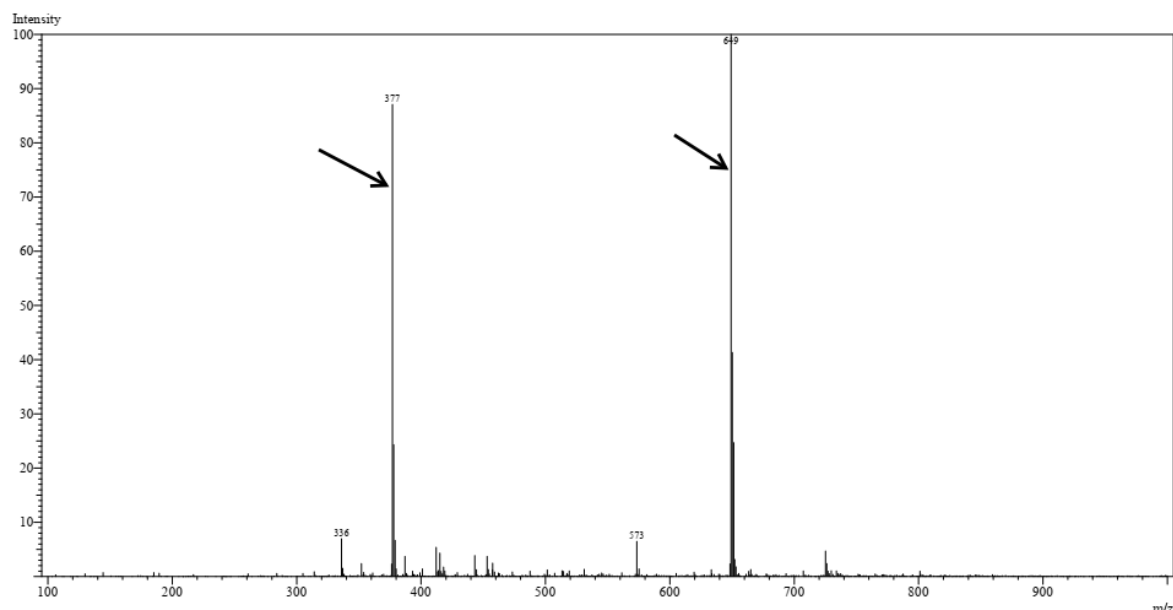


Figure 8: LCMS spectrum of compound 68

3.1.3 Synthesis of S-(2-(tert-butylcarbamoyl)phenyl) 4-methylbenzothioate

S-(2-(tert-butylcarbamoyl) phenyl) 4-methylbenzothioate (**70**) was successfully synthesised and obtained as a light-yellow crystalline powder. The ^1H NMR spectrum showed a singlet at δ_{H} 2.46 which integrated to 3 protons corresponding to the methyl group attached to the thioester functionality. The multiplet peaks resonating downfield in the region δ_{H} 7.97 – 7.31 are due to the aromatic protons which is consistent with the peaks reported by Villabos ⁶(Figure 9).

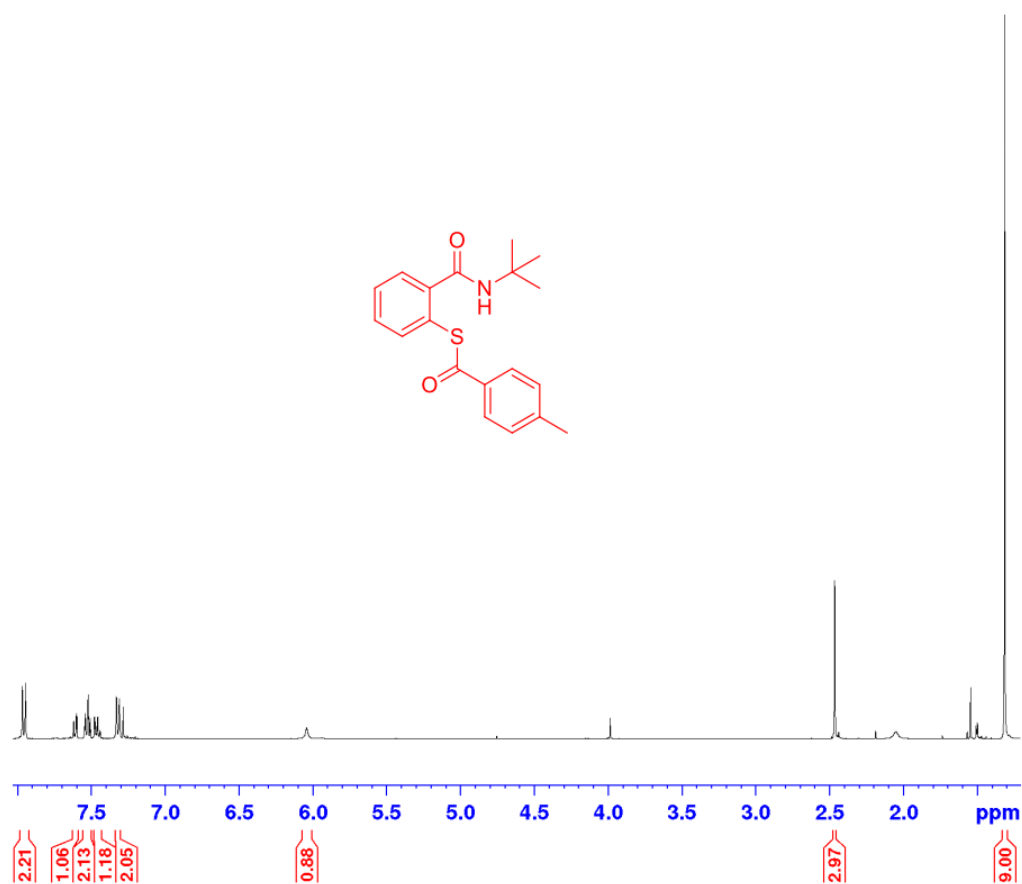


Figure 9: The ¹H NMR of compound 70

Due to overlapping the ¹³C NMR spectrum of compound (70) showed 15 peaks (**Figure 10**). The peak resonating upfield at δ_C 28.53 is assigned to the methyl carbon on the thioester functionality. Peaks appearing at δ_C 167.85 and 191.85 are assigned to the amide carbonyl carbon and thioester carbonyl carbon, respectively (**Figure 10**).

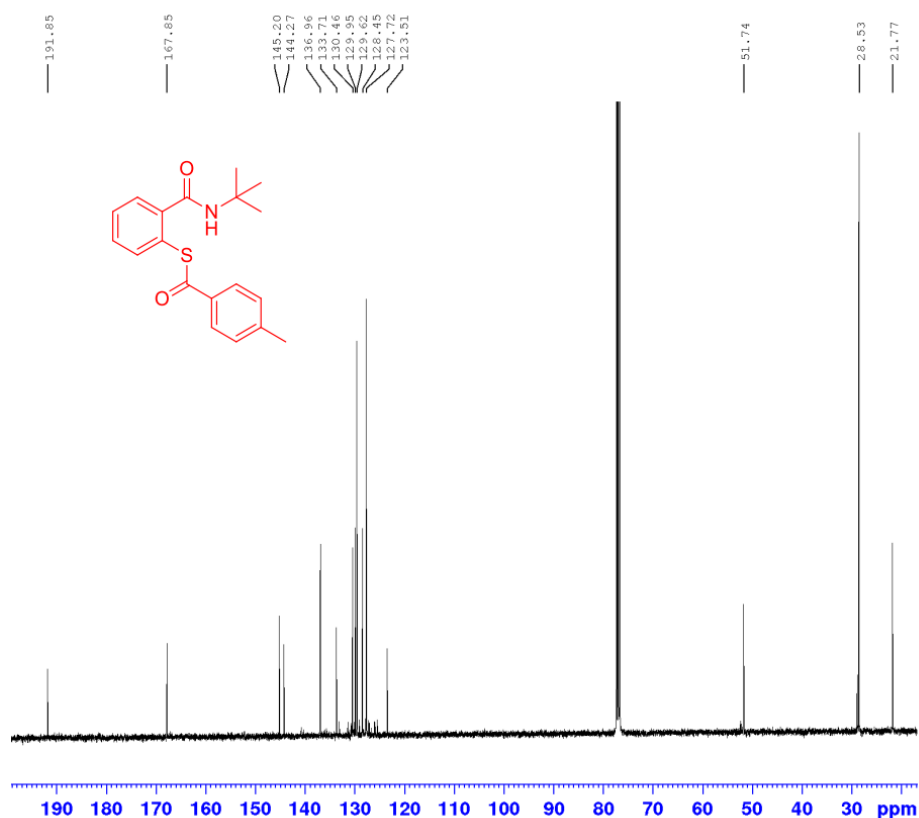


Figure 10: The ¹³C NMR of compound 70

The ESI+ (positive mode) (**Figure 11**) showed a sodium and acetonitrile adduct at m/z 391.20 (Calculated for $C_{19}H_{21}NO_2S + Na + ACN$). The ESI+ (positive mode) also showed a sodium adduct at m/z 677.30 (Calculated for $C_{38}H_{42}NO_4S_2 + Na$) owing to the presence of a dimer.

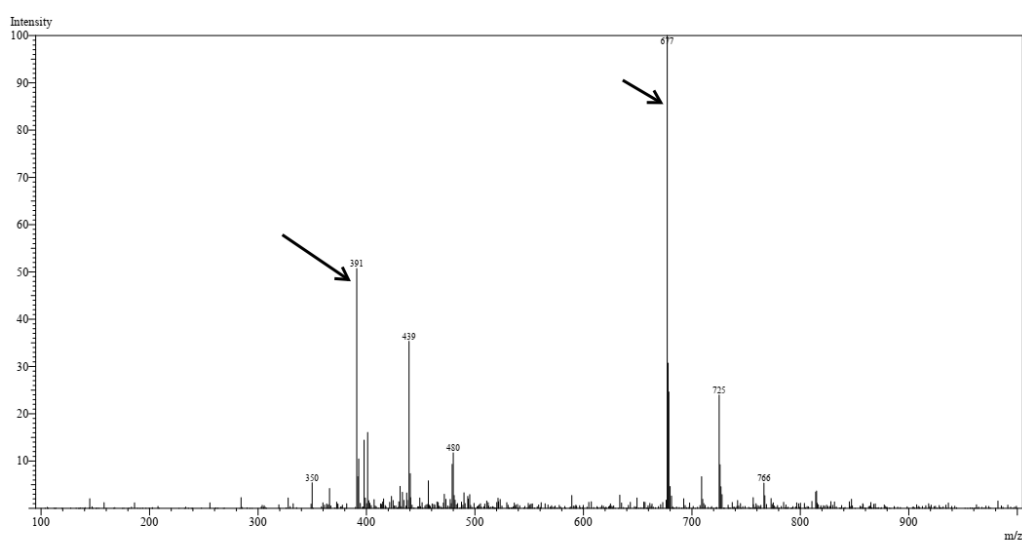


Figure 11: LCMS spectrum of compound 70

Following the method reported above the following five thioesters were synthesised and characterised (**Figure 12**)

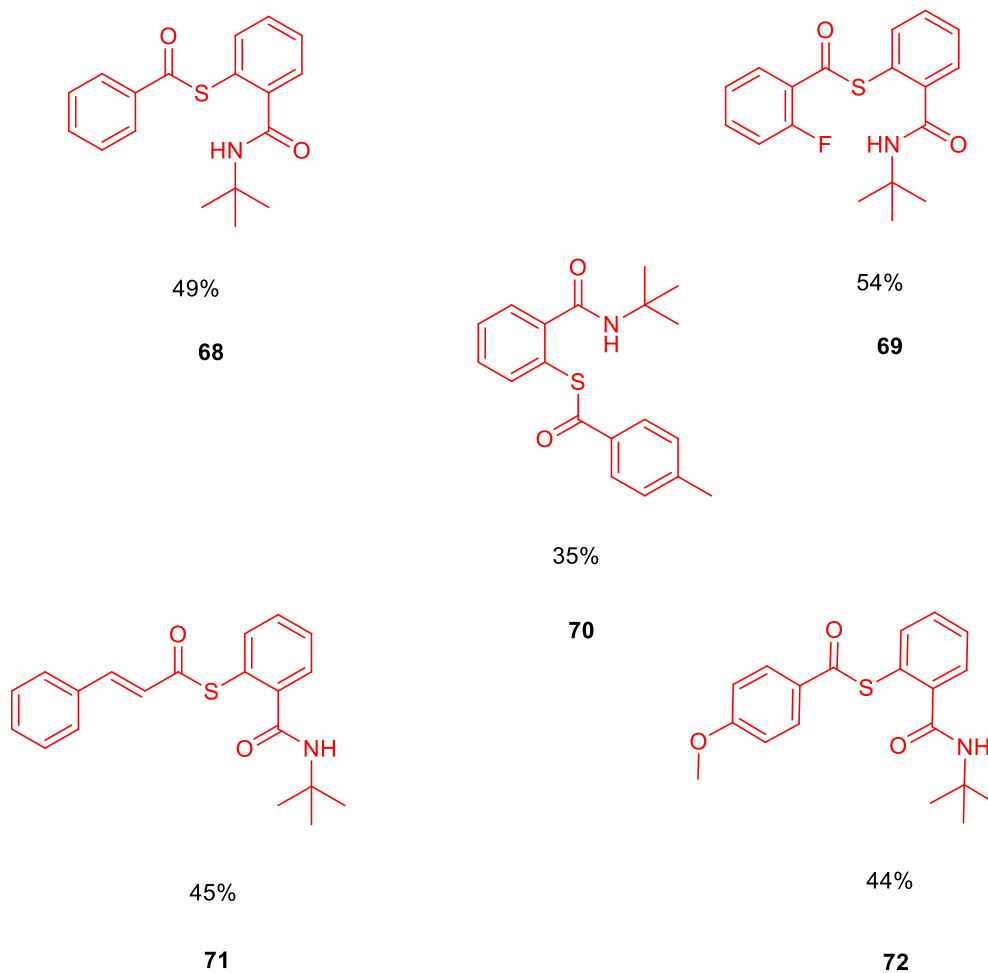
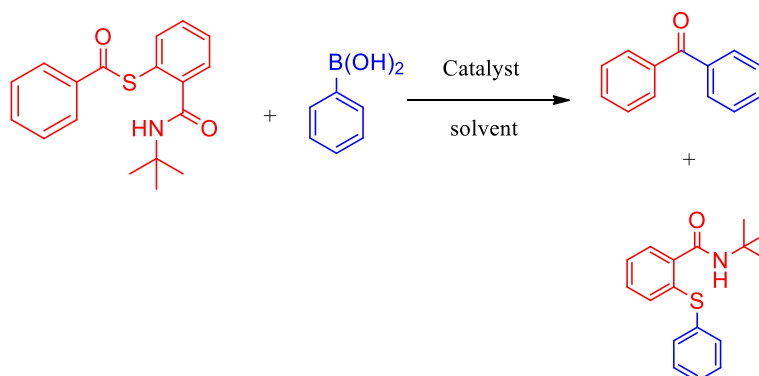


Figure 12: Prepared thioesters

3.2 Optimisation of reaction conditions.

With the desired thioesters successfully synthesized, the next step of the project was to find optimal reaction conditions for the synthesis of ketones (**Scheme 32**) .



Scheme 32

Table 1: Optimisation of reaction conditions

Entry	Solvent	Temperature	Catalyst	Ketones	Yields Thioether
1	DMF	50°C	-	0	0
2	DMF	50°C	Cu (OAc)_2	43	28
3	DMF	50°C	Cu(acac)_2	-	-
4	DMF	50°C	Zn (OAc)_2	-	-
5	DMF	50°C	$\text{Ag(C}_7\text{H}_5\text{O}_2)$	-	-
6	DMF	50°C	CuTC	21	41
7	DMF	50°C	CuMeSal	65	56
8	DMF	50°C	CuMeSal(anaerobic)	20	15

Table 1 shows the conducted optimisation reaction using different reaction conditions and reagents. The reaction of thioester **68** with phenyl boronic acid in the absence of a catalyst yielded no ketone nor thioether product (**Table 1, entry 1**) . This observation was, however, not surprising since the catalyst is needed to promote the reaction. Liebeskind and Srogl had similar findings as their controlled experiments revealed that both carboxylate counterion and Cu^1 cation were indispensable in this protocol⁷. The addition of catalytic amount Cu(OAc)_2 promoted the reaction only furnishing the desired diaryl ketone in 43% yields and corresponding thioether in 28% yield (**Table 1, entry 2**), the production of the desired ketone using Cu(OAc)_2 as a catalyst motivated us as Cu(OAc)_2 is cheaper than the catalyst used in the literature . Cu(acac)_2 catalyst failed to promote the coupling reaction under Liebeskind-Srogl as no product formation was observed (**Table 1, entry 3**). This might be due to the excess

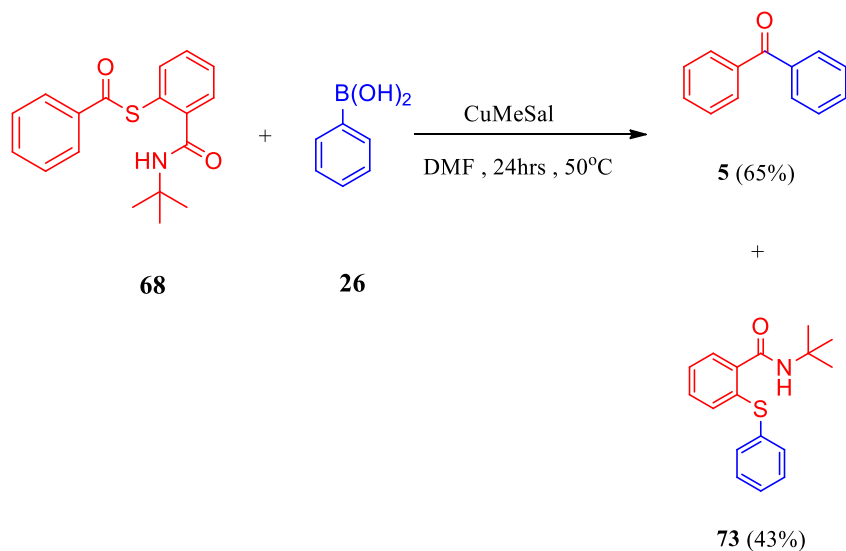
binding of the acac ligands on the Cu metal centre which then hinders the catalytic cycle. Attempts to use other thiophilic transition metal carboxylates such as Zn and Ag did not seem to promote the coupling reaction under the proposed reaction conditions, despite the common use of these transition metal in desulfurative coupling reactions (**Table 1, entries 3-5**).

CuTC initiated the coupling reaction producing more thioether (41%) than the ketone (21%) (**Table 1, entry 6**). CuMeSal showed to be the most effective catalyst in the coupling reaction, like Villabos' observations. The reaction is initiated by the oxidation of the Cu^{I} to $\text{Cu}^{\text{II/III}}$ making the pairing with the boronic acid possible explaining why a decrease in yield (20%) was observed when the reaction was conducted under inert atmosphere.

With the optimised reaction conditions at hand, the scope of thioesters and boronic acids both bearing electron-donating and electron-withdrawing substituents were investigated and results are summarized in **Table 2**.

3.2.1 Synthesis of Benzophenone

Benzophenone and *N*-(tert-butyl)-2-(phenylthio) benzamide were prepared in the isolated yield of 65% and 43 % as a white crystalline powder from the reaction of compound **76** and phenylboronic acid (**26**) (**Scheme 33**).



Scheme 33

The structures of compounds **5** and **73** were confirmed using ^1H NMR and ^{13}C NMR spectra. The ^1H NMR spectrum of benzophenone (**5**) showed signals resonating in the aromatic region δ_{H} 7.81-7.27 which integrated for 5 protons due to the symmetrical nature of compound **5** similar to that reported by Villabos⁶ (**Figure 13**).

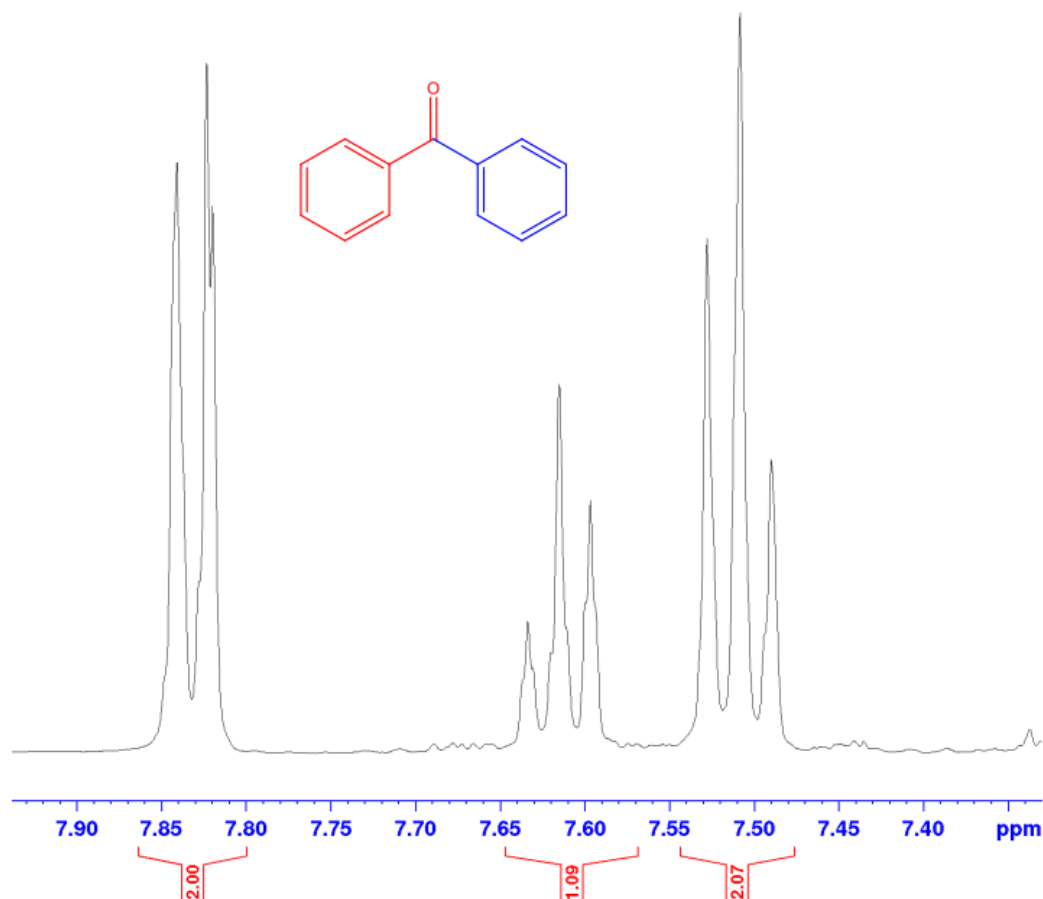


Figure 13: ^1H NMR spectrum for compound **5**

The ^{13}C NMR spectrum of compound **5** has five peaks as expected (**Figure 14**). The distinct peak appearing further downfield at δ_{C} 196.74 is assigned to the carbonyl carbon of the ketone functionality (**Figure 14**).

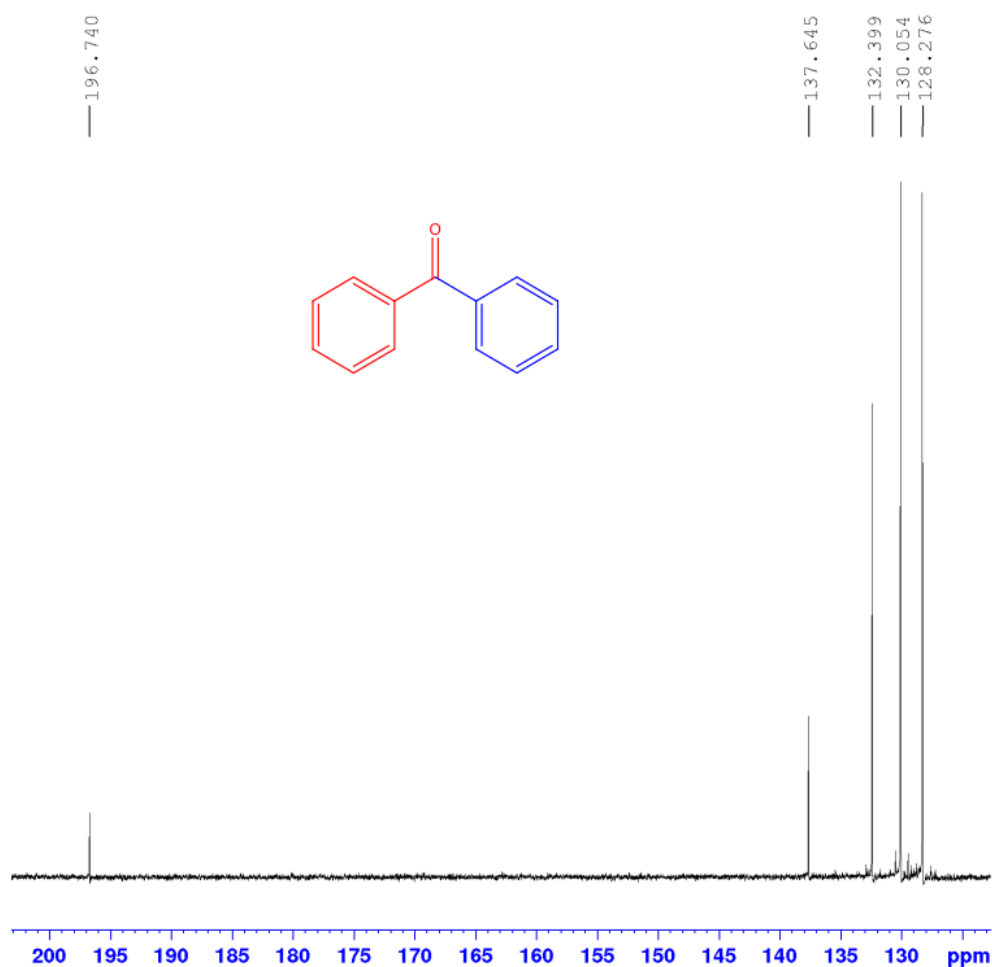


Figure 14: ^{13}C NMR spectrum for compound 5

The ^1H NMR spectrum of *N*-(*tert*-butyl)-2-(phenylthio) benzamide (**73**) showed a singlet at δ_{H} 1.38 ppm integrating for 9 protons owing to the three methyl groups of the *tert*-butyl functionality and a broad peak at δ_{H} 6.24 ppm integrating for one proton and is assigned to *NH* group of the amide functionality (**Figure 15**).

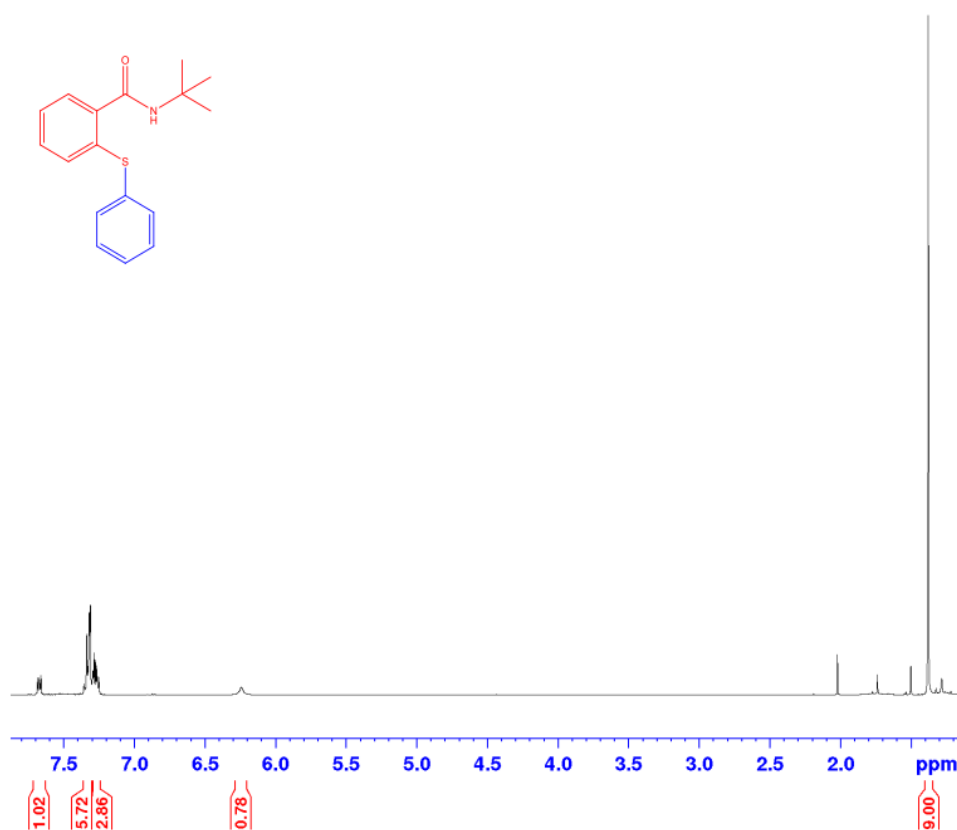
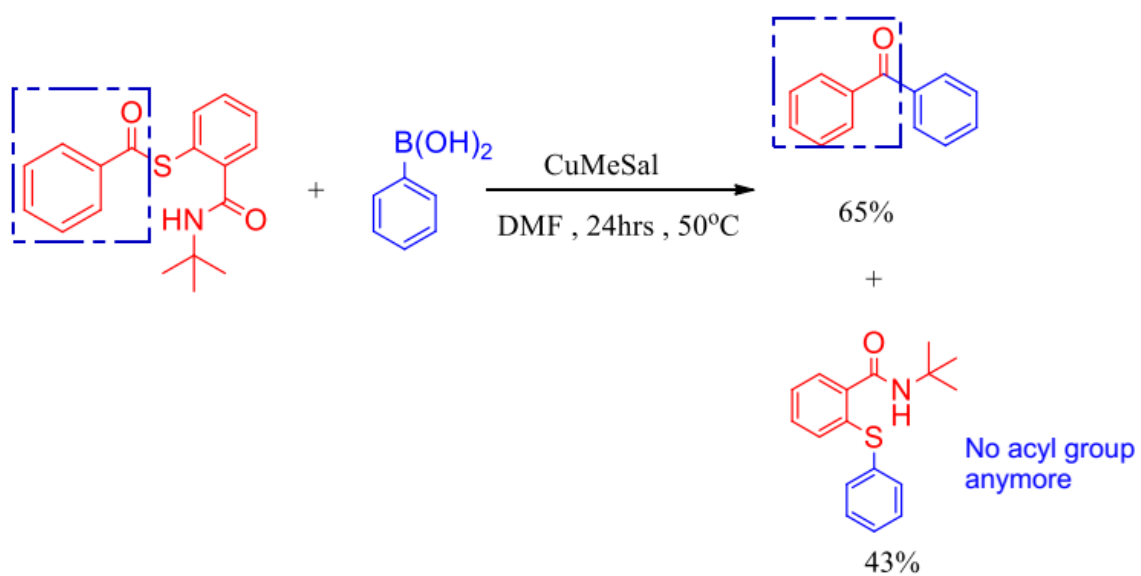


Figure 15: ¹H NMR spectrum for compound **73**

The ¹³C NMR spectrum of compound **73** shows 12 peaks (**Scheme 16**). The carbon peak resonating at δ_c 28.61 ppm is assigned to the three methyl carbons in the tert-butyl group. The peak appearing further downfield, relative to the methyl carbons, at δ_c 51.92 ppm is assigned to the tertiary carbon attached to the three methyl groups. When comparing the ¹³C NMR spectrum of compound **73** with compound **68**, it is noted there is a disappearance of carbonyl peak at 192.17 ppm from the spectrum of thioether **73** relative to the thioester **68** (**Scheme 34**). This observation confirms a successful transfer of the acyl group from the thioester to the nucleophilic phenyl boronic acid to form the desired ketone. The peak resonating at δ_c 166.94 ppm is assigned to the amide carbonyl carbon (**Scheme 34**).



Scheme 34

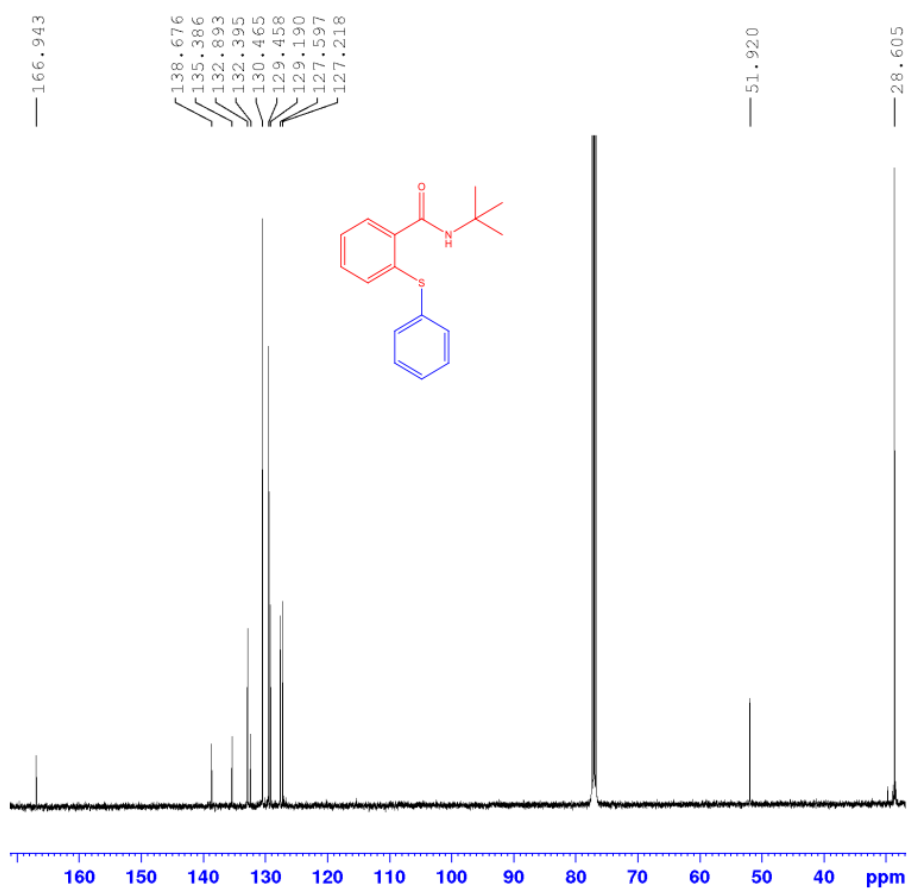
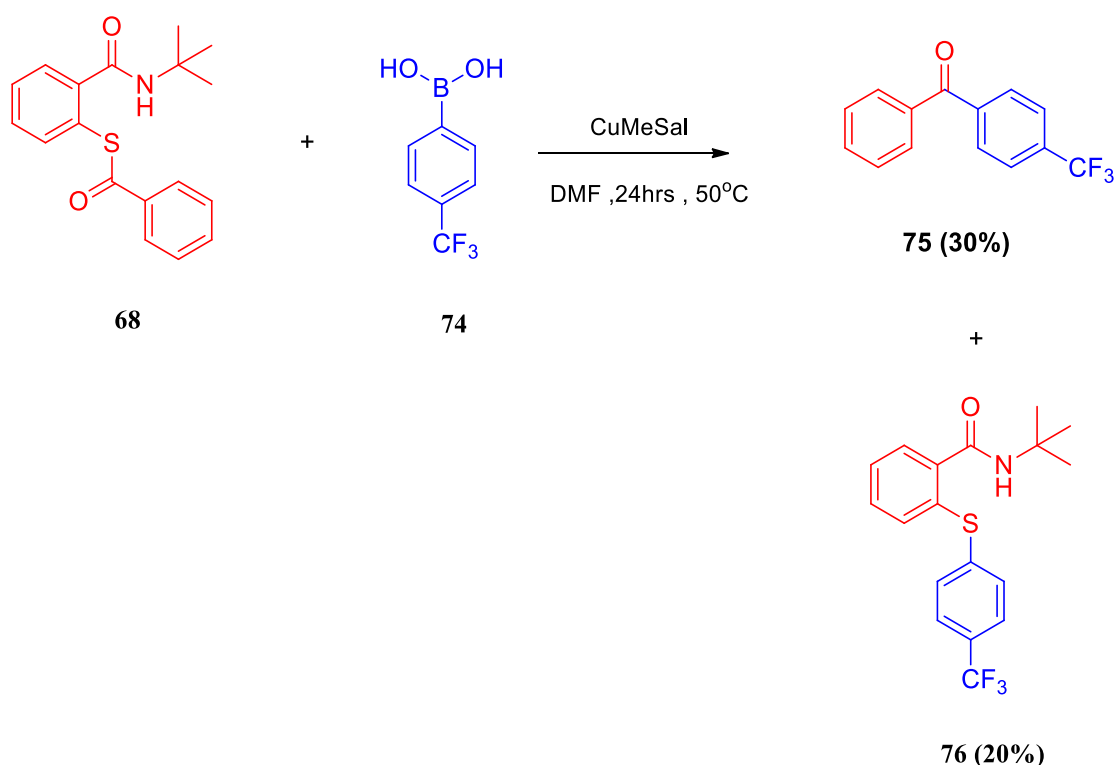


Figure 16: ^{13}C NMR spectrum for compound 73

3.2.2 The synthesis of phenyl(4-(trifluoromethyl)phenyl) methanone

The coupling of compound **68** with a phenylboronic acid bearing an electron-withdrawing trifluoromethyl group (**74**) furnished an asymmetric ketone **75** and thioether **76** in poor yields, 30% and 20% respectively. The trifluoromethyl group induces a strong withdrawing inductive effect in the phenylboronic acid thus increasing its acidity ⁸ thus reducing compound **74** efficiency as a nucleophile in the coupling reaction. The low yields of the desired ketone product were also a result of an incomplete reaction as evidenced by the appearance of the starting thioester spot on the TLC after 24 hours or reaction time (**Scheme 35**).



Scheme 35

Phenyl(4-(trifluoromethyl) phenyl) methanone (**75**) was obtained as a light-yellow powder and through ^1H NMR spectrum analysis its structure was confirmed. Peaks resonating in the region δ_{H} 7.92 -7.51 ppm integrating for 9 protons are assigned to the aromatic protons in the two benzene rings (**Figure 17**).

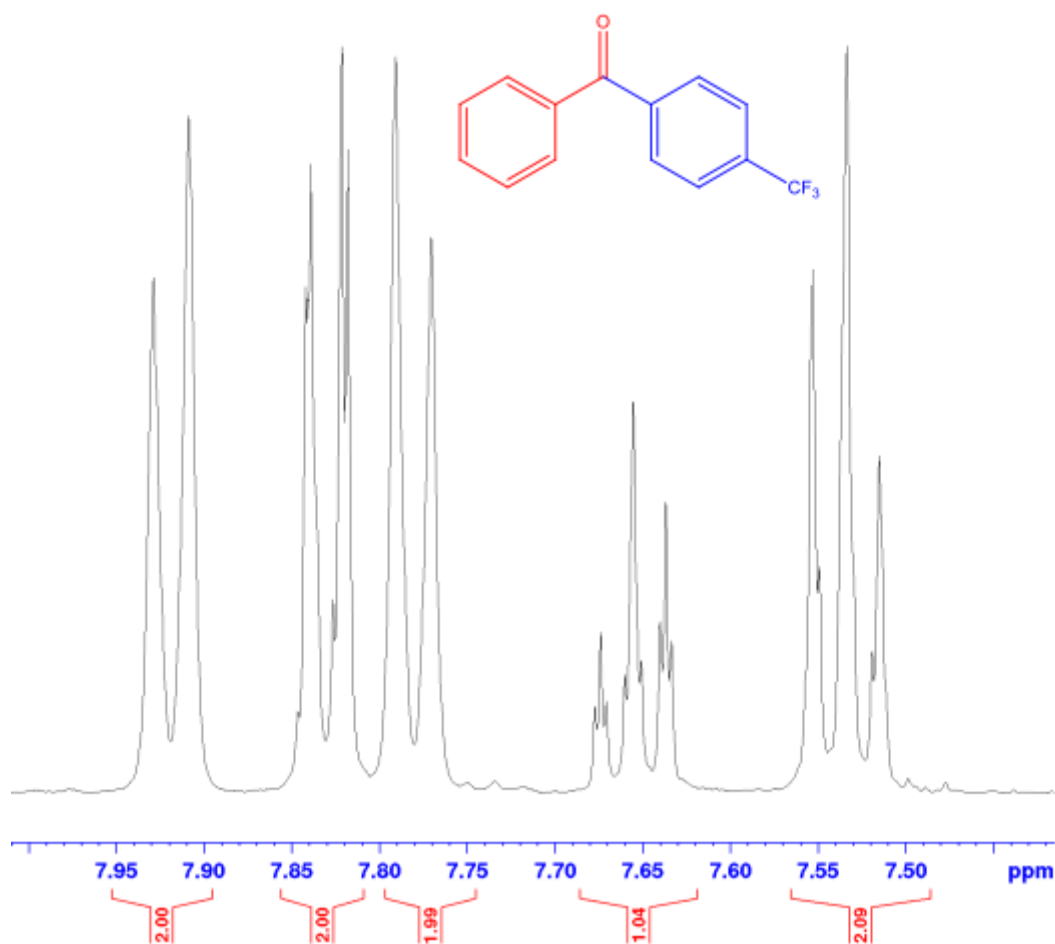


Figure 17: ^1H NMR spectrum for compound 75

S-(2-(tert-butylcarbamoyl) phenyl) benzothioate (**76**) was obtained as a light-yellow crystalline powder and its structure was confirmed by the ^1H NMR spectrum (**Figure 18**). A singlet at δ_{H} 1.34 ppm integrating for 9 protons is assigned to three methyl groups of the tert-butyl functionality and peaks resonating downfield in the region δ_{H} 7.70-7.28 ppm are due to the aromatic protons and integrate for 8 protons.

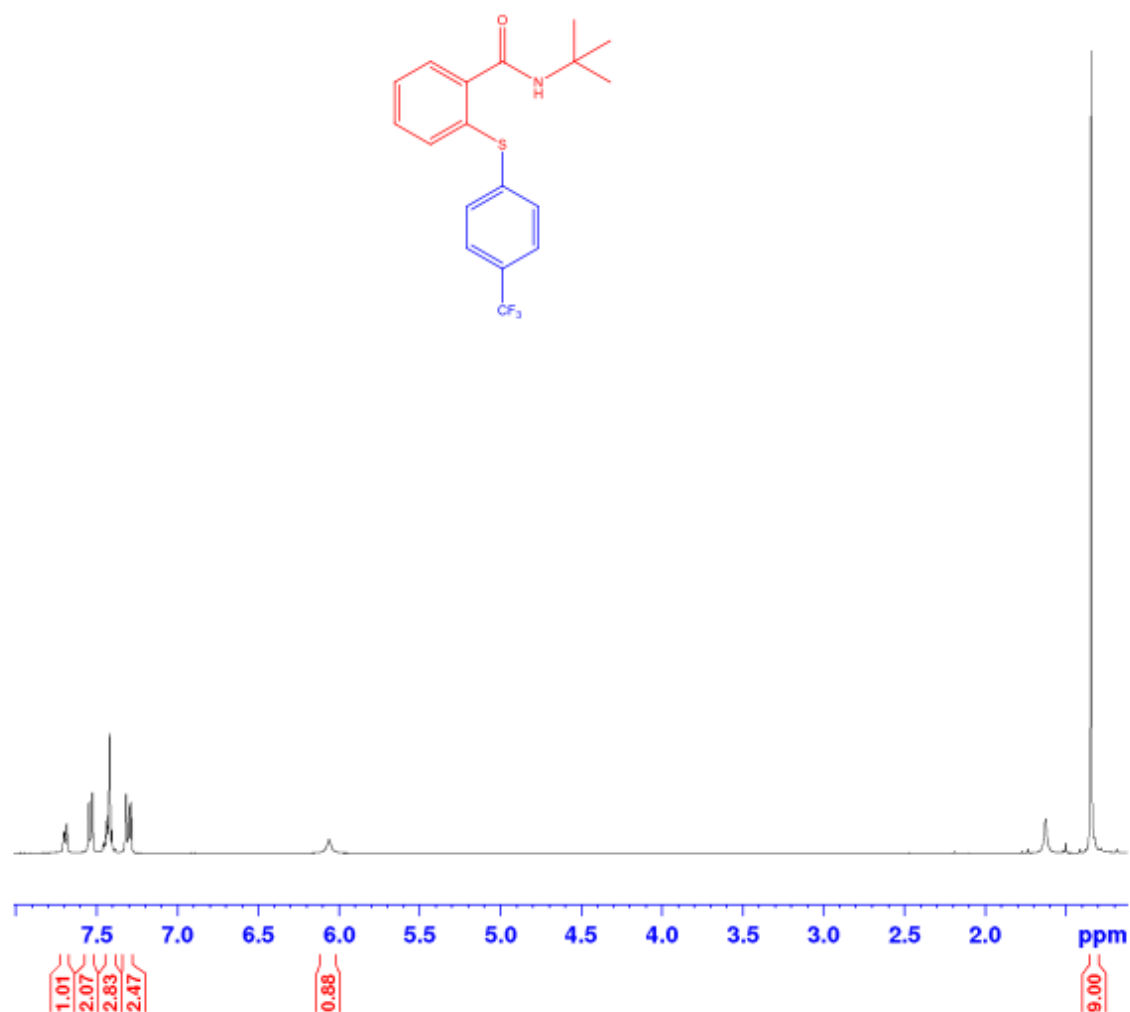
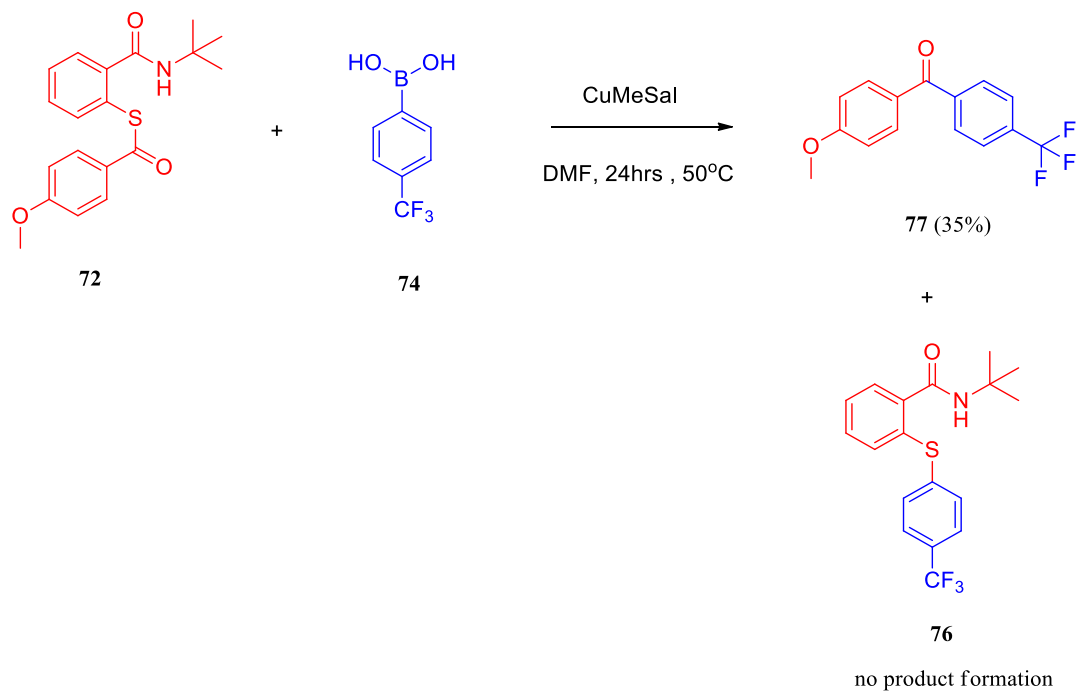


Figure 18: ^1H NMR spectrum for compound 76

3.2.3 Synthesis of (4-methoxyphenyl) (4-(trifluoromethyl)phenyl) methanone

The cross-coupling reaction of boronic acids bearing electron withdrawing functional groups are reported to proceed slower than those bearing electron-donating functional groups because electron-withdrawing groups decrease the nucleophilicity of the carbon atom directly bonded to the boron atom⁸. This effect is reported to slow the transmetalation of the nucleophilic moiety to the catalytic transition metal which decreases the yield of the desired product by promoting formation of side product (through protodeboration reaction)⁹. To test this hypothesis, boronic acid bearing a strongly electron-withdrawing trifluoromethyl group was reacted. The reaction of S-(2-(tert-butylcarbamoyl)phenyl)4-methoxybenzothioate (**72**) with 4-trifluorophenylboronic acid (**74**) went smoothly affording the desired ketone product (**77**) in an unsatisfactory 35% yield. The low yield indeed confirms the hypothesis reported in the

literature. It was also strange to observe that the corresponding thioether (**76**) was not detected in the reaction mixture after the completion of the reaction mixture (**Scheme 36**).



Scheme 37

The ^1H NMR and ^{13}C NMR of the desired ketone **77** is consistent with the structure, **Figure 19 and 20**.

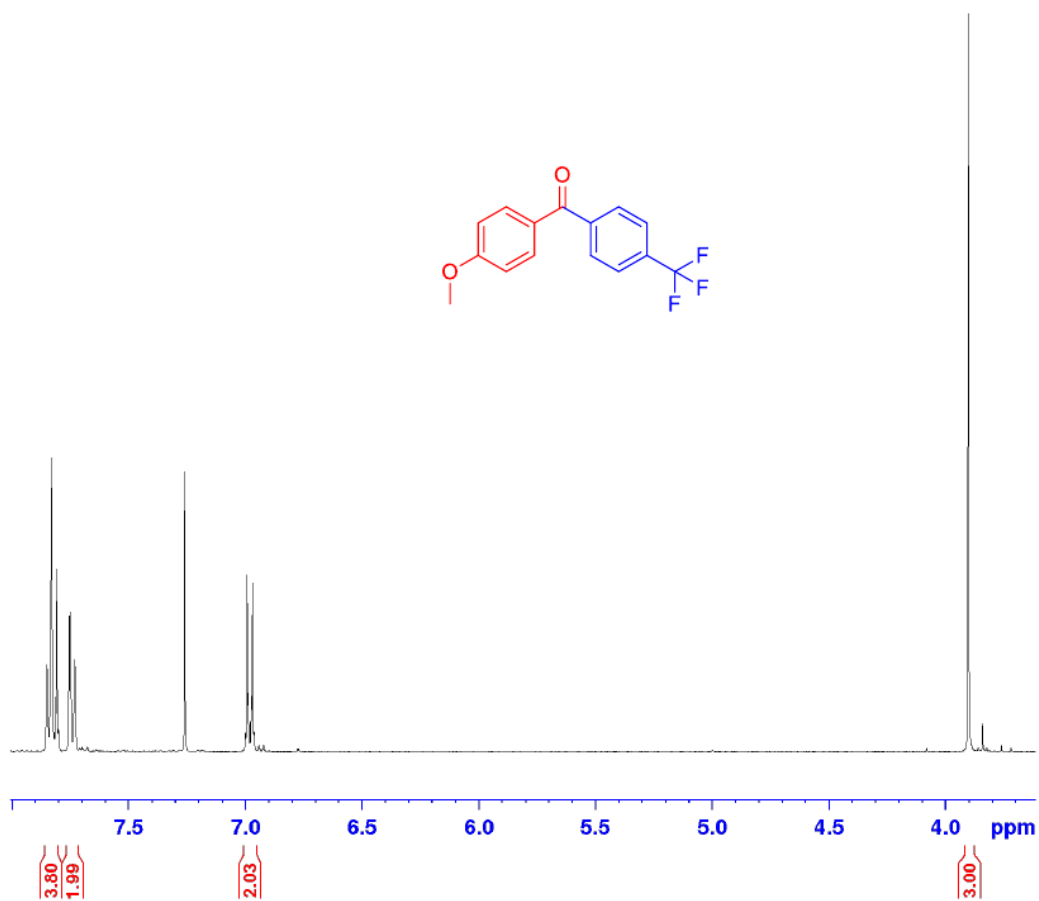


Figure 19: ^1H NMR spectrum for compound 77

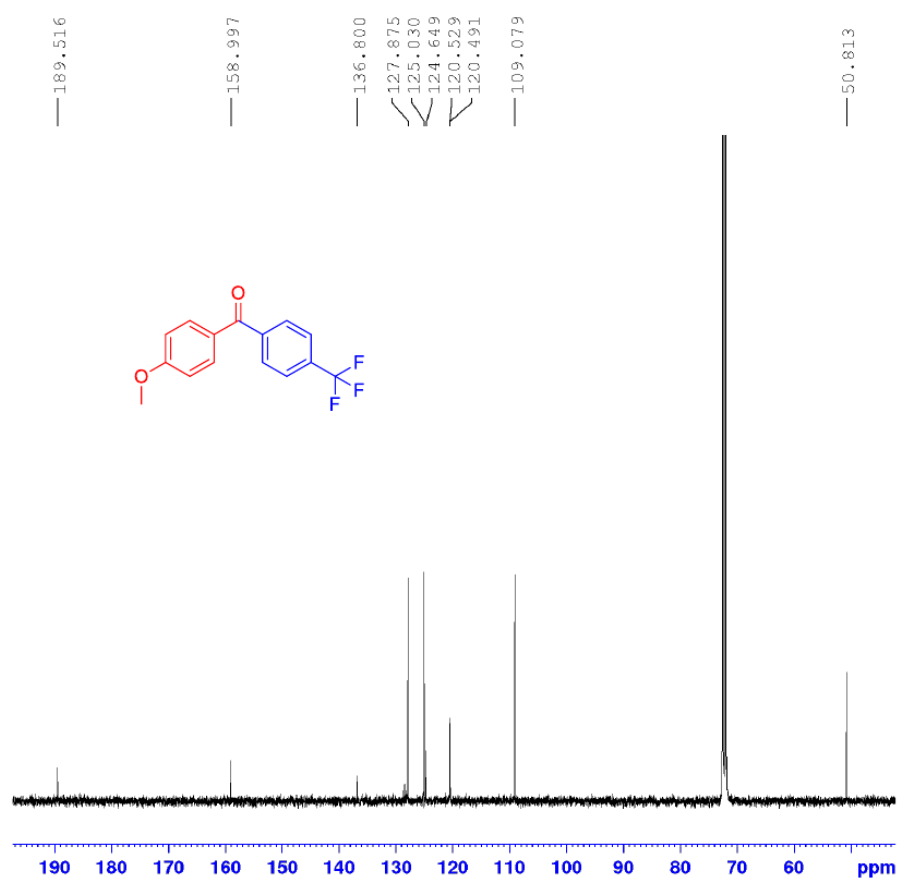
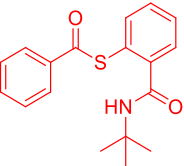
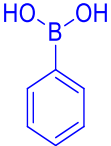
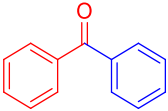
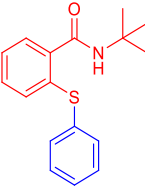
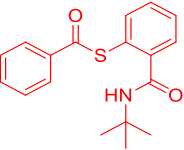
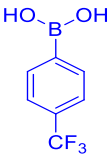
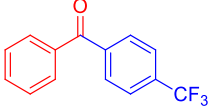
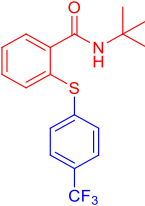
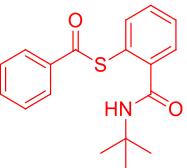
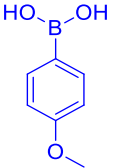
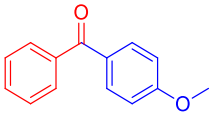
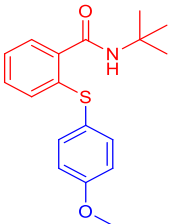
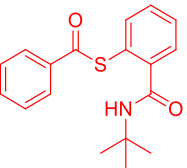
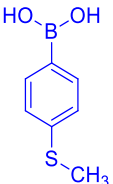
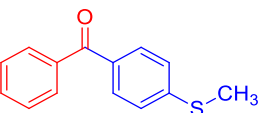
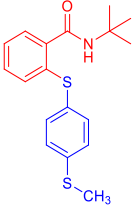
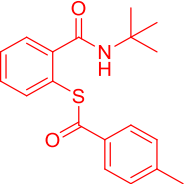
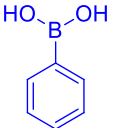
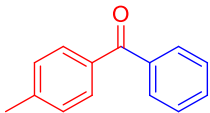
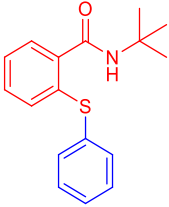
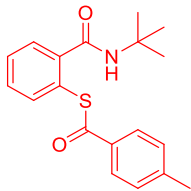
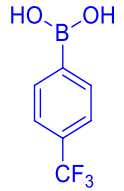
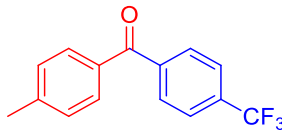
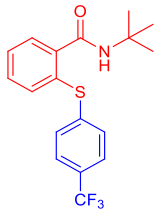
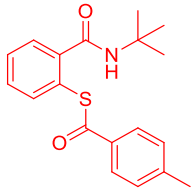
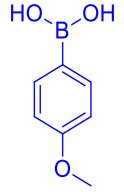
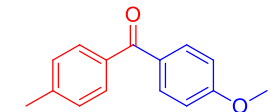
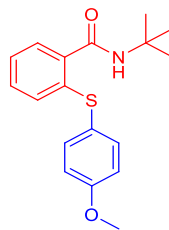
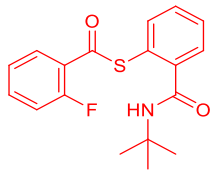
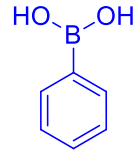
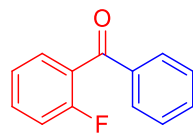
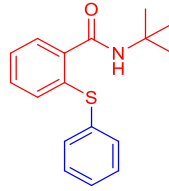


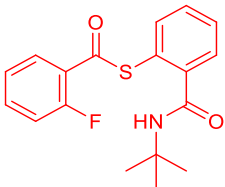
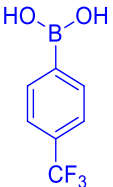
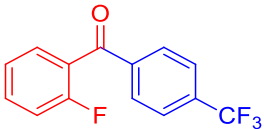
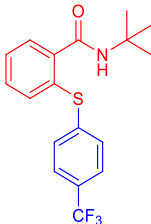
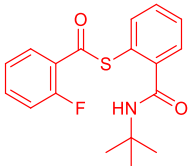
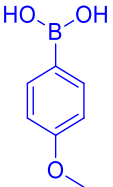
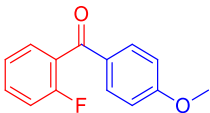
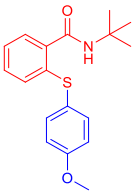
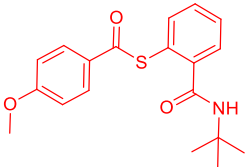
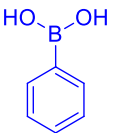
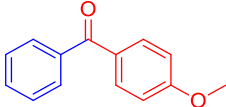
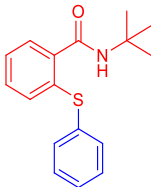
Figure 20 : ^{13}C NMR spectrum for compound 77

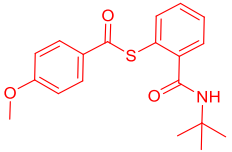
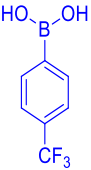
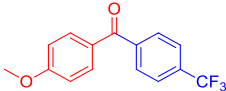
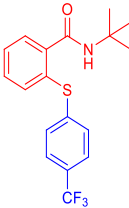
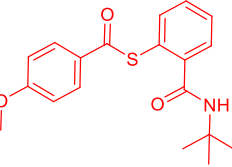
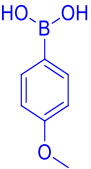
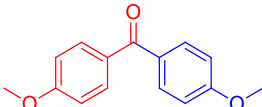
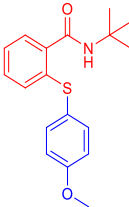
Table 2: Aerobic, copper-catalyzed acylation reactions of phenylboronic acids with thioesters

Entry	Thioester	Boronic acid	Products			
			Ketone	Yield%	Thioether	Yield%
1	 68	 26	 5	65	 73	43
2	 68	 74	 75	30	 76	22

3	 <p>68</p>	 <p>77</p>	 <p>78</p>	38	 <p>79</p>	53
4	 <p>68</p>	 <p>80</p>	 <p>81</p>	38	 <p>82</p>	53
5	 <p>70</p>	 <p>26</p>	 <p>83</p>	39	 <p>73</p>	57

6	 70	 74	 84	20	 76	49
7	 70	 77	 85	35	 79	14
8	 69	 26	 86	26	 73	37

9	 <p>69</p>	 <p>74</p>	 <p>87</p>	58	 <p>76</p>	47
10	 <p>69</p>	 <p>77</p>	 <p>88</p>	41	 <p>79</p>	43
11	 <p>72</p>	 <p>26</p>	 <p>89</p>	35	 <p>73</p>	29

12	 <p>72</p>	 <p>74</p>	 <p>77</p>	27	 <p>76</p>	N.R
13	 <p>72</p>	 <p>77</p>	 <p>90</p>	N.R	 <p>79</p>	N.R

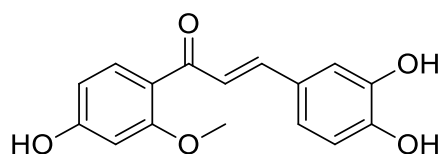
^a Reaction conditions: thioester (1mmol), boronic acid (2.5mmol), CuMeSal (5%mmol) , DMF (5 mL) , 50°C ,24hrs .^{b, c} Isolated yields

The cross-coupling reactions of boronic acid bearing electron-donating groups (i.e., methoxy and methylthio) with thioester substituted with electron-neutral hydrogen atom was not favourable producing the desired ketones in poor 38% yields (**Table 2, entries 3 and 4**).

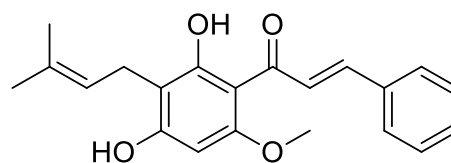
On the other hand, the thioester *para*-substituted with an electron-donating methyl group also sluggishly coupled with boronic acid bearing electron neutral as well as donating functionalities furnishing the desired ketones in 39% and 35% yields, respectively (**Table 2, entries 5 and 7**). However, the reaction of the same thioester *para*-substituted with an electron-donating methyl group with boronic acid bearing a strongly deactivating trifluoromethyl group struggled to pass the activation energy thus producing (4-methylphenyl) (4-(trifluoromethyl) phenyl) methanone in only 20% yield, (**Table 2, entry 6**). The poor yields obtained for (4-methylphenyl) (4-(trifluoromethyl)phenyl) methanone may be attributed to the incomplete reaction evidenced by the presence of the starting material after the reaction time.

3.3 Aerobic, Cu-catalysed synthesis of Chalcones

Chalcone are aromatic ketones with two aromatic rings linked through a three carbon α,β -unsaturated carbonyl system i.e. 1,3-diphenyl-2-propene-1-one¹⁰. The chemistry of chalcones has been of great interest to organic chemists due to their open chain mode and the ability to modify their skeletal structure¹⁰ to produce a new class of organic compounds such as isoxazoles¹¹, pyrazoles¹² and azachalcones¹³. Chalcone are also the main biogenetic precursors for the synthesis of flavonoids and isoflavonoids which are customary constituents of the human diet¹⁴. Chalcones have received special attention, not only from the synthetic and biosynthetic perspectives¹⁵ but also for their diverse and interesting biological activities and potential therapeutic and pharmacological properties¹⁵. Chalcones have shown a variety of biological activities such as antibacterial¹⁶, anti-HIV¹⁷ and anti-inflammatory¹⁸ just to mention a few. An example of this is the Sappan chalcone, which is a known constituent of Sappan Lignum has shown anti-inflammatory activity¹⁹ while Xanthohumol has been reported to have anti-cancer as well as anti-HIV-1 properties¹⁷ (**Figure 20**).



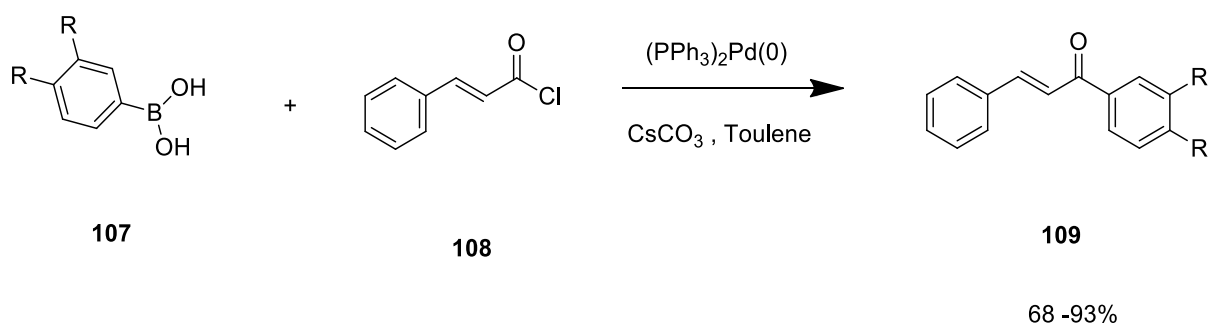
Sappanchalcone



Xanthohumol

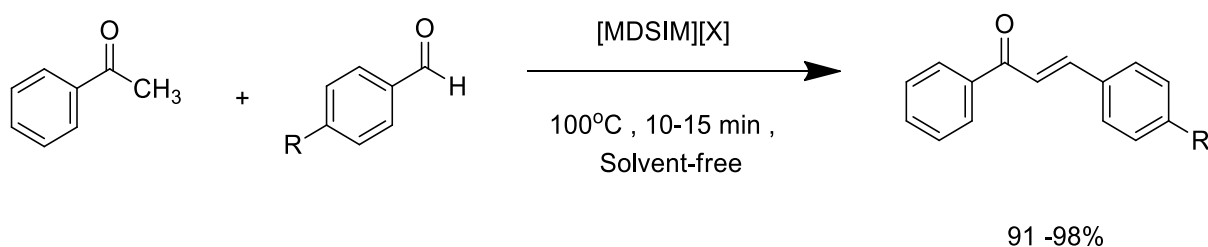
Figure 20: Examples of Chalcones

Owing to their attractive properties as well as their importance in the pharmaceutical industry, a lot of methods have been reported on the synthesis of various chalcones. In 2003 Eddarir and co-workers, using a method previously reported by McCarthy *et al*²⁰, managed to synthesize various chalcones through the coupling of phenylboronic acids (**107**) with cinnamoyl chloride (**108**) to produce the desired product (**109**) in moderate to excellent yields²¹ (**Scheme 37**).



Scheme 37

The bulk of reported chalcones and their derivatives are produced using the Claisen-Schmidt reaction in a polar solvent. A recent and modified Claisen-Schmidt reaction is reported by Das and co-workers and it is a solvent-free reaction between benzaldehyde and acetophenone, in the presence of an ionic liquid catalyst [MDSIM][X], which leads to various chalcones in excellent yields 91 -98%²² (**Scheme 38**).



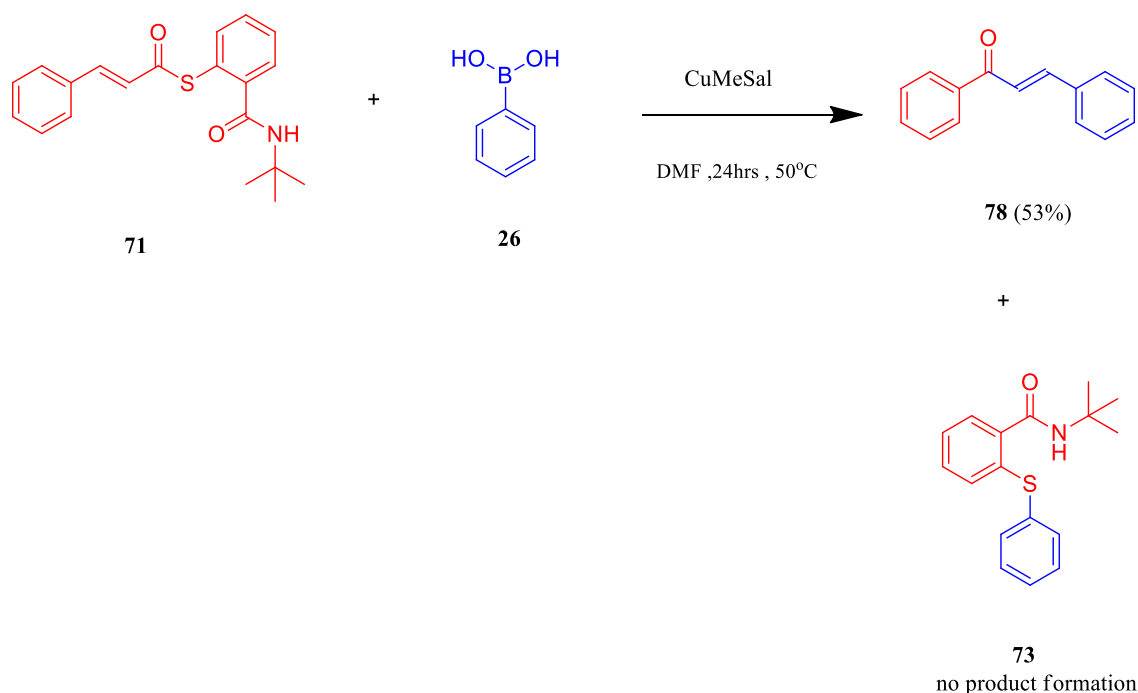
Scheme 38

To the best of our knowledge, the Liebeskind-Srogl reaction has never been used in the synthesis of chalcones, as a result, a successful application of Liebeskind-Srogl reaction in the synthesis of chalcones will be of great advantages in terms of expanding the scope of method used for the preparation of chalcones. In addition, using Liebeskind-Srogl cross-coupling reaction is advantageous compared to the traditional methods because of its relatively mild reaction conditions and no base is required (especially for base sensitive functionalities) in the reaction so the scope of reagents that can be used in this procedure is significantly increased.

Below we report on the successful synthesis of chalcone derivatives using the Liebeskind-Srogl cross-coupling reaction.

3.3.1 Synthesis of (E-) 1,3-Diphenyl-2-propen-1-one

(E-)1,3-Diphenyl-2-propen-1-one (**78**) was synthesized from the reaction of (E)-S-(2-(tert-butylcarbamoyl) phenyl) 3-phenylprop-2-enethioate (**71**) and phenylboronic acid (**26**) in DMF. The desired product **78** was obtained in moderate yield 53% after purification through column chromatography (**Scheme 39**).



Scheme 39

To confirm a successful synthesis of (*E*)-1,3-Diphenyl-2-propen-1-one (**91**), a small sample of the product was analysed using both ^1H and ^{13}C NMR spectroscopy. The ^1H NMR spectrum showed a total of 12 protons consistent with the number of protons expected from the desired product (**91**). The aromatic region of the spectrum revealed multiplet peaks in the region 7.40-7.70 ppm, these peaks are assigned to the aromatic protons on both aromatic rings. A broad doublet (which resembles two singlets) resonating at 7.80-7.88 ppm has a $J = 15.7$ Hz which signifies the *trans* configuration of the vinyl protons (**Figure 22**).²³

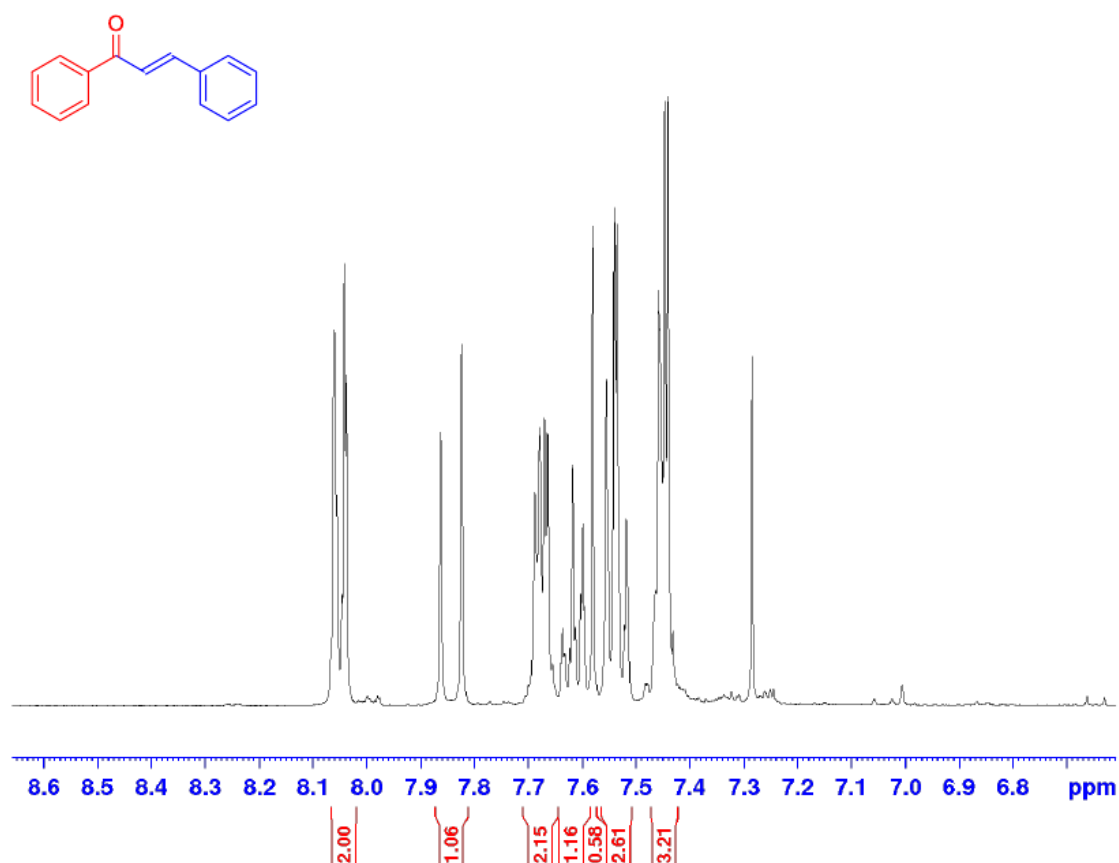


Figure 22: ^1H NMR spectrum for compound 78

The ^{13}C NMR of compound **78** (**Figure 23**) showed 11 peaks. Peaks resonating at 122.17 ppm and further downfield at 144.89 ppm are assigned to the 2 carbons of the vinyl group. The peak resonating at 190.63 ppm is assigned to the carbonyl carbon of the ketone functionality. Peaks

resonating from 128.46 to 138.25 ppm are a result of the carbons in the 2 benzene rings.

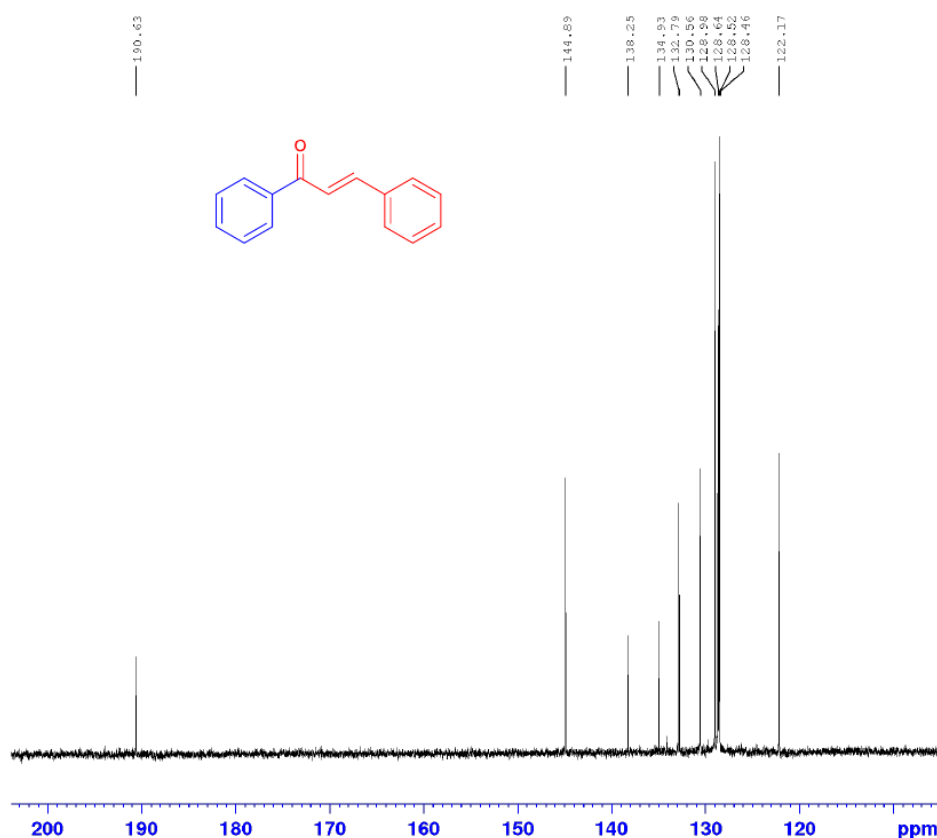
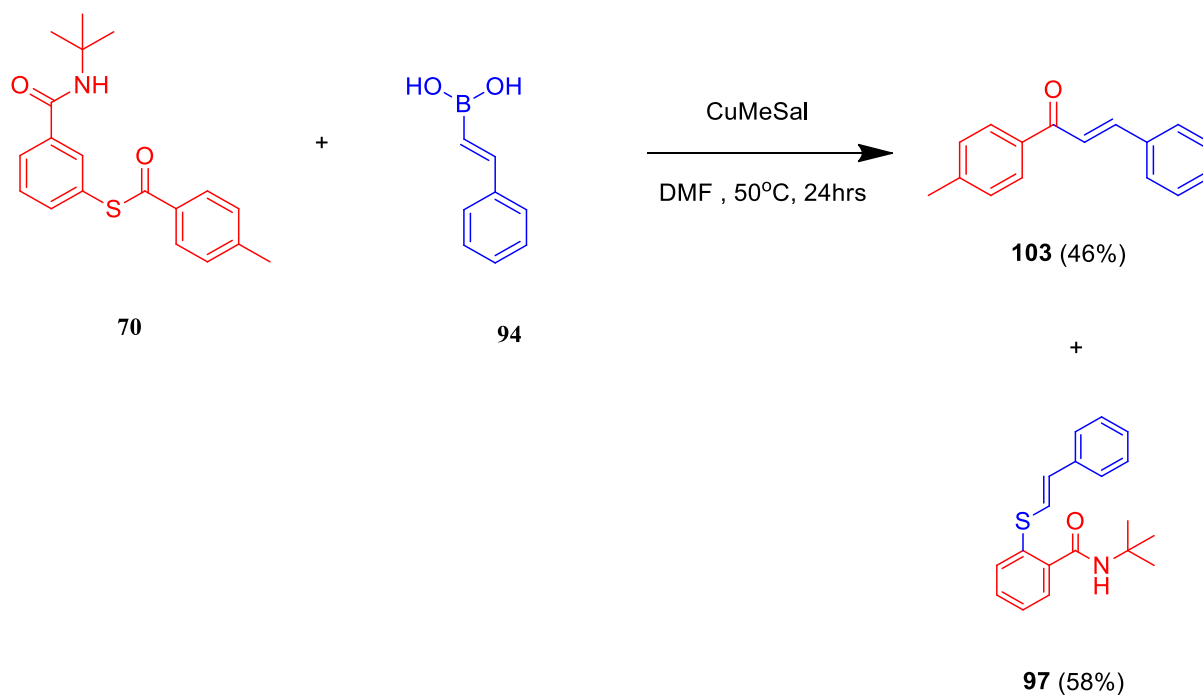


Figure 23: ¹³C NMR spectrum for compound 78

A successful synthesis of (*E*)-1,3-Diphenyl-2-propen-1-one using Libeskind Srogl cross-coupling reaction was a great achievement given that this reaction has never been used in the synthesis of chalcones. With the first successful reaction at hand, other chalcones bearing electron withdrawing and electron donating functional groups were synthesised.

3.3.2 Synthesis of (*E*)-3-phenyl-1-(*p*-tolyl)prop-2-en-1-one

The coupling of compound **70** with trans-2-vinylphenylboronic acid (**94**) furnished (*E*)-3-phenyl-1-(*p*-tolyl)prop-2-en-1-one (**103**) and (*E*)-*N*-(tert-butyl)-2-(styrylthio)benzamide (**97**) as a light-yellow crystalline powder with a yield of 46% and 37% , respectively.⁶ The increase in yield could be due to the presence of the electron-donating vinyl group²⁴ which is able to activate the aromatic ring through a resonance donating effect (**Scheme 40**).



Scheme 40

The ^1H NMR spectrum (**Figure 3.19**) of compound **103** showed a singlet resonating at δ_{H} 2.47 ppm integrated for 3 protons corresponding to the methyl substituent on the aromatic ring. Peaks resonating at 7.58 and 7.98 ppm are assigned to the 2 protons of the vinyl group.

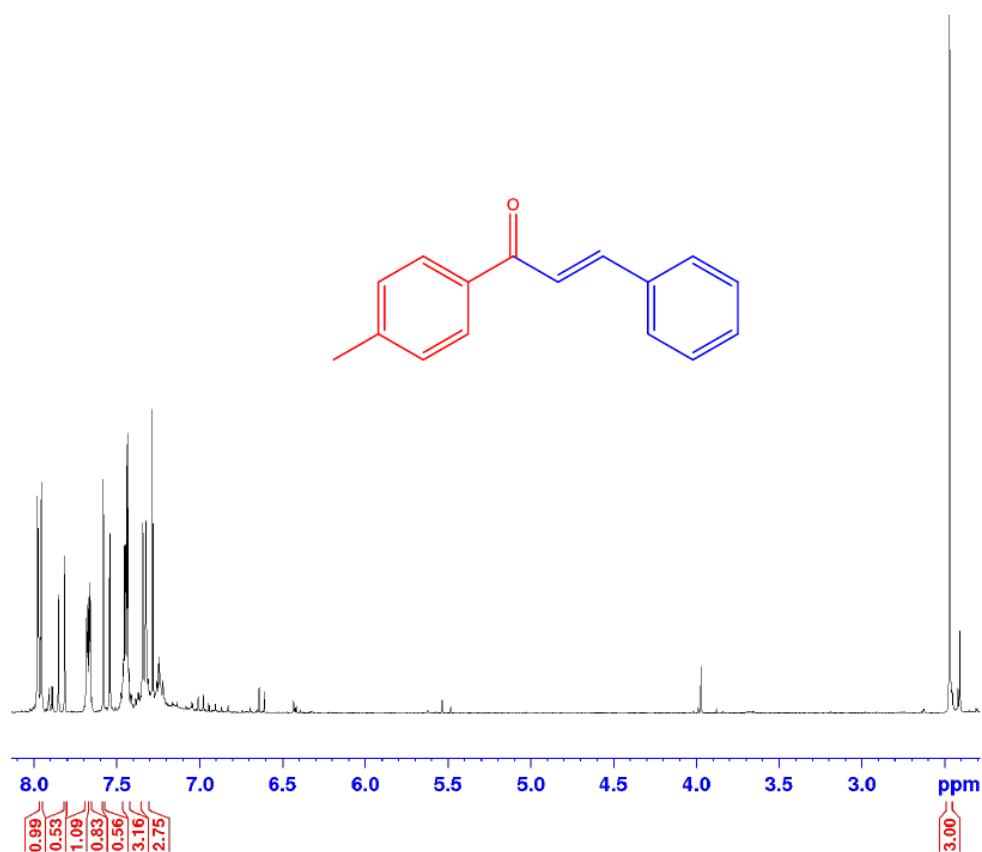
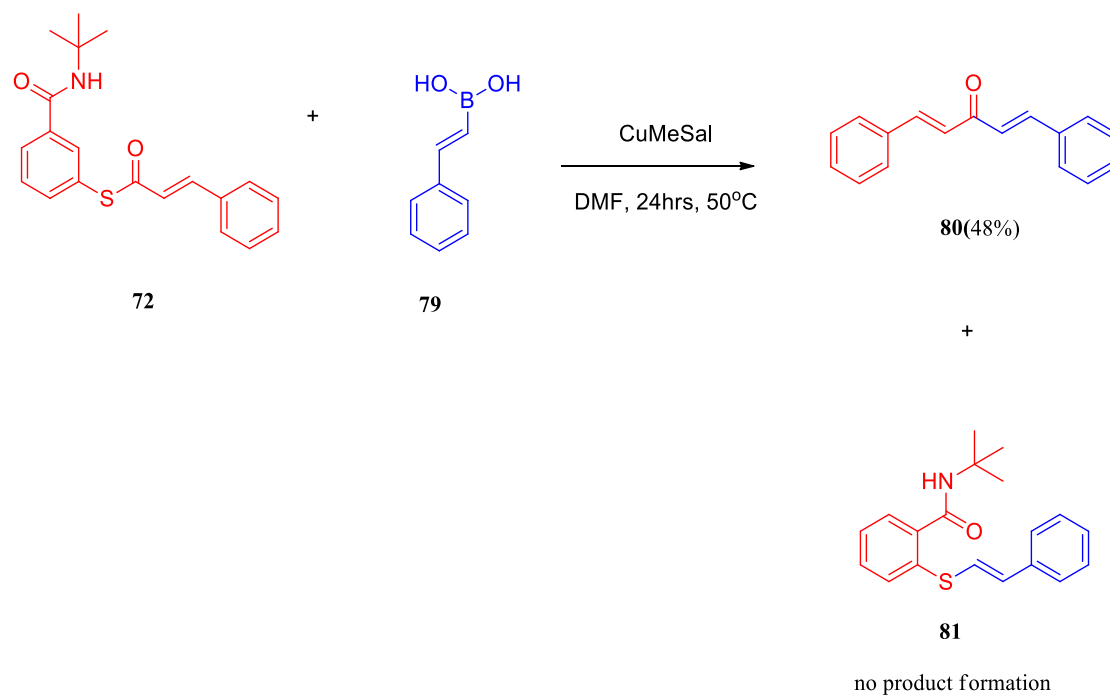


Figure 24: ¹H NMR spectrum for compound 103

3.3.3 Synthesis of (1E,4E)-1,5-diphenylpenta-1,4-dien-3-one

The coupling of compound **72** with 2-transvinylphenylboronic acid (**79**) furnished desired product, (1E,4E)-1,5-diphenylpenta-1,4-dien-3-one (**80**) in low 48% yield. The formation of the expected thioether **81** was not observed during a TLC analysis. The reason as to why other thioethers are not detected on TLC analysis is not yet known (**Scheme 41**)



Scheme 41

^1H and ^{13}C NMR spectrum of (1E,4E)-1,5-diphenylpenta-1,4-dien-3-one (**80**) was less complex given its symmetric structure. The ^1H NMR spectrum showed five aromatic protons resonating in the range 7.4-7.70 ppm. The two vinyl protons are distinct, with the vinyl proton close to the carbonyl resonating downfield at about 7.79 ppm and the other vinyl proton resonating a little upfield at about 7.12 ppm. Both vinyl protons have a coupling constant (J) close to 15 Hz signifying that they have adopted a *trans*-configuration.

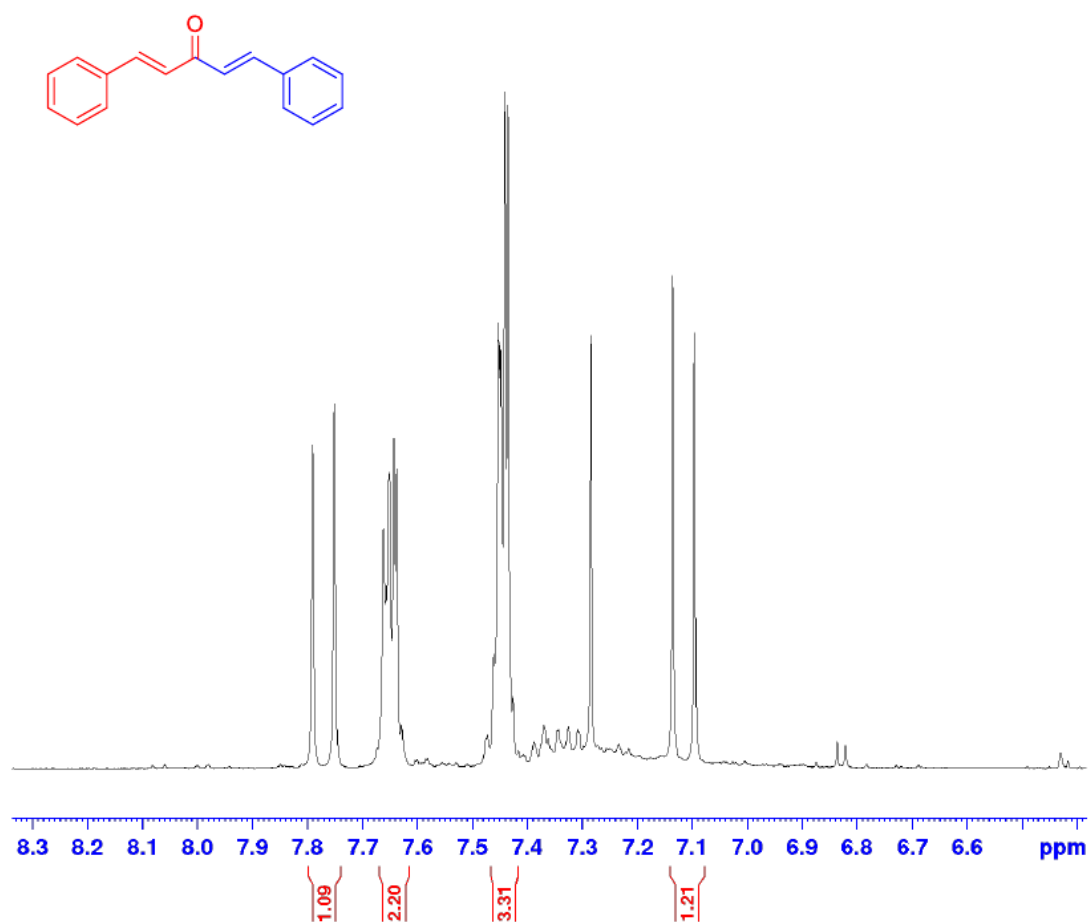


Figure 25: ^1H NMR spectrum for compound **80**

The, ^{13}C NMR spectrum of compound **80** (**Figure 26**) only showed 7 peaks as expected. The peaks resonating at 125.46 and 143.33 ppm assigned to the 2 carbons of the vinyl group. A peak, further downfield, resonating at 188.94 ppm corresponding to the carbonyl carbon.

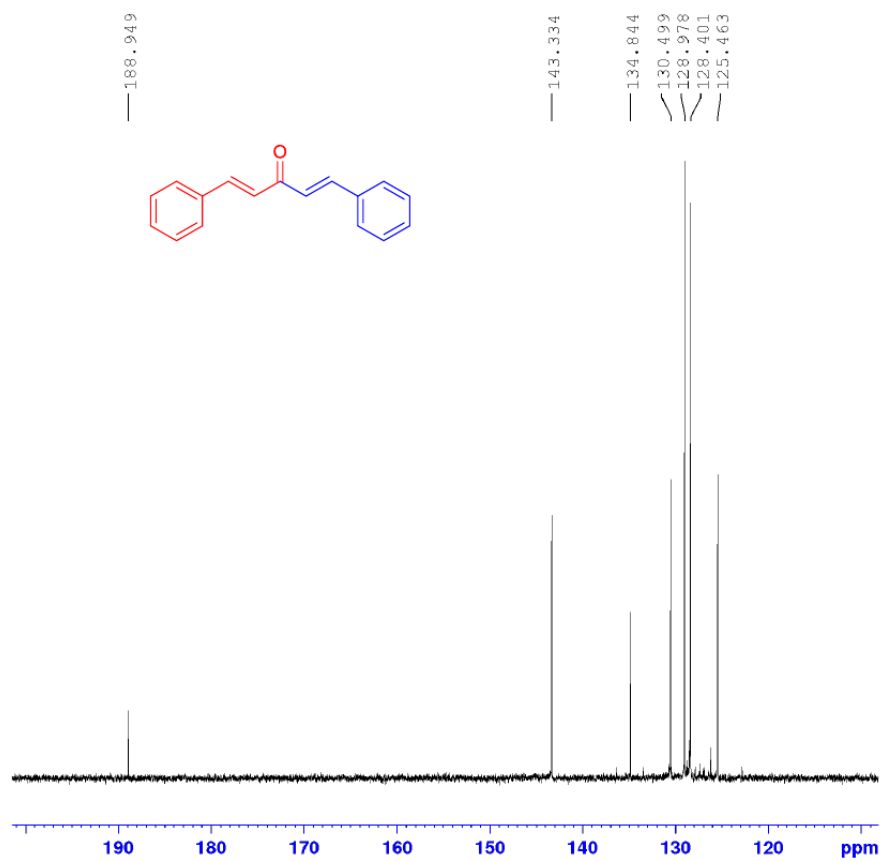
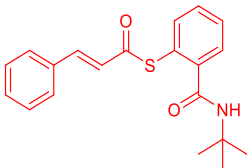
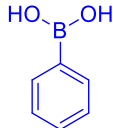
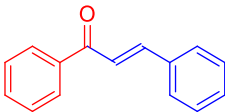
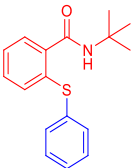
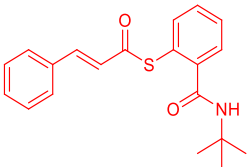
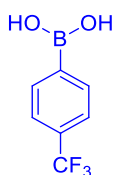
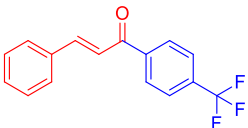
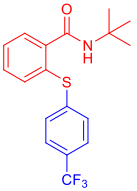
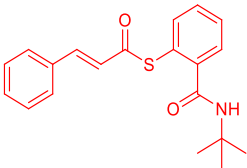
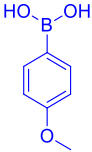
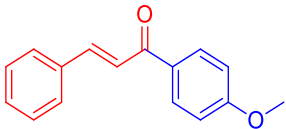
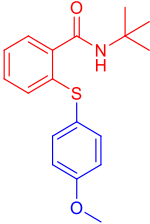
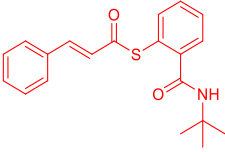
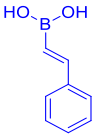
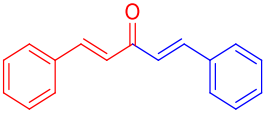
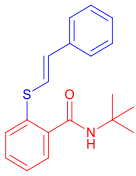
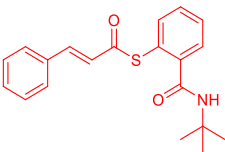
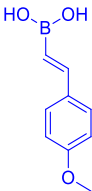
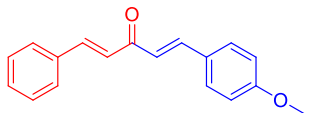
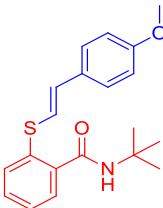
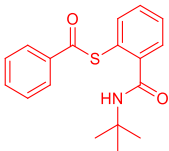
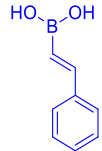
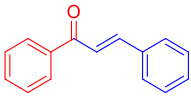
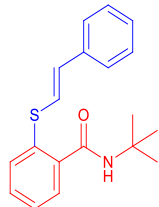
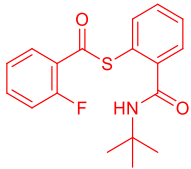
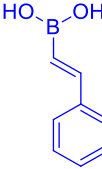
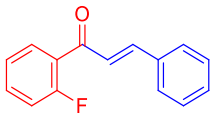
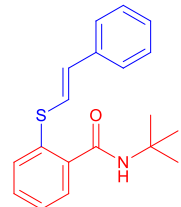
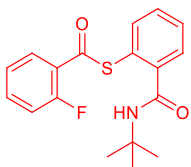
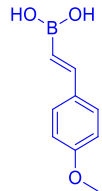
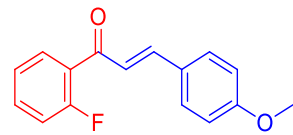
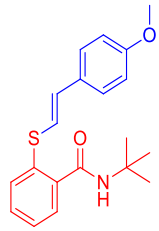


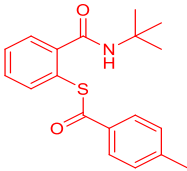
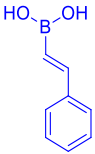
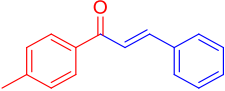
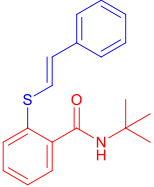
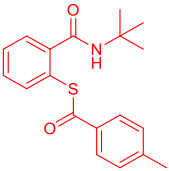
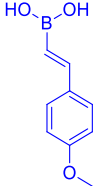
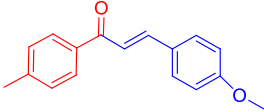
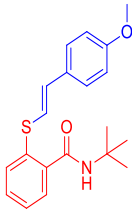
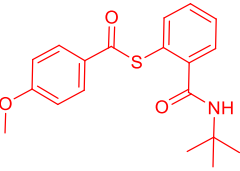
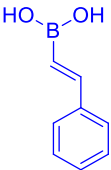
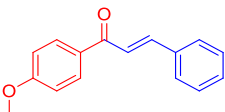
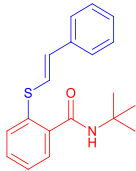
Figure 26: ¹³C NMR spectrum for compound 80

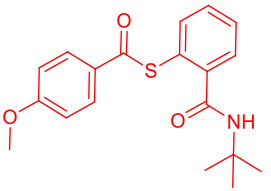
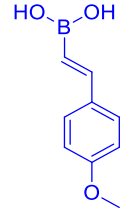
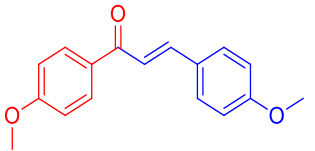
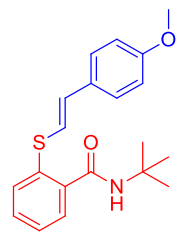
Table 3 : Summary of Aerobic Copper-Catalysed synthesis of Chalcones

Entry	Thioester	Boronic acid	Products			
			Chalcone	Yield %	Thioether	Yield %
1	 <p>71</p>	 <p>26</p>	 <p>91</p>	53	 <p>73</p>	N.R
2	 <p>71</p>	 <p>74</p>	 <p>92</p>	32	 <p>73</p>	N.R

3	 <p>71</p>	 <p>77</p>	 <p>93</p>	N.R	<p>76</p> 	N.R
4	 <p>71</p>	 <p>95</p>	 <p>96</p>	48	<p>94</p>  <p>97</p>	N.R
5	 <p>71</p>	 <p>98</p>	 <p>99</p>	N.R	 <p>100</p>	N.R

6	 <p>68</p>	 <p>95</p>	 <p>91</p>	45	 <p>97</p>	32
7	 <p>69</p>	 <p>95</p>	 <p>101</p>	89	 <p>97</p>	46
8	 <p>69</p>	 <p>98</p>	 <p>102</p>	41	 <p>97</p>	54

9	 <p>70</p>	 <p>95</p>	 <p>103</p>	46	<p>100</p>  <p>97</p>	58
10	 <p>70</p>	 <p>98</p>	 <p>104</p>	26	 <p>100</p>	32
11	 <p>72</p>	 <p>95</p>	 <p>105</p>	N.R		N.R

12	 <p>72</p>	 <p>98</p>	 <p>106</p>	N.R	<p>97</p>  <p>100</p>	N.R
----	--	--	---	-----	--	-----

^aReaction conditions : thioester (1mmol), boronic acid (2.5mmol), CuMeSal (5%mmol) , DMF (5 mL) , 50°C ,24hrs .^{b, c} Isolated yields

The cross coupling reaction of phenyl boronic acid with vinyl thioester furnished the desired unsubstituted chalcone in 53% yield (**Table 3, entry 1**). The reactivity of the same vinyl thioester (**71**) was not as favoured when it was coupled with boronic acid substituted with a strongly electron withdrawing trifluoromethyl functional group as it generated the desired *para*-substituted chalcone in lower 32% yield (**Table 3, entry 2**). The coupling reaction of boronic acid with *para*-substituted electron donating methoxy group (**77 and 98**) did not seem to favour the formation of the desired chalcones as both reactions did not initiate, only starting material were detected after 24 hours of stirring (**Table 3, entries 3 and 5**).

On the other hand, thioester *ortho*-substituted with fluoro-atom readily coupled with electron neutral as well as electron rich vinyl boronic acid (**95 and 98**) producing the desired chalcones in 89% and 41% yields, respectively (**Table 3, entries 7 and 8**). The corresponding thioether complementary products (**97 and 100**) were also isolated in 46% and 54% yields, respectively (**Table 3, entries 7 and 8**). Tollyl thioester also managed to cross-coupled with electron-neutral as well as electron rich vinyl boronic acids giving the desired chalcones in 46% and poor 26% yields, respectively (**Table 3, entries 9 and 10**). The corresponding thioether products were also isolated ((**Table 3, entries 9 and 10**). Lastly the cross-coupling between thioester bearing an electron withdrawing group, methoxy, on the *para* position with either 2-transvinylphenylboronic acid (**94**) or *trans*-2-(4-Methoxyphenyl) vinylboronic (**97**) acid did not produce the desired product as only the starting materials were present after 24hrs (**Table 3, entries 11 and 12**).

3.4 Conclusion

In conclusion, five thioesters were successfully synthesized and isolated, using previously reported methods, in poor to moderate yields (35-54%). With the thioesters at hand, thioester **68** was used in the optimization of the Liebeskind-Srogl cross-coupling reaction by expanding the scope using different thiophilic catalysts. The proposed thiophilic catalysts, namely: $\text{Zn}(\text{OAc})_2$, $\text{Cu}(\text{OAc})_2$ and Silver benzoate proved to be ineffective in this protocol as they did not promote the coupling reaction.

The optimized cross-coupling reaction conditions were used to successfully synthesize thirteen asymmetric ketones, bearing either electron-donating or withdrawing groups, in poor to moderate yield (20-65%) using various boronic acids as nucleophiles.

We also successfully synthesized eight chalcones in poor to excellent yields 26-89%. The significance of this specific study is that it reports on a novel synthesis of Chalcones using the aerobic, Cu^{I} -mediated Liebeskind-Srogl cross-coupling reaction, which to the best of our knowledge has never been reported before.

3.5 Future work

For future work, we would like to expand the scope of thiophilic carboxylate catalysts that can be used in aerobic Libeskind-Srogl cross coupling reaction to investigate if there could be a cheaper and more efficient alternative to the already well established CuMeSal catalyst. It is common knowledge that catalysts behave differently in various reaction conditions. We would like to investigate which reaction conditions would be better suited for transition metal complexes, Zinc acetate and Silver benzoate in order for them to become efficient catalysts in this protocol.

3.6 References

- (1) Li, J.; Jiang, Y.; Tu, P. F. Xanthone O-Glycosides and Benzophenone O-Glycosides from the Roots of *Polygala Tricornis*. *J. Nat. Prod.* **2005**, 68 (12), 1802–1804. <https://doi.org/10.1021/np050347l>.
- (2) Mademtzoglou, D.; Akmoutsou, P.; Kounatidis, I.; Franzios, G.; Drosopoulou, E.; Vokou, D.; Mavragani-Tsipidou, P. Applying the *Drosophila* Wing Spot Test to Assess the Genotoxic Impact of 10 Essential Oil Constituents Used as Flavouring Agents or Cosmetic Ingredients. *Flavour Fragr. J.* **2011**, 26 (6), 447–451. <https://doi.org/10.1002/ffj.2081>.
- (3) Tan, Y.; Siebert, K. J. Quantitative Structure-Activity Relationship Modeling of Alcohol, Ester, Aldehyde, and Ketone Flavor Thresholds in Beer from Molecular Features. *J. Agric. Food Chem.* **2004**, 52 (10), 3057–3064. <https://doi.org/10.1021/jf035149j>.
- (4) Li, H.; Gao, X.; Ding, H.; Yang, M.; Pu, Q. Highly Efficient Suzuki Cross-Coupling Reaction within an Open Channel Plastic Microreactor Immobilized with Palladium Complexes. *Microfluid. Nanofluidics* **2012**, 12 (6), 981–989. <https://doi.org/10.1007/s10404-011-0932-0>.
- (5) Leggio, A.; Belsito, E. L.; De Luca, G.; Di Gioia, M. L.; Leotta, V.; Romio, E.; iciliano, C.; Liguori, A. One-Pot Synthesis of Amides from Carboxylic Acids Activated Using Thionyl Chloride. *RSC Adv.* **2016**, 6 (41), 34468–34475. <https://doi.org/10.1039/c5ra24527c>.
- (6) Villalobos, J. M.; Srogl, J.; Liebeskind, L. S. A New Paradigm for Carbon-Carbon Bond Formation: Aerobic, Copper-Templated Cross-Coupling. *J. Am. Chem. Soc.* **2007**, 129 (51), 15734–15735. <https://doi.org/10.1021/ja074931n>.
- (7) Liebeskind, L. S.; Srogl, J. Thiol Ester-Boronic Acid Coupling. A Mechanistically Unprecedented and General Ketone Synthesis [18]. *Journal of the American Chemical Society*. American Chemical Society November 15, 2000, pp 11260–11261. <https://doi.org/10.1021/ja005613q>.
- (8) Adamczyk-Woźniak, A.; Sporzyński, A. The Influence of Ortho-Substituents on the Properties of Phenylboronic Acids. *Journal of Organometallic Chemistry*. Elsevier B.V. May 1, 2020. <https://doi.org/10.1016/j.jorganchem.2020.121202>.

- (9) Denmark, S. E.; Smith, R. C.; Chang, W. T. T. Probing the Electronic Demands of Transmetalation in the Palladium-Catalyzed Cross-Coupling of Arylsilanolates. *Tetrahedron* **2011**, 67 (24), 4391–4396. <https://doi.org/10.1016/j.tet.2011.03.066>.
- (10) Rammohan, A.; Reddy, J. S.; Sravya, G.; Rao, C. N.; Zyryanov, G. V. Chalcone Synthesis, Properties and Medicinal Applications: A Review. *Environmental Chemistry Letters*. Springer March 1, 2020, pp 433–458. <https://doi.org/10.1007/s10311-019-00959-w>.
- (11) Prakash, O.; Kumar, A.; Sadana, A.; Prakash, R.; Singh, S. P.; Claramunt, R. M.; Sanz, D.; Alkorta, I.; Elguero, J. Study of the Reaction of Chalcone Analogs of Dehydroacetic Acid and O-Aminothiophenol: Synthesis and Structure of 1,5-Benzothiazepines and 1,4-Benzothiazines. *Tetrahedron* **2005**, 61 (27), 6642–6651. <https://doi.org/10.1016/j.tet.2005.03.035>.
- (12) Rajendra Prasad, Y.; Lakshmana Rao, A.; Prasoon, L.; Murali, K.; Ravi Kumar, P. Synthesis and Antidepressant Activity of Some 1,3,5-Triphenyl-2-Pyrazolines and 3-(2''-Hydroxy Naphthalen-1''-Yl)-1,5-Diphenyl-2-Pyrazolines. *Bioorganic Med. Chem. Lett.* **2005**, 15 (22), 5030–5034. <https://doi.org/10.1016/j.bmcl.2005.08.040>.
- (13) Downs, L.; Wolfe, D.; Schreiner, P. Organic Base-Mediated Condensation of Pyridinecarboxaldehydes to Azachalcones. *Adv. Synth. Catal.* **2005**, 347 (2–3), 235–238. <https://doi.org/10.1002/adsc.200404318>.
- (14) Nasir Abbas Bukhari, S.; Jasamai, M.; Jantan, I.; Ahmad, W. Review of Methods and Various Catalysts Used for Chalcone Synthesis. *Mini. Rev. Org. Chem.* **2013**, 10 (1), 73–83. <https://doi.org/10.2174/1570193X11310010006>.
- (15) Zhuang, C.; Zhang, W.; Sheng, C.; Zhang, W.; Xing, C.; Miao, Z. Chalcone: A Privileged Structure in Medicinal Chemistry. *Chemical Reviews*. American Chemical Society June 28, 2017, pp 7762–7810. <https://doi.org/10.1021/acs.chemrev.7b00020>.
- (16) Nowakowska, Z. A Review of Anti-Infective and Anti-Inflammatory Chalcones. *European Journal of Medicinal Chemistry*. Eur J Med Chem February 2007, pp 125–137. <https://doi.org/10.1016/j.ejmech.2006.09.019>.
- (17) Wang, Q.; Ding, Z. H.; Liu, J. K.; Zheng, Y. T. Xanthohumol, a Novel Anti-HIV-1 Agent Purified from Hops Humulus Lupulus. *Antiviral Res.* **2004**, 64 (3), 189–194.

<https://doi.org/10.1016/j.antiviral.2004.08.005>.

- (18) Siddiqui, Z. N.; Praveen, S.; Musthafa, T. N. M.; Ahmad, A.; Khan, A. U. Thermal Solvent-Free Synthesis of Chromonyl Chalcones, Pyrazolines and Their in Vitro Antibacterial, Antifungal Activities. *J. Enzyme Inhib. Med. Chem.* **2012**, *27* (1), 84–91. <https://doi.org/10.3109/14756366.2011.577035>.
- (19) Washiyama, M.; Sasaki, Y.; Hosokawa, T.; Nagumo, S. Anti-Inflammatory Constituents of Sappan Lignum. *Biol. Pharm. Bull.* **2009**, *32* (5), 941–944. <https://doi.org/10.1248/bpb.32.941>.
- (20) Haddach, M.; McCarthy, J. R. A New Method for the Synthesis of Ketones: The Palladium-Catalyzed Cross-Coupling of Acid Chlorides with Arylboronic Acids. *Tetrahedron Lett.* **1999**, *40* (16), 3109–3112. [https://doi.org/10.1016/S0040-4039\(99\)00476-1](https://doi.org/10.1016/S0040-4039(99)00476-1).
- (21) Eddarir, S.; Cotellet, N.; Bakkour, Y.; Rolando, C. An Efficient Synthesis of Chalcones Based on the Suzuki Reaction. *Tetrahedron Lett.* **2003**, *44* (28), 5359–5363. [https://doi.org/10.1016/S0040-4039\(03\)01140-7](https://doi.org/10.1016/S0040-4039(03)01140-7).
- (22) Das, S.; Porashar, B.; Saikia, S.; Borah, R. Brönsted Acidic Ionic Liquids Catalysed Sequential Michael-Like Addition of Indole with Chalcones via Claisen-Schmidt Condensation. *Chemistry Select* **2020**, *5* (10), 3041–3047. <https://doi.org/10.1002/slct.201904851>.
- (23) Mitrev, Y. N.; Mehandzhyski, A. Y.; Batovska, D. I.; Liese, A.; Galunsky, B. Original Enzyme-Catalyzed Synthesis of Chalcones: Utilization of Hydrolase Promiscuity. *J. Serbian Chem. Soc.* **2016**, *81* (11), 1231–1237. <https://doi.org/10.2298/JSC160422069M>.
- (24) Erami, R.; Díaz-García, D.; Prashar, S.; Rodríguez-Diéguez, A.; Fajardo, M.; Amirnasr, M.; Gómez-Ruiz, S. Suzuki-Miyaura C-C Coupling Reactions Catalyzed by Supported Pd Nanoparticles for the Preparation of Fluorinated Biphenyl Derivatives. *Catalysts* **2017**, *7* (12), 76. <https://doi.org/10.3390/catal7030076>.

Chapter 4: Experimental

4.1 Chemical and Instrumental Information

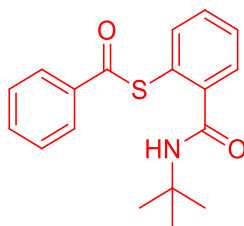
All experiments were conducted in oven-dried glassware containing a magnetic stirrer bar. ^1H NMR (400 MHz), ^{13}C NMR (100 MHz) and ^{19}F (376.2 MHz) spectra were recorded on a Bruker Avance III NMR (9.4 T) spectrometer in normal glass NMR tubes. All the NMR spectra were recorded using solutions in specified deuterated solvents and are reported in parts per million (ppm) downfield from tetramethyl silane (TMS) as an internal standard. Low resolution (Electron Impact) mass spectra were obtained on a Thermo Finnigan trace GC, coupled with a Polaris Q mass spectrometer. Infrared spectra were recorded using the ID, Fourier Transform Infrared instrument; samples were placed on a diamond and compressed with infrared pressure steel. Purifications of the products were performed by column chromatography and centrifugal preparative thin-layer chromatography (chromatotron) on Fluka silica gel 60 cat No. 70-230 mesh (0.063–0.2 mm) and Merk silica gel cat. No. 1.07749, respectively.

4.2 Synthesis of Thioesters

General procedure A

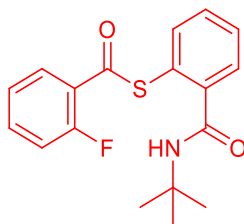
2,2-dithiodibenzoic acid (1 mmol) and excess thionyl chloride were added in a round bottom flask and refluxed for 4 hours resulting in 2,2'-disulfanediyl dibenzoyl chloride. The excess thionyl chloride was removed from reaction mixture using rotary evaporator. 2,2'-disulfanediyl dibenzoyl chloride was dissolved in 15 mL of DCM and triethylamine (2.5 mmol) and tert-butylamine (2.2 mmol) were added slowly into the solution and the reaction was carried for 1 hour to form 2,2'-dithio-bis(*N*-*t*butyl) benzamide. After completion, the reaction mixture was washed 3 times with 20 mL of distilled water to remove HCl by-product. 2,2'-dithio-bis(*N*-*t*butyl) benzamide was placed in a dry 100 mL round-bottom flask and dissolved in methanol. Sodium borohydride (NaBH_4) was added at 0°C and reaction immediately began to bubble and turned orange. The reaction cooled to room temperature for 30 mins and gas evolution stopped, the reaction mixture was concentrated and dry THF was added. Triethylamine (2.5 mol) and benzoyl chloride were added at 0°C and allowed to warm to room temperature overnight. The reaction was quenched with H_2O and extracted with Ethyl acetate (20 mL) three times. The combined organic layers were and dried with MgSO_4 , filtered and concentrated. Purification was achieved through column chromatography using hexane: ethyl acetate¹.

4.2.1 Synthesis of S-(2- (tert-butylcarbamoyl) phenyl) benzothioate (68)



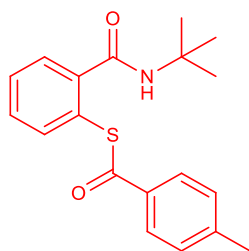
S-(2- (tert-butylcarbamoyl) phenyl) benzothioate (68) : From general procedure A , **68** was obtained as a light-yellow crystalline powder (49%) : ^1H NMR (CDCl_3 , 400MHz) : δ ppm 8.06 (d, J =7.32Hz, 2H) , 7.67 (t, J =7.44Hz, 1H) , 7.49-7.60 (m, 1H) , 7.55- 7.51 (m ,1H) , 7.49-7.45 (m ,4H) , 5.99 (br s , 1H) , 1.32 (s, 9H) . ^{13}C NMR (CDCl_3 , 100MHz): δ ppm 192.7, 167.80, 144.16, 136.92, 136.26, 134.11, 130.52, 130.00, 128.95, 128.44, 127.63, 123.14, 51.79, 28.54. IR (neat, cm^{-1}): 3262 (w), 3060 (w), 1675 (s) ,1541 (m). LRMS (ESI) Calcd for $\text{C}_{18}\text{H}_{19}\text{NO}_2\text{S}$ [M+Na]: 336.11. Found: 336.05.

4.2.2 Synthesis of S-(2-(tert-butylcarbamoyl) phenyl) 2-fluorobenzothioate (69)



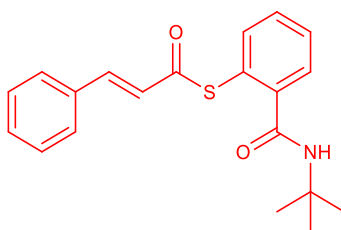
S-(2-(tert-butylcarbamoyl)phenyl) 2-fluorobenzothioate (69) : From general procedure A , **69** was obtained as white crystalline powder (54%) : ^1H NMR (CDCl_3 , 400MHz) : δ ppm 7.97 (td , J =1.68Hz , 1H) , 7.64-7.58 (m , 2H), 7.56-7.52 (m , 2H), 7.48 (td , J = 1.57 Hz , 1H) , 7.32 -7.21 (m , 3H) , 5.96 (br s , 1H), 1.38 (s, 9H) . ^{13}C NMR (CDCl_3 , 400MHz): δ ppm 188.85, 167.72, 161.79, 159.22, 143.97, 136.78, 135.14, 135.10, 130.62, 130.01, 128.38, 124.48, 123.45, 117.26, 117.10, 51.58, 28.57. ^{19}F NMR (376.2 MHz, CDCl_3): δ ppm -109.41 (s). IR (neat, cm^{-1}): 3350 (w), 3002 (w), 1681 (s), 1541 (m). LRMS (ESI) calculated for $\text{C}_{18}\text{H}_{18}\text{FNO}_2\text{S}$ [M +Na] 355.10 Found: 355.60

4.2.3 Synthesis of S-(2-(tert-butylcarbamoyl) phenyl) 4-methylbenzothioate (70)



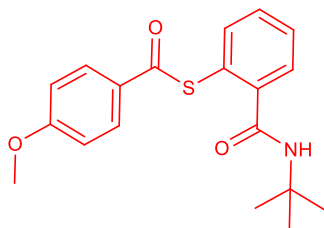
S-(2-(tert-butylcarbamoyl)phenyl) 4-methylbenzothioate (70) : From general procedure A ,**70** was obtained as white crystalline powder (35%) : ^1H NMR (CDCl_3 , 400MHz) : δ ppm 7.97- 7.95 (m, 2H) , 7.62-7.60 (m, 1H) , 7.55-7.50 (m, 2H) , 7.48-7.46 (m ,1H) , 7.32 (d , J = 7.96Hz , 2H) , 6.04 (br s , 1H) , 2.46 (s, 3H) , 1.31 (s , 9H) . ^{13}C NMR (CDCl_3 , 400MHz): δ ppm 191.85, 167.85, 145.20, 144.22, 136.96, 133.71, 130.46, 129.95, 129.62, 128.45, 127.72, 123.51, 51.74, 28.53, 21.77. IR (neat, cm^{-1}): 3364 (w), 2960 (w), 1690 (s), 1526 (m). LRMS (ESI) calculated for $\text{C}_{19}\text{H}_{21}\text{NO}_2\text{S}$ [$\text{M}+\text{Na}$] 350.13 Found :350.30

4.2.4 Synthesis of (E)-S-(2-(tert-butylcarbamoyl) phenyl) 3-phenylprop-2-enethioate (71)



(E)-S-(2-(tert-butylcarbamoyl)phenyl) 3-phenylprop-2-enethioate (71) : From general procedure A , **71** was obtained as white crystalline powder (45%) : ^1H NMR (CDCl_3 , 400MHz) : δ ppm 7.75 (s, 1H) , 7.71 (s, 1H) , 7.65-7.59 (m, 3H) , 7.53-7.51 (m ,2H) , 7.48-7.43 (m, 4H) , 6.89(s,1H) , 6.84 (s, 1H) , 6.02 (br s 1H) , 1.40 (s, 9H) . ^{13}C NMR (CDCl_3 , 400MHz): δ ppm 189.86, 167.7, 143.83, 142.46, 136.63, 133.80, 131.60, 130.45, 129.96, 129.6, 128.65, 128.40, 123.84, 123.59, 51.84, 28.61. IR (neat, cm^{-1}): 3402 (w), 3059 (w), 1652 (s), 1527 (w). LRMS (ESI) calculated for $\text{C}_{20}\text{H}_{21}\text{NO}_2\text{S}$ [$\text{M}+\text{Na}$] 362.13 Found: 362.40

4.2.5 Synthesis of S-(2-(tert-butylcarbamoyl) phenyl) 4-methoxybenzothioate (72)



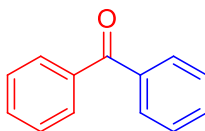
S-(2-(tert-butylcarbamoyl)phenyl) 4-methoxybenzothioate (72): From general procedure A, **72** was obtained as white crystalline powder (44%) : ^1H NMR (CDCl_3 , 400MHz) : δ ppm 8.06-8.02 (m, 2H), 7.62- 7.59 (m, 1H), 7.54-7.50 (m, 2H), 7.47 -7.43 (m, 1H), 7.02-6.98 (m, 2H), 6.07 (br s, 1H), 3.92 (s, 3H), 1.31 (s, 9H). ^{13}C NMR (CDCl_3 , 400MHz): δ ppm 190.73, 164.40, 144.37, 137.02, 130.43, 129.46, 129.61, 128.45, 123.56, 114.13, 55.60, 51.71, 28.52. IR (neat, cm^{-1}): 3378 (w), 2967 (w), 1598 (s), 1571(w). LRMS (ESI) calculated for $\text{C}_{20}\text{H}_{21}\text{NO}_2\text{S}$ [M+Na] 362.13 Found: 362.20

4.3 Synthesis of Ketone

4.3.1 General procedure B

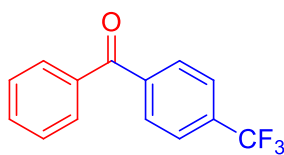
The corresponding thiol ester (1 mmol), CuMeSal (5% mmol) and boronic acid (2.5 mmol) and dry DMF (4 mL) were placed in a 10mL round bottom flask with a magnetic stirrer and was heated at 50°C . After 24 hours, the reaction mixture was quenched with saturated NH_4Cl solution and washed three times with Et_2O (20 mL) and once with 100mL water. The combined organic layers were dried with MgSO_4 , filtered and solvent removed under *vacuo*. The resulting residue was dissolved in DCM and purified using centrifugal preparative thin layer chromatography (chromatotron) using hexane: ethyl acetate (8:2) as an eluent¹.

4.3.2 Synthesis of Benzophenone (26)



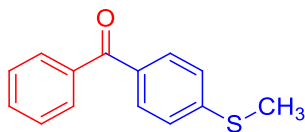
Benzophenone (26) Following general procedure B, S-(2-(tert-butylcarbamoyl) phenyl) benzothioate (1mmol, 50 mg) was coupled with phenylboronic acid (2.5mmol, 49 mg) to afford **26** as white crystalline powder (18 mg, 65%) : ^1H NMR (CDCl_3 , 400MHz) : δ ppm 7.83 (d, $J = 8.48\text{Hz}$, 2H), 7.61 (t, 8.94, $J = 8.94\text{Hz}$, 1H), 7.51 (d, $J = 7.56\text{Hz}$, 2H). ^{13}C NMR (CDCl_3 , 100MHz): δ ppm 196.73, 137.64, 132.39, 130.05 and 128.27. MS (EI), m/z (%) : 51 (30%), 77 (65%), 105 (100%), 182 (40%), 182 [M^+]. IR: (C=O) 1678 cm^{-1}

4.3.3 Synthesis of phenyl(4-(trifluoromethyl)phenyl) methanone (75)



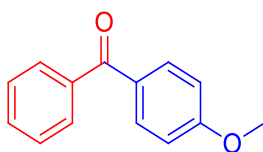
phenyl(4-(trifluoromethyl)phenyl)methanone (75) : Following general procedure B , S-(2-(tert-butylcarbamoyl) phenyl) benzothioate (1mmol, 70 mg) was coupled with 4-trifluoromethylphenylboronic acid (2.5mmol , 106 mg) to afford **75** as yellow crystalline powder (17 mg , 30%) : ^1H NMR (CDCl_3 , 400MHz) : δ ppm 7.92 (d, J = 8 Hz , 2H) , 7.85-7.82 (m, 2H) , 7.78 (d, J =8 Hz , 2H) , 7.67-7.63 (m , 1H) , 7.55 - 7.51 (m , 2H). ^{13}C NMR (CDCl_3 , 100MHz): 195.52, 140.76, 136.77, 133.07, 130.11, 128.53, 125.35. MS (EI), m/z (%) : 51 (13%, 77 (34%), 105 (100%), 145 (25%), 173 (23), 250 (40%), 250 [M^+] IR: (C=O) 1649 cm^{-1}

4.3.4 Synthesis of (4-(methylthio)phenyl) (phenyl)methanone (81)



(4-(methylthio)phenyl)(phenyl)methanone (81) : Following general procedure B , S-(2-(tert-butylcarbamoyl) phenyl) benzothioate (1 mmol , 50 mg) was coupled with 4-methylthiophenylboronic acid (2.5 mmol , 67 mg) to afford **81** as yellow powder (14 mg , 38%) : ^1H NMR (CDCl_3 , 400MHz) : δ ppm 7.80- 7.76 9 (m, 1H), 7.62-7.58 (m, 1H), 7.50 (t, J =8Hz , 1H) , 7.33-7.29 (m, 1H) , 2.56(s , 1H) . ^{13}C NMR (CDCl_3 , 100MHz): 195.82, 145.29, 137.89, 133.70, 132.23, 130.65, 129.82, 128.26, 124.89 and 14.87. MS (EI), m/z (%) : 51 (15%), 77 (30%), 151 (100%), 227 (91%), 228[M^+]. IR: (C=O) 1655 cm^{-1}

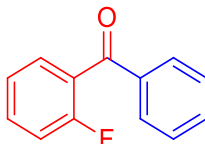
4.3.5 Synthesis of (4-methoxyphenyl) (phenyl)methanone (78)



(4-methoxyphenyl)(phenyl)methanone (78) : Following general procedure B, S-(2-(tert-butylcarbamoyl) phenyl) benzothioate (1 mmol, 70mg) was coupled with 4-

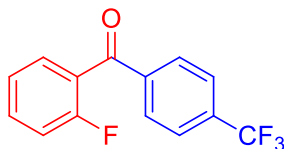
methoxyphenylboronic acid (2.5 mmol , 85 mg) to afford **78** as light pink crystalline powder (18 mg , 38%) : ^1H NMR (CDCl_3 , 400MHz) : δ ppm 7.85 (dt , $J = 4$, 1H) , 7.80-7.76 (m , 1H) , 7.58 (tt , $J = 1.6\text{Hz}$, 1H) , 7.51-7.47 (m , 1H) , 7.00 (dt , $J = 2.44\text{Hz}$, 1H) , 3.91 (s , 3H) ^{13}C NMR (CDCl_3 , 100MHz) :195.55 , 163.24 , 138.32 , 132.55 , 131.57 , 130.21 , 129.72 , 128.18 , 113.57 and 55.49. MS (EI), m/z (%) : 51 (11%) , 77 (30%) , 92 (16%) , 105 (11%) , 135 (100%) , 212 (50) , 212 [M^+] . IR: (C=O) 1641 cm^{-1}

4.3.6 Synthesis (2-fluorophenyl) (phenyl)methanone (86)



(2-fluorophenyl)(phenyl)methanone (86) : Following general procedure B ,S-(2-(tert-butylcarbamoyl) phenyl) 2-fluorobenzothioate (1mmol ,70 mg) was coupled with phenylboronic acid (2.5mmol , 65 mg) to afford **86** as yellow oil (11 mg , 26%) : ^1H NMR (CDCl_3 , 400MHz) : δ ppm 7.78 (d , $J = 8.28\text{ Hz}$, 1H) , 7.55-7.50 (m , 1H) , 7.49- 7.44 (m , 1H) , 7.43-7.38 (m , 1H) , 7.49- 7.44 (m , 1H), 7.43 -7.38 (m , 1H), 7.24 -7.17 (m , 1H) , 7.09 (t , $J = 9.64\text{ Hz}$, 1H) . ^{13}C NMR (CDCl_3 , 100MHz): 192.43, 160.34, 136.42, 132.78, 132.05, 131.97, 129.73, 129.45, 128.78, 127.44, 123.25, 115.36 and 11.15. ^{19}F (376.2 MHz) : δ ppm - 111.07 (s) . MS (EI), m/z (%) : 51 (21%) , 77 (61%) , 95 (32%) , 105 (100%) , 123 (78%) , 200 (50%) , 200 [M^+] . IR: (C=O) 1662 cm^{-1}

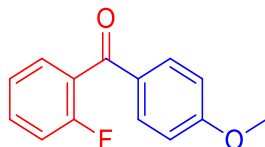
4.3.7 Synthesis (2-fluorophenyl) (4-(trifluoromethyl)phenyl) methanone (87)



(2-fluorophenyl)(4-(trifluoromethyl)phenyl)methanone (87) : Following general procedure B , S-(2-(tert-butylcarbamoyl) phenyl) 2-fluorobenzothioate (1mmol , 70 mg) was coupled with 4-trifluoromethylphenylboronic acid (2.5mmol , 100mg) to afford **87** as yellow crystalline powder (33 mg , 58%) : ^1H NMR (CDCl_3 , 400MHz) : δ ppm 7.97 (td , $J = 1.69\text{ Hz}$, 1H), 7.62-7.59 (m, 2H), 7.56 – 7.55 (m , 1H), 7.54 – 7.53 (m , 1H) , 7.50 (d , $J = 1.72\text{ Hz}$, 1H) , 7.48(d , 1.8Hz , 1H) , 7.36 -7.29 (m , 1H) , 7.28 -7.27 (m , 2H), 7.26 -7.25 (m , 1H) , 7.25 – 7.22 (m , 1H) , 7.16 – 7.14 (m , 1H) , 2.49 (s , 1H) . ^{13}C NMR (CDCl_3 , 100MHz) :192.40,

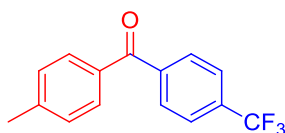
161.54, 159.02, 134.75, 133.93, 133.85, 130.95, 130.75, 129.33, 128.99, 128.61, 126.12, 125.5, 125.53, 125.49, 125.46, 124.59, 124.56, 116.59, 116.35 and 28.53. MS (EI), m/z (%): 95 (40%), 123 (100%) , 145 (20%) , 268 (58%) , 268 [M⁺] . IR: (C=O) 1669 cm⁻¹

4.3.8 Synthesis of (2-fluorophenyl) (4-methoxyphenyl) methanone (88)



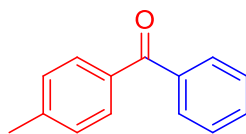
(2-fluorophenyl) (4-methoxyphenyl) methanone (88) : Following general procedure B, S-(2-(tert-butylcarbamoyl) phenyl) 2-fluorobenzothioate (1mmol , 70 mg) was coupled with 4-methoxyphenylboronic acid (2.5mmol , 80 mg) to afford **26** as orange oil (20 mg , 41%): ¹H NMR (CDCl₃, 400MHz). 7.86 (dd, *J* = 1.12 , 1H), 7.55-7.49 (m, 1H), 7.30 -7.26 (M , 1H) , 7.20-7.15 (m, 1H), 7.20 -7.15 (m, 1H), 6.98- 6.95 (m , 1H), 3.90 (s, 2H) . ¹³C NMR (CDCl₃, 100MHz): 191.96, 163.90, 158.52, 132.52, 132.47, 132.30, 130.44, 130.20, 124.24, 124.21, 116.26, 116.04, 113.76 and 55.52. MS (EI), m/z (%) : 77 (15%) , 92 (81%) , 107 (11%) , 135 (100%) , 228 [M⁺] . IR: (C=O) 1653 cm⁻¹

4.3.9 Synthesis of p-tolyl(4-(trifluoromethyl)phenyl) methanone (84)



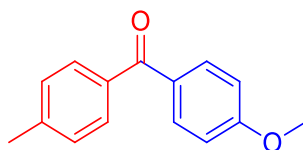
p-tolyl(4-(trifluoromethyl)phenyl)methanone (84): Following general procedure B , S-(2-(tert-butylcarbamoyl) phenyl) 4-methylbenzothioate (1mmol , 70 mg) was coupled with 4-trifluoromethylphenylboronic acid (2.5mmol , 102 mg) to afford **84** as white crystalline powder (11 mg , 20%) : ¹H NMR (CDCl₃ , 400MHz) : δppm 7.89 (d, *J* = 8.6 Hz , 2H), 7.78 -7.73 (m, 4H), 7.33 (d, *J* = 8.4 , 2H) , 2.48 (s , 3H) . ¹³C NMR (CDCl₃, 100MHz). 195.25, 144.08, 141.15, 134.10, 130.33, 129.99, 129.22, 125.33, 125.30, 125.26, 125.22 and 21.69. ¹⁹F (376.2 MHz) : δppm -63.00 (s) MS (EI), m/z (%) : 65 (11%) , 91 (24%) , 119 (100%) , 145 (19%) , 264 (33%) , 264 [M⁺] . IR: (C=O)

4.3.10 Synthesis of phenyl(p-tolyl) methanone (83)



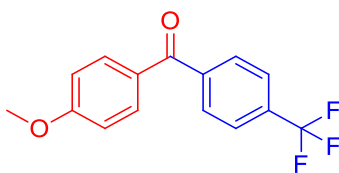
phenyl(p-tolyl)methanone(83): Following general procedure B , S-(2-(tert-butylcarbamoyl) phenyl) 4-methylbenzothioate (1mmol , 70 mg) was coupled with phenylboronic acid (2.5mmol , 65 mg) to afford **83** as orange oil (16 mg , 39%): ^1H NMR (CDCl_3 , 400MHz): δ ppm 7.97-7.94 (m , 1H), 7.82-7.80 (m , 1H), 7.76-7.74 (m , 1H), 7.62-7.57 (m , 1H), 7.55-7.73 (m , 1H) , 7.50-7.43 (m , 2H , 7.34 -7.29 (m , 3H), 2.47(s , 3H) . ^{13}C NMR (CDCl_3 , 100MHz). 194.95, 138.00, 136.96, 135.51, 132.14, 130.46, 130.30, 129.93, 129.77, 129.62, 129.46, 129.40, 129.19, 129.05, 128.97, 128.44, 128.21, 127.72, 51.74 and 28.53. MS (EI), m/z (%) :51 (10%) , 65 (18%) , 77 (21%) , 91 (30%) , 105 (32%) , 119 (100%) , 196 [M^+] (62%) . IR: (C=O) 1652 cm^{-1}

4.3.11 Synthesis of (4-methoxyphenyl) (p-tolyl) methanone (85)



(4-methoxyphenyl)(p-tolyl)methanone (85) : Following general procedure B , S-(2-(tert-butylcarbamoyl) phenyl) 4-methylbenzothioate (1mmol ,70 mg) was coupled with 4-methoxyphenylboronic acid (2.5mmol , 81 mg) to afford **85** as light-yellow powder (17 mg ,35%) : ^1H NMR (CDCl_3 , 400MHz) : δ ppm 7.76-7.73 (m , 2H), 7.60 (d , $J = 8.76\text{Hz}$, 2H) , 6.88 (d , $J = 8.84\text{Hz}$, 2H) , 3.81 (s , 3H) , 2.36 (s , 3H) . ^{13}C NMR (CDCl_3 , 100MHz) 195.35, 163.05, 142.59, 135.55, 132.42, 130.53, 129.99, 128.57, 113.50, 55.47 and 21.59. MS (EI), m/z (%) :39 (10%) , 96 (15%) , 151 (100 %) , 207 (12%) , 256 [M^+] . IR: (C=O) 1657 cm^{-1}

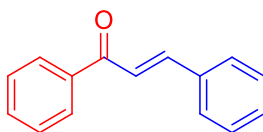
4.3.12 Synthesis of (4-methoxyphenyl) (4-(trifluoromethyl)phenyl) methanone (87)



(4-methoxyphenyl)(4-(trifluoromethyl)phenyl)methanone (87) : Following general procedure B, S-(2-(tert-butylcarbamoyl)phenyl) 4-methoxybenzothioate (1mmol, 70 mg) was coupled with 4-trifluoromethylphenylboronic acid (2.5mmol, 77 mg) to afford **87** as light-yellow powder (20 mg, 35%) : ^1H NMR (CDCl_3 , 400MHz) : δ ppm 7.85 (t, $J = 8.4$ Hz, 1H), 7.78 (d, $J = 8.2$ Hz, 1H), 7.14 – 6.98 (m, 1H) . ^{13}C NMR (CDCl_3 , 100MHz): 189.52, 159.00, 136.80, 127.88, 125.03, 120.53, 120.49, 109.08 and 50.81. ^{19}F (376.2 MHz) : δ ppm -62.97 (s). MS (EI), m/z (%) : 77 (15%), 107 (71%), 135 (100%), 280 [M^+] (35%) . IR: (C=O) 1648 cm^{-1}

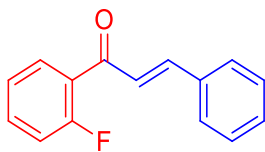
4.4 Synthesis of Chalcones

4.4.1 Synthesis of (E-) 1,3-Diphenyl-2-propen-1-one (91)



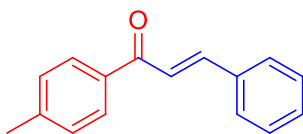
(E-)1,3-Diphenyl-2-propen-1-one: Following general procedure B, S-(2-(tert-butylcarbamoyl)phenyl) benzothioate (1mmol, 70 mg) was coupled with trans-2-phenylvinylboronic acid (2.5mmol, 82 mg) to afford **91** as yellow oil (19 mg, 45%) : ^1H NMR (CDCl_3 , 400MHz) : δ ppm 8.06-8.04 (m, 1H), 7.85 (d, $J = 15.72$ Hz, 1H), 7.64-7.58 (m, 1H), 7.56-7.52 (m, 1H), 7.45-7.44 (m, 2H) . ^{13}C NMR (CDCl_3 , 100MHz): 190.63, 144.89, 138.25, 134.93, 132.79, 130.56, 128.98, 128.64, 128.52, 128.46 and 122.17. MS (EI), m/z (%) : 51 (11%), 77 (100%), 103 (52%), 131 (40%), 179 (21%), 208 [M^+] (83%) .

4.4.2 Synthesis of (E)-1-(2-fluorophenyl)-3-phenylprop-2-en-1-one (101)



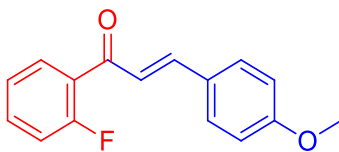
(E)-1-(2-fluorophenyl)-3-phenylprop-2-en-1-one (101) : Following general procedure B , S-(2-(tert-butylcarbamoyl) phenyl) 2-fluorobenzothioate (1mmol ,70 mg) was coupled with trans-2-phenylvinylboronic acid (2.5mmol , 78 mg) to afford **101** as yellow oil (42 mg ,89%) : ^1H NMR (CDCl_3 , 400MHz) . 7.84(td , J = 1.68Hz , 1H) , 7.75(d , J = 1.68Hz , 1H), 7.66 – 7.64 (m , 2H) , 7.58 – 7.53 (m , 1H) , 7.40 (d , J = 2.81Hz , 1H), 7.37-7.31 (m , 3H), 7.22-7.17 (m , 2H) . ^{13}C NMR (CDCl_3 , 100MHz): 189.12, 162.49, 159.98, 144.91, 134.74, 133.93, 133.84, 131.00, 130.97, 130.68, 128.96, 128.75, 128.61, 125.71, 125.64, 124.52 and 124.50. MS (EI), m/z (%) : 51 (59%), 77 (100%), 95 (11%), 105(41%), 121 (21%), 149 (38%), 173 (10%), 197 (30%), 226 [M^+] (96%) . IR: (C=O) 1661.96 cm^{-1} (C=C) 1596 cm^{-1}

4.4.3 Synthesis of (E)-3-phenyl-1-(p-tolyl) prop-2-en-1-one (103)



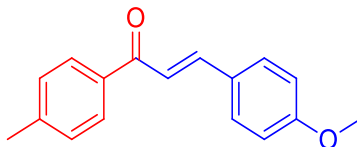
(E)-3-phenyl-1-(p-tolyl)prop-2-en-1-one (103) : Following general procedure B , S-(2-(tert-butylcarbamoyl) phenyl) 4-methylbenzothioate (1mmol ,70 mg) was coupled with trans-2-phenylvinylboronic acid (2.5mmol ,79 mg) to afford **103** as light yellow powder (22 mg , 46%) : ^1H NMR (CDCl_3 , 400MHz) : δ ppm 7.98 – 7.96 (m , 2H) , 7.83 (d , J =15.72 Hz , 1H), 7.68 – 7.65 (m , 2H), 7.56 (d , J = 15.72 Hz , 1H) , 7.45 – 7.43 (m , 3H), 7.33 (d , J = 7.98 , 3H) , 2.47 (s , 3H) . ^{13}C NMR (CDCl_3 , 100MHz). 190.07, 144.41, 135.69, 135.26, 135.26, 135.07, 130.42, 129.34, 128.95, 128.67, 128.55, 128.48, 128.41, 127.31, 126.15 and 21.22. MS (EI), m/z (%) : 51 (10%), 65 (18%), 77 (22%), 91 (40%), 103 (25%), 119 (50%) , 179 (18%) , 207 (25%) , 222 [M^+] (100%) . IR: (C=O) 1668 cm^{-1} , (C=C) 1592 cm^{-1}

4.4.4 Synthesis of (E)-1-(2-fluorophenyl)-3-(p-tolyl) prop-2-en-1-one (102)



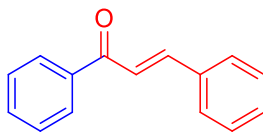
(E)-1-(2-fluorophenyl)-3-(p-tolyl)prop-2-en-1-one (102) : Following general procedure B , S-(2-(tert-butylcarbamoyl) phenyl) 2-fluorobenzothioate(1mmol ,70 mg) was coupled with trans-2-(4-methoxyphenyl)vinylboronic acid (2.5mmol ,80 mg) to afford **102** as yellow oil (22 mg , 41%) : ^1H NMR (CDCl_3 , 400MHz) : δ ppm 7.87 – 7.79 (m , 1H), 7.75 (dd , J = 4, 1H) ,7.62- 7.58 (m, 2H), 7.32 – 7.26 (m , 2H) , 7.20 – 7.16 (m , 1H) , 6.96- 6.93 (m , 2H) , 3.88 (s , 2H) . ^{13}C NMR (CDCl_3 , 100MHz). 189.18, 189.15, 161.85, 144.85, 133.64, 133.54, 130.93, 130.90, 130.41, 127.67, 124.46, 124.42, 123.52, 123.46, 116.59, 116.36, 114.45 and 55.42. ^{19}F (376.2 MHz) : δ ppm -111.14 (s) MS (EI), m/z (%) : 95 (20%) , 108 (30%) , 123 (28%) , 161 (26%) , 213 (15%) , 241(18%) , 256 [M^+] (100%) . IR: (C=O) 1678 cm^{-1} , (C=C) 1582 cm^{-1}

4.4.5 Synthesis of (E)-3-(4-methoxyphenyl)-1-(p-tolyl) prop-2-en-1-one (104)



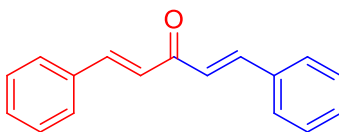
(E)-3-(4-methoxyphenyl)-1-(p-tolyl)prop-2-en-1-one (104) : Following general procedure B , S-(2-(tert-butylcarbamoyl) phenyl) 4-methylbenzothioate(1mmol ,70 mg) was coupled with trans-2-(4-methoxyphenyl)vinylboronic acid (2.5mmol ,95 mg) to afford **104** as light yellow powder (14 mg , 26%) : ^1H NMR (CDCl_3 , 400MHz) : δ ppm 7.87 -7.85 (m, 2H), 7.80 (d , J =15.6 Hz ,1H), 7.73 (s , 1H) , 7.69 (s , 1H) , 7.69 (s , 1H), 7.54 -7.52 (m , 2H), 7.44 (dd, 15,6 Hz , 1H), 7.33 (s , 1H) , 7.23 (d , J =8.12Hz), 6.87 (d , J =8.82Hz , 2H), 3.79 (s , 2H) , 2.37 (s , 2H). ^{13}C NMR (CDCl_3 , 100MHz) 161.61, 144.25, 143.35, 130.16, 129.62, 129.27, 128.57, 119.88, 114.42, 55.42 and 21.65. MS (EI), m/z (%) : 39 (10%), 96 (15%), 151 (100%) , 207 (12%), 256 [M^+]. IR: (C=O) 1672 cm^{-1} , (C=C) 1574 cm^{-1}

4.4.6 Synthesis of (E-) 1,3-Diphenyl-2-propen-1-one (91)



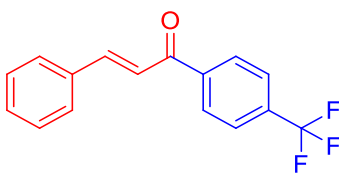
(E-) 1,3-Diphenyl-2-propen-1-one (91) Following general procedure B , (E)-S-(2-(tert-butylcarbamoyl) phenyl) 3-phenylprop-2-enethioate (1mmol, 70 mg) was coupled with phenylboronic acid (2.5mmol ,63 mg) to afford **91** as yellow crystalline powder (23 mg , 53%): ^1H NMR (CDCl_3 , 400MHz) : δ ppm 8.06-8.04 (m, 1H), 7.84 (d, $J=15.72\text{Hz}$, 1H), 7.68 (dd, $J=2.85\text{Hz}$, 1H), 7.62 (tt, $J=1.75\text{Hz}$, 1H), 7.58 (s, 1H), 7.55 (s, 1H), 7.54 (d, $J=2.78\text{Hz}$, 1H), 7.46-7.44 (m, 2H). ^{13}C NMR (CDCl_3 , 100MHz): 188.95, 143.33, 134.84, 130.50, 128.98, 128.40 and 125.46. MS (EI), m/z (%) : 51 (11%), 77 (100%), 103 (52%), 131 (40%), 179 (21%), 208 [M^+] (83%). IR: (C=O) 1685 cm^{-1} , (C=C) 1628 cm^{-1}

4.4.7 Synthesis of (1E,4E)-1,5-diphenylpenta-1,4-dien-3-one (96)



(1E,4E)-1,5-diphenylpenta-1,4-dien-3-one (96) : Following general procedure B , (E)-S-(2-(tert-butylcarbamoyl) phenyl) 3-phenylprop-2-enethioate (1mmol ,70 mg) was coupled with trans-2-phenylvinylboronic acid (2.5mmol ,76 mg) to afford **96** as yellow crystalline powder (23 mg , 48%) : ^1H NMR (CDCl_3 , 400MHz) : δ ppm 7.77 (d, $J=15.96\text{ Hz}$ 1H), 7.66-7.64 (m, 2H), 7.45-7.44 (m, 3H), 7.12 (d, $J=15.92\text{ Hz}$, 1H). ^{13}C NMR (CDCl_3 , 100MHz): 188.95, 143.33, 134.84, 130.50, 128.98, 128.40 and 125.46. MS (EI), m/z (%) : 51 (19%), 77 (45%), 91 (25%), 103 (60%), 131 (35%), 205 (15%), 234 [M^+] (100%). IR: (C=O) 1676 cm^{-1} (C=C) 1633 cm^{-1}

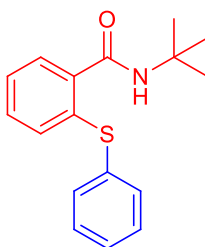
4.4.8 Synthesis of (E)-3-phenyl-1-(4-(trifluoromethyl) phenyl) prop-2-en-1-one (92)



(E)-3-phenyl-1-(4-(trifluoromethyl)phenyl)prop-2-en-1-one (92) : Following general procedure B, (E)-S-(2-(tert-butylcarbamoyl) phenyl) 3-phenylprop-2-enethioate (1mmol, 70 mg) was coupled with phenylboronic acid (2.5mmol, 98 mg) to afford **92** as white crystalline powder (18 mg, 32%) : ^1H NMR (CDCl_3 , 400MHz) : δ ppm 8.08 (s, 1H), 8.06 (s, 1H), 7.85 (s, 1H), 7.81 (s, 1H), 7.68-7.67 (m, 1H), 7.66 (d, $J = 15.72$ Hz, 1H), 7.46 (s, 1H), 7.45 (d, $J = 1.96$ Hz, 1H), 7.43 (d, $J = 1.96$ Hz, 1H). ^{13}C NMR (CDCl_3 , 100MHz): 206.88, 145.64, 143.97, 137.60, 135.25, 130.82, 130.32, 128.65, 128.54, 128.48, 128.43, 128.36, 126.21 and 126.14. MS (EI), m/z (%) : 51 (8%), 65 (8%), 77 (12%), 91 (43%), 115 (100%), 130 (22%), 178 (35%), 193 (95%), 208 (95%), 276 [M^+]. IR: (C=O) 1659, (C=C) 1589 cm^{-1}

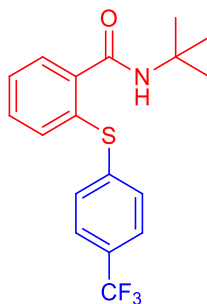
4.5 Synthesis of Thioether

4.5.1 Synthesis of N-(tert-butyl)-2-(phenylthio)benzamide (73)



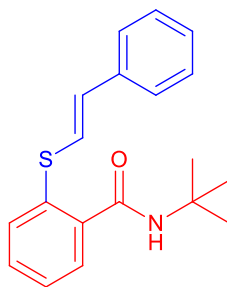
N-(tert-butyl)-2-(phenylthio)benzamide (73) : Following general procedure B, S-(2-(tert-butylcarbamoyl) phenyl) benzothioate (1mmol) was coupled with phenylboronic acid (2.5mmol) to afford **73** as white crystalline powder (43%) : ^1H NMR (CDCl_3 , 400MHz) : δ ppm 7.69-7.66 (m, 1H), 7.34-7.31 (m, 6H), 7.30-7.28 (m, 1H), 7.28-7.25 (m, 1H), 6.24 (br, 1H), 1.38 (s, 9H). ^{13}C NMR (CDCl_3 , 100MHz): 166.94, 138.68, 135.39, 132.89, 132.39, 130.47, 129.46, 129.19, 127.60, 127.22, 51.92 and 28.60. LRMS (ESI) calculated for $\text{C}_{17}\text{H}_{19}\text{NOS}$ [$\text{M}+\text{Na}$] 308.12 Found: 308. IR: (neat, cm^{-1}) 3296 (w), 2975 (s), 1631 (s), 1538 (s).

4.5.2 Synthesis of N-(tert-butyl)-2-((4-(trifluoromethyl)phenyl)thio) benzamide (76)



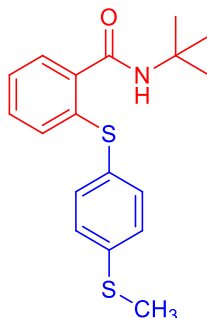
N-(tert-butyl)-2-((4-(trifluoromethyl)phenyl)thio)benzamide (76) : Following general procedure B , S-(2- (tert-butylcarbamoyl) phenyl) benzothioate (1 mmol) was coupled with 4-trifluoromethylphenylboronic acid (2.5 mmol) to afford **76** as light-yellow crystalline powder (22%) : ^1H NMR (CDCl_3 , 400MHz) : δ ppm 7.71 – 7.69 (m , 1H), 7.54 (d , J = 8.32Hz , 2H), 7.44-7.41 (m , 3H), 7.30 (t , J = 6.7Hz , 3H), 6.06 (br , 1H) , 1.34 (s , 9H) . ^{13}C NMR (CDCl_3 , 100MHz) :160.72, 141.82, 140.41, 134.74, 130.74, 129.64, 129.33, 128.98, 128.63, 126.11, 126.63, 126.11, 126.08, 51.99 and 28.54. LRMS (ESI) calculated for $\text{C}_{18}\text{H}_{18}\text{F}_3\text{NOS}$ $[\text{M}+\text{Na}]$ 376.11 Found: 376 . IR (neat , cm^{-1}) 3311 (w) , 2974 (s) , 1643 (s) ,1403 (s) .

4.5.3 Synthesis of (E)-N-(tert-butyl)-2-(styrylthio)benzamide (97)



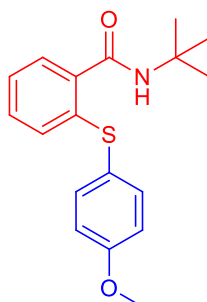
(E)-N-(tert-butyl)-2-(styrylthio)benzamide (97) Following general procedure B , S-(2- (tert-butylcarbamoyl) phenyl) benzothioate (1 mmol) was coupled with trans-2-phenylvinylboronic acid (2.5mmol) to afford **97** as light yellow crystalline powder (37%) : ^1H NMR (CDCl_3 , 400MHz) : δ ppm 7.59(d , J = 7.6Hz , 1H), 7.47 (s, 1H), 7.45 (s, 1H) , 7.41 – 7.37 (m , 4H) , 7.34 – 7.30 (m , 2H) , 7.29(s, 1H) , 6.83 (d , J = 4.95Hz , 2H) , 6.09 (br s , 1H) , 1.49 (s, 9H) . ^{13}C NMR (CDCl_3 , 100MHz): 167.28, 137.27, 136.30, 133.51, 133.45, 130.73, 130.47, 128.73, 128.53, 122.88, 126.93, 126.1, 122.74, 52.15 and 28.83. LRMS (ESI) calculated for $\text{C}_{19}\text{H}_{21}\text{NOS}$ $[\text{M} + \text{Na}]$ 334.13 Found: 334.13 . IR (neat , cm^{-1}) 3300 (w) , 2969 (s) , 1634 (s) , 1446 (s) .

4.5.3 Synthesis of N-(tert-butyl)-2-((4-(methylthio)phenyl)thio) benzamide (82)



N-(tert-butyl)-2-((4-(methylthio)phenyl)thio)benzamide (82) Following general procedure B, S-(2- (tert-butylcarbamoyl) phenyl) benzothioate (1 mmol) was coupled with 4-methylthiophenylboronic acid (2.5 mmol) to afford **82** as yellow oil (49%) : ^1H NMR (CDCl_3 , 400MHz) : δ ppm 7.62 – 7.60 (m, 1H), 7.56 -7.53 (m, 1H), 7.28 (br s, 1H), 7.24 (brs, 1H), 7.23 -7.22 (m, 1H), 7.16 -7.15 (m, 1H), 6.16 (br s, 1H), 2.49 (s, 1H), 1.43 (s, 8H). ^{13}C NMR (CDCl_3 , 100MHz) : 167.17, 155.01, 138.73, 137.70, 136.92, 133.91, 132.24, 131.45, 130.65, 130.58, 130.54, 130.44, 128.96, 128.80, 128.43, 127.62, 127.39, 126.95, 116.18, 52.04, 28.70 and 15.71. LRMS (ESI) calculated for $\text{C}_{18}\text{H}_{21}\text{NOS}_2$ 354.11 Found: 354. IR: (neat cm^{-1} 3300 (w), 2969 (s), 1634 (s), 1446 (s).

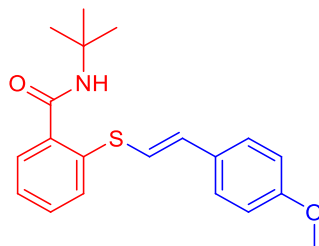
4.5.4 Synthesis of N-(tert-butyl)-2-((4-methoxyphenyl)thio) benzamide (79)



Synthesis of N-(tert-butyl)-2-((4-methoxyphenyl)thio)benzamide (79): Following general procedure B, S-(2- (tert-butylcarbamoyl) phenyl) benzothioate (1mmol) was coupled with 4-methoxyphenylboronic acid (2.5mmol) to afford **79** as pink crystalline powder (53%) : ^1H NMR (CDCl_3 , 400MHz) : δ ppm 7.56 (dd, $J = 1.56\text{Hz}$, 1H), 7.42 – 7.41 (m, 1H), 7.39 (s, 1H), 7.23 (d, $J = 1.56\text{Hz}$, 1H), 7.21 (d, $J = 1.72\text{Hz}$, 1H), 7.19 (br s, 1H), 6.98 (d, $J = 1.36\text{Hz}$, 1H), 6.96 (d, $J = 1.48\text{Hz}$, 1H), 6.95 (s, 1H), 6.92 (s, 1H), 6.12 (br s, 1H), 3.85 (s,

3H), 1.48 (s, 9H) . ^{13}C NMR (CDCl_3 , 100MHz): 167.25, 135.26, 130.24, 129.38, 128.46, 125.81, 115.24, 55.38 and 28.81. LRMS (ESI) calculated for $\text{C}_{18}\text{H}_{21}\text{NOS}$ 338.13 Found: 338 . IR (neat , cm^{-1}) 3303 (w) , 2967 (s) , 1633 (s) , 1496 (s).

4.5.5 Synthesis of (E)-N-(tert-butyl)-2-((4-methoxystyryl) thio) benzamide (100)



(E)-N-(tert-butyl)-2-((4-methoxystyryl)thio)benzamide (100) : Following general procedure B , **S**-(2- (tert-butylcarbamoyl) phenyl) benzothioate (1 mmol) was coupled with trans-2-(4-methoxyphenyl)vinylboronic acid (2.5 mmol) to afford **100** as white crystalline powder (54%) : ^1H NMR (CDCl_3 , 400MHz) : δ ppm 7.97 (s, 1H) , 7.95 (s, 1H) , 7.63 -7.60 (m , 2H) , 7.54 (t , $J = 1.84$ Hz , 1H) , 7.53 -7.52 (M, 1H), 7.48 (d , $J = 1.6$ Hz , 1H) , 7.46 (s , 1H), 7.33 (s, 2H) , 7.31 (s, 2H), 6.95 (s, 1H) , 6.89 (s, 1H) , 6.57 (s , 1H) , 6.04 (br s , 1H) , 3.83 (s, 1H) , 1.31 (s, 9H) . ^{13}C NMR (CDCl_3 , 100MHz): 167.84, 144.28, 136.96, 134.24, 133.71, 130.46, 129.95, 129.62, 128.44, 127.72, 123.51, 119.54, 114.42, 114.17, 51.74, 28.53 and 21. 77. LRMS (ESI) calculated for $\text{C}_{20}\text{H}_{23}\text{NO}_2\text{S}$ 341 .14 Found: 341. IR:(neat, cm^{-1}) 3304 (w) , 2966 (s) , 1634 (s) ,1458 (s) .

4.6 References

- (1) Villalobos, J. M.; Srogl, J.; Liebeskind, L. S. A New Paradigm for Carbon-Carbon Bond Formation: Aerobic, Copper-Templated Cross-Coupling. *J. Am. Chem. Soc.* **2007**, *129* (51), 15734–15735. <https://doi.org/10.1021/ja074931n>.

Appendix

